As confidentially submitted to the Securities and Exchange Commission on August 15, 2018

Registration No. 333-

### SECURITIES AND EXCHANGE COMMISSION

WASHINGTON, D.C. 20549

#### FORM F-1

REGISTRATION STATEMENT UNDER THE SECURITIES ACT OF 1933

#### Viomi Technology Co., Ltd

(Exact name of Registrant as specified in its charter)

**Not Applicable** (Translation of Registrant's name into English)

Cayman Islands (State or other jurisdiction of incorporation or organization)

Not Applicable (I.R.S. Employer Identification Number)

Wansheng Square, Rm 1302 Tower C, Xingang East Road, Haizhu District Guangzhou, Guangdong, 510220 People's Republic of China +86 20 8930 9496 +86 20 8930 9490 (Address, including zip code, and telephone number, including area code, of Registrant's principal executive offices)

3630 (Primary Standard Industrial Classification Code Number)

(Name, address, including zip code, and telephone number, including area code, of agent for service)

#### Copies to:

Z. Julie Gao, Esq. Skadden, Arps, Slate, Meagher & Flom LLP Flom LLP c/o 42/F, Edinburgh Tower, The Landmark 15 Queen's Road Central Hong Kong +852 3740-4700

Haiping Li, Esq. Skadden, Arps, Slate, Meagher & Flom LLP JingAn Kerry Centre, Tower II 46th Floor 1539 Nanjing West Road Shanghai, the People's Republic of China +86 21 6193-8200

Shuang Zhao, Esq. Cleary, Gottlieb, Steen & Hamilton LLP c/o 37th Floor, Co 37th Floor, Hysan Place 500 Hennessy Road Causeway Bay, Hong Kong +852 2521-4122

Approximate date of commencement of proposed sale to the public: soon as practicable after the effective date of this registration statement. as so

If any of the securities being registered on this Form are to be offered on a delayed or continuous basis pursuant to Rule 415 under the Securities Act of 1933, check the following box.

If this Form is filed to register additional securities for an offering pursuant to Rule 462(b) under the Securities Act, please check the following box and list the Securities Act registration statement number of the earlier effective registration statement for the same offering.

If this Form is a post-effective amendment filed pursuant to Rule 462(c) under the Securities Act, check the following box and list the Securities Act registration statement number of the earlier effective registration statement for the same offering.

If this Form is a post-effective amendment filed pursuant to Rule 462(d) under the Securities Act, check the following box and list the Securities Act registration statement number of the earlier effective registration statement for the same offering.

Indicate by check mark whether the registrant is an emerging growth company as defined in Rule 405 of the Securities Act of 1933.

Emerging growth company

). Each American depositary share

If an emerging growth company that prepares its financial statements in accordance with U.S. GAAP, indicate by check mark if the registrant has elected not to use the extended transition period for complying with any new or revised financial accounting standards<sup>†</sup> provided pursuant to Section 7(a)(2)(B) of the Securities Act.

#### CALCULATION OF REGISTRATION FEE

Title of each class of securities	Proposed maximum aggregate	Amount of
to be registered	offering price <sup>(2)(3)</sup>	registration fee
Ordinary shares, par value US\$0.0001 per share <sup>(1)</sup>	US\$	US\$

American depositary shares issuable upon deposit of ordinary shares registered hereby will be registered under a separate registration statement on Form F-6 (Registration No. 333-(1) represents ordinary shares.

Includes ordinary shares that are issuable upon the exercise of the underwriters' over-allotment option. Also includes ordinary shares initially offered and sold outside the United States that may be resold from time to time in the United States either (2) as part of their distribution or within 40 days after the later of the effective date of this registration statement and the date the shares are first bona fide offered to the public. These ordinary shares are not being registered for the purpose of sales outside the United States.

Estimated solely for the purpose of determining the amount of registration fee in accordance with Rule 457(o) under the Securities Act of 1933. (3)

The Registrant hereby amends this Registration Statement on such date or dates as may be necessary to delay its effective date until the Registrant shall file a further amendment which specifically states that this Registration Statement shall thereafter become effective in accordance with Section 8(a) of the Securities Act of 1933 or until the Registration Statement shall become effective on such date as the Securities and Exchange Commission, acting pursuant to said Section 8(a), may determine.

```
+ The term "new or revised financial accounting standard" refers to any update issued by the Financial Accounting Standards Board to its Accounting Standards Codification after April 5, 2012.
```

The information in this preliminary prospectus is not complete and may be changed. We [and the selling shareholders] may not sell these securities until the registration statement filed with the Securities and Exchange Commission is effective. This preliminary prospectus is not an offer to sell these securities and we are not soliciting offers to buy these securities in any state where the offer or sale is not permitted.

PROSPECTUS (Subject to Completion) Issued , 2018.

### American Depositary Shares



# Viomi Technology Co., Ltd

Representing


Ordinary Shares

 Viomi Technology Co., Ltd is offering
 American depositary shares, or ADSs, [and the selling shareholders identified in this prospectus are offering
 ADSs]. [We will not receive any proceeds from the sale of ADSs by the selling shareholders.] This is our initial public offering and no public market currently exists for our ADSs or ordinary shares. Each ADS of our ordinary shares, par value US\$0.0001 per share. It is currently estimated that the initial public offering price per ADS will be between US\$ and US\$ .

We intend to apply for the listing of our ADSs on [the New York Stock Exchange/Nasdaq] under the symbol "VIOT."

We are an "emerging growth company" under applicable U.S. federal securities laws and are eligible for reduced public company reporting requirements.

Investing in our ADSs involves risks. See "Risk Factors" beginning on page 16.



Neither the United States Securities and Exchange Commission nor any other regulatory body has approved or disapproved of these securities, or determined if this prospectus is truthful or complete. Any representation to the contrary is a criminal offense.

The underwriters expect to deliver the ADSs to purchasers on

, 2018.

MORGAN STANLEY

, 2018.

CICC













### TABLE OF CONTENTS

Prospectus Summary
Risk Factors
Special Note Regarding Forward-Looking Statements
Use of Proceeds
Dividend Policy
Capitalization
Dilution
Exchange Rate Information
Enforceability of Civil Liabilities
Corporate History and Structure
Selected Consolidated Financial and Operating Data
Management's Discussion and Analysis of Financial Condition and Results of Operations
Industry
Business
Regulations
<u>Management</u>
Principal [and Selling] Shareholders
Related Party Transactions
Description of Share Capital
Description of American Depositary Shares
Shares Eligible for Future Sale
Taxation
Underwriting
Expenses Related to this Offering
Legal Matters
Experts
Where You Can Find Additional Information
Index to the Consolidated Financial Statements

 $\begin{array}{c} 1 \\ 16 \\ 56 \\ 57 \\ 58 \\ 69 \\ 61 \\ 63 \\ 64 \\ 66 \\ 72 \\ 76 \\ 104 \\ 108 \\ 137 \\ 150 \\ 156 \\ 158 \\ 161 \\ 171 \\ 182 \\ 184 \\ 191 \\ 202 \\ 203 \\ 205 \\ F-1 \end{array}$ 

You should rely only on the information contained in this prospectus or in any related free writing prospectus. We have not authorized anyone to provide you with information different from that contained in this prospectus or in any related free writing prospectus. We are offering to sell, and seeking offers to buy the ADSs, only in jurisdictions where offers and sales are permitted. The information contained in this prospectus is accurate only as of the date of this prospectus, regardless of the time of delivery of this prospectus or any sale of the ADSs.

We have not taken any action to permit a public offering of the ADSs outside the United States or to permit the possession or distribution of this prospectus outside the United States. Persons outside the United States who come into possession of this prospectus must inform themselves about and observe any restrictions relating to the offering of the ADSs and the distribution of the prospectus outside the United States.

Until , 2018 (the 25th day after the date of this prospectus), all dealers that buy, sell or trade ADSs, whether or not participating in this offering, may be required to deliver a prospectus. This is in addition to the obligation of dealers to deliver a prospectus when acting as underwriters and with respect to their unsold allotments or subscriptions.

i

#### PROSPECTUS SUMMARY

The following summary is qualified in its entirety by, and should be read in conjunction with, the more detailed information and financial statements appearing elsewhere in this prospectus. In addition to this summary, we urge you to read the entire prospectus carefully, especially the risks of investing in our ADSs discussed under "Risk Factors," before deciding whether to invest in our ADSs. This prospectus contains information from an industry report commissioned by us and prepared by iResearch, an independent research firm, to provide information regarding our industry and our market position in China. We refer to this report as the "iResearch Report."

#### **Our Mission**

IoT @ Home: Redefining the future home.

#### Overview

We have developed a unique Home Operating System, or Home OS platform, consisting of an ecosystem of innovative IoT-enabled smart home products, or IoT products, together with a suite of complementary consumable products and value-added businesses. This platform enables consumers to intelligently interact with a broad portfolio of IoT products in an intuitive and human-like manner to make daily life more convenient, efficient and enjoyable, while allowing us to capture various scenario-driven consumption events in the home environment.

Powered by advanced artificial intelligence, or AI, proprietary software and data analytics systems, our Home OS platform generates extensive and deep consumer behavior data and insights, enabling us to continue to enhance our products and offer additional bespoke value-added businesses over time. As of June 30, 2018, our Home OS platform had over 1.2 million household users.

Xiaomi is our strategic partner, shareholder and customer. Our strategic partnership with Xiaomi gives us access to Xiaomi's ecosystem users, market and data resources and related support. Meanwhile, our strong research and development capabilities and innovative products and services also enrich Xiaomi's suite of offerings, resulting in a mutually beneficial relationship between Xiaomi and us.

#### Market Opportunity and Key Industry Trends

Our addressable market consists of China's broader home appliances industry, which is large and relatively mature, though still growing at a steady pace. According to the iResearch Report, China's home appliances market reached approximately RMB800.5 billion (US\$121.0 billion) in terms of retail sales in 2017, having grown at a CAGR of 6.2% from 2013 to 2017, and is estimated to grow at a CAGR of 7.8% from 2017 to 2022 to reach RMB1,167.9 billion (US\$176.5 billion) by 2022. Enabled by the proliferation of mobile technology and advancements in AI, IoT-enabled smart home products are rapidly gaining popularity in China. According to the iResearch Report, the market for IoT-enabled smart home products in China, a subset of the broader home appliances market, reached RMB345.6 billion (US\$52.2 billion) in terms of retail sales in 2017, having grown at a CAGR of 26.5% from 2013 to 2017. Despite this recent rapid growth, significant room for growth is expected in this market. According to the iResearch Report, this market is estimated to continue its robust growth at a CAGR of 20.1% from 2017 to 2022 to reach RMB865.2 billion by 2022 in terms of retail sales, with the household penetration rate for IoT-enabled smart home products, excluding other smart products, in China increasing from 35.8% in 2017 to 59.0% by 2022.

There are powerful industry and consumer trends driving the increased adoption of IoT-enabled smart home products in China, including:

increasing receptiveness towards and adoption of smart home AI and IoT technology;

- product innovation and technological developments;
- aspiration-driven consumption upgrade; and
- busier lifestyles and demand for convenience.

#### **Our Business Model and Value Propositions**

We operate a highly scalable business model based on the three key pillars: (i) our IoT products; (ii) complementary consumable products and value-added businesses ecosystem; and (iii) a factory-to-consumer, or F2C, new retail sales strategy. Our solutions offer consumers the following value propositions:

- intuitive easy-to-use experience;
- multi-interfaced, connected platform;
- intelligent and dynamic system;
- essential daily use;
- scenario-driven consumption events; and
- accessible and affordable.

We have experienced significant growth since our inception, largely driven by increasing brand recognition, new product launches, strong product sales, and increasing receptiveness towards and adoption of smart home AI and IoT technology in China. Our number of household users increased by 251.2% from approximately 348 thousand as of December 31, 2016 to over 1.2 million as of June 30, 2018, with the number of IoT products shipped increasing by 212.3% from approximately 382 thousand units in 2016 to approximately 1.2 million units in 2017. Our net revenues increased by 179.4% from RMB312.6 million in 2016 to RMB873.2 million (US\$132.0 million) 10217. Our net revenues increased by 284.4% from RMB270.6 million for the same period of 2018. For the years ended December 31, 2016 and 2017 and the six months ended June 30, 2017, to RMB70.40.2 million, RMB739.5 million (US\$111.8 million) and RMB651.5 million) (US\$98.5 million), primarily consisting of sales of Xiaomi-branded IoT-enabled smart water purification systems as well as other complementary products such as water purifier filters, kettles and water quality meters, representing 95.9%, 84.7% and 62.6% of our total net revenues during such periods, respectively. In recent years, we have made significant efforts to ramp-up sales of Viomi-branded products, especially IoT products, through new product development and the introduction of new product categories. For the years ended December 31, 2016 and 2017 and the six months ended June 30, 2018, revenues generated from sales of Viomi-branded products and others were RMB32.1 million, RMB218.3 million (US\$33.0 million) and RMB475.7 million (US\$71.9 million), representing 10.3%, 25.0% and 45.7% of our total net revenues during such periods, respectively. Our net income increased by 473.5% from RMB16.3 million in 2016 to RMB93.2 million (US\$11.4 million) in 2017. Our net income increased by 271.5% from RMB18.9 million for the six months ended June 30, 2017 to RMB70.3 million (US\$10.6 million) for the same period of 2018

#### **Our Strengths**

We believe the following competitive strengths contribute to our success and differ us from our competitors:

- multi-interfaced, connected and synergistic Home OS platform;
- aspirational brand with a rapidly growing user base;
- unique and highly scalable business model;



- powerful data analytics capabilities;
- proven research and development capabilities with commitment to innovation; and
- visionary and professional management team.

### **Our Strategies**

We intend to achieve our mission and strengthen our market position through successful execution of the key elements of our growth strategies, which include:

- continue to introduce new and innovative products;
- enhance our technology, software and data insights;
- strengthen our brand recognition and expand our user base;
- enrich our value-added businesses ecosystem;
- expand and enhance our sales channels; and
- invest along our product value chain.

#### **Our Challenges**

Our business and the successful execution of our strategies are subject to various challenges, risks and uncertainties, including those related to our ability to:

- compete effectively;
- effectively manage our growth and the increased complexity of our business;
- continue to maintain our cooperation with, and sales to, Xiaomi;
- enhance brand recognition;
- develop and commercialize new products, services and technologies;
- grow and retain our users;
- adapt to technological changes and implement technological enhancements to our products and services;
- efficiently manage our contract manufacturers and suppliers;
- effectively manage our inventory; and
- protect our intellectual property and proprietary rights.

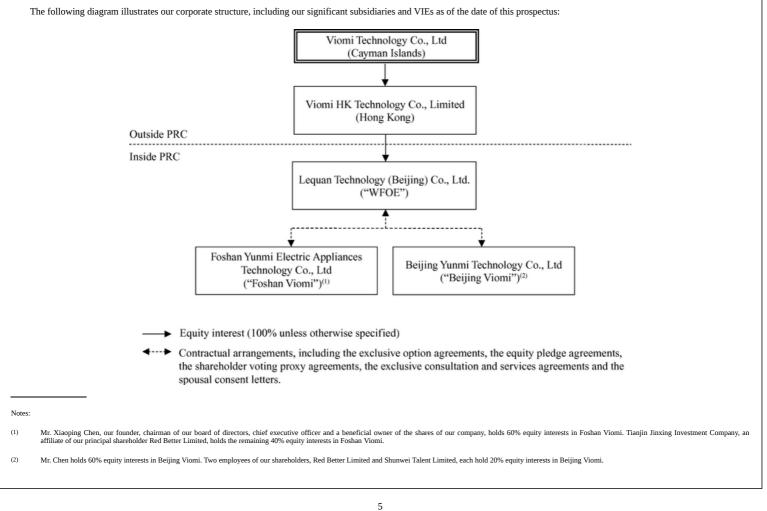
#### **Corporate History and Structure**

We commenced our operations in May 2014 through Foshan Yunmi Electric Appliances Technology Co., Ltd, or Foshan Viomi, a PRC domestic company, to develop, manufacture and sell IoT products including smart water purification systems.

In January 2015, we incorporated Viomi Technology Co., Ltd as our offshore holding company in order to facilitate foreign investment in our company. Subsequently, we established Viomi HK Technology Co., Limited, or Viomi HK, as our intermediate holding company, which in turn established a wholly-owned PRC subsidiary, Lequan Technology (Beijing) Co., Ltd., or Lequan Technology or our WFOE, in April 2015.

In January 2015, we formed a PRC domestic company, Beijing Yunmi Technology Co., Ltd, or Beijing Viomi, to develop and manage our big data, software and product design. In July 2015, we obtained control over Foshan Viomi and Beijing Viomi by entering into a series of contractual arrangements with them and their respective shareholders. We collectively refer to Foshan Viomi and Beijing Viomi as our VIEs in this prospectus. We use contractual arrangements with VIEs due to PRC restrictions or prohibitions on foreign ownership of internet and other related businesses in China. Although our provision of e-commerce services falls within the permitted category according to the Negative List (as defined elsewhere in this prospectus) that took effect on July 28, 2018, foreign investments in this business are still restricted by other qualifications and requirements under related regulations in China. In 2016 and 2017, we derived virtually all of our revenues from our VIEs. We rely on dividends and other distributions paid to us by our WFOE, which in turn depends on the service fees that our VIEs pay to our WFOE. Our WFOE has the sole discretion to receive from each of our VIEs an annual service fee at an amount up to 100% of the respective VIE's annual net income. In addition, our WFOE is entitled to receive certain fees for other technical services at the amount mutually agreed upon by our WFOE and the respective VIE. Our WFOE did not collect any service fees from our VIEs in the last two fiscal years, and will make discretionary determinations on the amount of fees to collect based on the performance of our VIEs and our business needs going forward. We do not have unfettered access to our WFOE and VIEs' revenues due to PRC legal restrictions on the payment of dividends by PRC companies, foreign exchange control restrictions, and the restrictions on foreign investment, among others. For more details and risks related to our variable interest entity structure, please see "Corporate History and Structure—Contractual Arra

As a result of our direct ownership in our WFOE and the contractual arrangements with the VIEs, we are regarded as the primary beneficiary of our VIEs, and we treat them as our consolidated affiliated entities under U.S. GAAP. We have consolidated the financial results of our VIEs in our consolidated financial statements in accordance with U.S. GAAP.



Xiaoping Shunwei Talent Red Better SCC Venture V Investors in Other Limited(2) Limited(3) Holdco I, Ltd.(4) Shareholders Chen<sup>(1)</sup> this offering(5) % % % % % % Viomi Technology Co., Ltd (Cayman Islands) Viomi HK Technology Co., Limited (Hong Kong) Outside PRC Inside PRC Lequan Technology (Beijing) Co., Ltd. Xiaoping De Liping Xiaoping Liu Cao Chen Chen 60% 20% 60% 20% Foshan Viomi(6) Beijing Viomi(7) Equity interest (100% unless otherwise specified) Contractual arrangements, including the exclusive option agreements, the equity pledge agreements, the shareholder voting proxy agreements, the exclusive consultation and services agreements and the spousal consents. Represents the shares Mr. Xiaoping Chen holds directly through his wholly-owned company, Viomi Limited. Please see the section titled "Principal [and Selling] Shareholders" for more information on Mr. Xiaoping Chen's beneficial ownership in our company prior to and immediately after this offering. (1) Represents the shares held by Shunwei Talent Limited. Please see the section titled "Principal [and Selling] Shareholders" for more information on Shunwei Talent Limited's beneficial ownership in our company prior to and immediately after this offering. (2) Represents the shares held by Red Better Limited. Please see the section titled "Principal [and Selling] Shareholders" for more information on Red Better Limited's beneficial ownership in our company prior to and immediately after this offering. (3)

The following diagram illustrates our anticipated corporate structure, including our significant subsidiaries and VIEs, upon the completion of this offering (assuming no exercise of the over-allotment option):

- (4) Represents the shares held by SCC Venture V Holdco I, Ltd. Please see the section titled "Principal [and Selling] Shareholders" for more information on SCC Venture V Holdco I, Ltd's beneficial ownership in our company prior to and immediately after this offering.
- (5) The computation of beneficial ownership percentages assumes the underwriters do not exercise their over-allotment option. See "Principal [and Selling] Shareholders."
- (6) Mr. Xiaoping Chen, our founder, chairman of our board of directors, chief executive officer and a beneficial owner of the shares of our company, holds 60% equity interests in Foshan Viomi. Tianjin Jinxing Investment Company, an affiliate of our principal shareholder Red Better Limited, holds the remaining 40% equity interests in Foshan Viomi.
- (7) Mr. Xiaoping Chen, our founder, chairman of our board of directors, chief executive officer and a beneficial owner of the shares of our company, holds 60% equity interests in Beijing Viomi. Each of De Liu and Liping Cao, who are respectively employees of our shareholders: Red Better Limited and Shunwei Talent Limited, holds 20% equity interests in Beijing Viomi.

#### Implication of Being an Emerging Growth Company

As a company with less than US\$1.07 billion in revenues for fiscal year 2017, we qualify as an "emerging growth company" pursuant to the Jumpstart Our Business Startups Act of 2012, as amended, or the JOBS Act. An emerging growth company may take advantage of specified reduced reporting and other requirements compared to those that are otherwise applicable generally to public companies. These provisions include exemption from the auditor attestation requirement under Section 404 of the Sarbanes-Oxley Act of 2002 in the assessment of the emerging growth company's internal control over financial reporting. The JOBS Act also provides that an emerging growth company does not need to comply with any new or revised financial accounting standards until such date that a private company is otherwise required to comply with such new or revised accounting standards. However, we have elected to "opt out" of this provision and, as a result, we will comply with new or revised accounting standards as required when they are adopted for public companies. This decision to opt out of the extended transition period under the JOBS Act is irrevocable.

We will remain an emerging growth company until the earliest of (a) the last day of the fiscal year during which we have total annual gross revenues of at least US\$1.07 billion; (b) the last day of our fiscal year following the fifth anniversary of the completion of this offering; (c) the date on which we have, during the preceding three-year period, issued more than US\$1.0 billion in non-convertible debt; or (d) the date on which we are deemed to be a "large accelerated filer" under the Securities Exchange Act of 1934, as amended, or the Exchange Act, which would occur if the market value of our ADSs that are held by non-affiliates exceeds US\$700 million as of the last business day of our most recently completed second fiscal quarter. Once we cease to be an emerging growth company, we will not be entitled to the exemptions provided in the JOBS Act discussed above.

#### **Corporate Information**

Our principal executive offices are located at Wansheng Square, Rm 1302 Tower C, Xingang East Road, Haizhu District, Guangzhou, Guangdong, 510220, People's Republic of China. Our telephone number at this address is +86 20 8930 9496. Our registered office in the Cayman Islands is located at the office of NovaSage Incorporations (Cayman) Limited, Floor 4, Willow House, Cricket Square, P.O. Box 2582, Grand Cayman KY1-1103, Cayman Islands.

Investors should submit any inquiries to the address and telephone number of our principal executive offices. Our main website is *www.viomi.com.cn*. The information contained on our website is not a part of this prospectus. Our agent for service of process in the United States is , located at .



#### Conventions that Apply to this Prospectus

Unless otherwise indicated or the context otherwise requires, references in this prospectus to:

- "ADSs" are to our American depositary shares, each of which represents ordinary shares;
- "ADRs" are to the American depositary receipts that evidence our ADSs;
- "China" or the "PRC" are to the People's Republic of China, excluding, for the purposes of this prospectus only, Hong Kong, Macau and Taiwan;
- our "Home OS platform" are to our ecosystem of innovative IoT-enabled smart home products, together with a suite of complementary consumable products and value-added businesses, powered by advanced AI, proprietary software and data analytics systems;
- "household users" as of a specified date are to households where at least one of our IoT products was connected to the internet;
- "IoT" are to the Internet of Things, an interconnected network of devices, or "things," that can communicate with one another through the internet;
- our "IoT-enabled smart home products" and our "IoT products" are to our portfolio of smart home products with internet or Bluetooth interconnectivity and communication capabilities, including our smart water purification systems, smart kitchen products and other smart products (such as smart water kettles);
- "ordinary shares" are to our ordinary shares, par value US\$0.0001 per share;
- "our VIEs" are to Foshan Yunmi Electric Appliances Technology Co., Ltd, or Foshan Viomi, and Beijing Yunmi Technology Co., Ltd, or Beijing Viomi;
- "Viomi," "we," "us," "our Company" and "our" are to Viomi Technology Co., Ltd, our Cayman Islands holding company and its subsidiaries, its consolidated variable interest entities and the subsidiaries of the consolidated variable interest entities;
- "our WFOE" are to Lequan Technology (Beijing) Co., Ltd, or Lequan Technology;
- "RMB" and "Renminbi" are to the legal currency of China;
- "US\$," "U.S. dollars," "\$," and "dollars" are to the legal currency of the United States; and
- "Xiaomi" are to Xiaomi Corporation, an internet company and a 19.9% shareholder of our Company as of the date of this prospectus, and/or any of its affiliates.

Unless the context indicates otherwise, all information in this prospectus assumes no exercise by the underwriters of their over-allotment option.

	The Offering
Offering price	We currently estimate that the initial public offering price will be between US\$ and US\$ per ADS.
ADSs offered by us	ADSs (or ADSs if the underwriters exercise their over-allotment option in full).
[ADSs offered by the selling shareholders	ADSs (or ADSs if the underwriters exercise their over-allotment option in full).]
ADSs outstanding immediately after this offering	ADSs (or ADSs if the underwriters exercise their over-allotment option in full)
Ordinary shares outstanding immediately after this offering	ordinary shares (or ordinary shares if the underwriters exercise their over- allotment option in full).
The ADSs	Each ADS represents ordinary shares, par value US\$0.0001 per share.
	The depositary will hold ordinary shares underlying your ADSs. You will have rights as provided in the deposit agreement among us, the depositary and holders and beneficial owners of ADSs from time to time.
	We do not expect to pay dividends in the foreseeable future. If, however, we declare dividends on our ordinary shares, the depositary will pay you the cash dividends and other distributions it receives on our ordinary shares after deducting its fees and expenses in accordance with the terms set forth in the deposit agreement.
	You may surrender your ADSs to the depositary in exchange for ordinary shares. The depositary will charge you fees for any exchange.
	We may amend or terminate the deposit agreement without your consent. If you continue to hold your ADSs after an amendment to the deposit agreement, you agree to be bound by the deposit agreement as amended.
	To better understand the terms of the ADSs, you should carefully read the "Description of American Depositary Shares" section of this prospectus. You should also read the deposit agreement, which is filed as an exhibit to the registration statement that includes this prospectus.
Over-allotment option	We [and the selling shareholders] have granted to the underwriters an option, exercisable within 30 days from the date of this prospectus, to purchase up to an aggregate of additional ADSs at the initial public offering price, less underwriting discounts and commissions.

Use of proceeds	We expect that we will receive net proceeds of approximately US\$ million from this offering, assuming an initial public offering price of US\$ per ADS, which is the midpoint of the estimated range of the initial public offering price, after deducting underwriting discounts and commissions and estimated offering expenses payable by us.
	We intend to use the net proceeds from this offering for (i) research and development of products, services and technologies, (ii) selling and marketing initiatives, (iii) potential strategic investments and acquisitions along our product value chain, and (iv) general corporate purposes. See "Use of Proceeds" for more information.
	[We will not receive any of the proceeds from the sale of ADSs by the selling shareholders.]
Lock-up	[We, our directors, executive officers, all of our existing shareholders and certain option holders] have agreed with the underwriters not to sell, transfer or dispose of any ADSs, ordinary shares or similar securities for a period of 180 days after the date of this prospectus. subject to certain exceptions. See "Shares Eligible for Future Sale" and "Underwriting."]
[Directed ADS Program	At our request, the underwriters have reserved for sale, at the initial public offering price, up to an aggregate of ADSs offered in this offering to some of our directors, officers, employees, business associates and related persons through a directed ADS program.]
Listing	We intend to apply to have the ADSs listed on the [New York Stock Exchange/Nasdaq] under the symbol "VIOT." Our ADSs and shares will not be listed on any other stock exchange or traded on any automated quotation system.
Payment and settlement	The underwriters expect to deliver the ADSs against payment therefor through the facilities of the Depositary Trust Company on , 2018.
Depositary	
The number of ordinary shares that will be outstanding immediately	after this offering:

- is based on 169,600,000 ordinary shares outstanding as of the date of this prospectus, assuming (i) the automatic conversion of our outstanding class A ordinary shares into 16,145,454 ordinary shares, (ii) the automatic conversion of our outstanding class B ordinary shares into 135,272,728 ordinary shares, and (iii) the automatic conversion of our outstanding series A convertible and redeemable preferred shares into 18,181,818 ordinary shares immediately upon the completion of this offering;
- includes ordinary shares in the form of ADSs that we will issue and sell in this offering, assuming the underwriters do not exercise their over-allotment option to purchase additional ADSs; and
- excludes 30,400,000 ordinary shares reserved for future issuances under our 2015 share incentive plan and our 2018 share incentive plan, among which 11,240,000 ordinary shares are issuable, upon exercise of options outstanding under our 2015 share incentive plan as of the date of this prospectus.

#### Summary Consolidated Financial and Operating Data

The following summary consolidated financial data for the years ended December 31, 2016 and 2017 and as of December 31, 2016 and 2017 are derived from our audited consolidated financial statements included elsewhere in this prospectus. The following summary consolidated financial data for the six months ended June 30, 2017, and 2018 and as of June 30, 2017 and 2018 are derived from our unaudited interim condensed consolidated financial statements included elsewhere in this prospectus. Our consolidated financial statements are prepared and presented in accordance with accounting principles generally accepted in the United States of America, or U.S. GAAP. Our historical results are not necessarily indicative of results expected for future periods. You should read this Summary Consolidated Financial and Operating Data section together with our consolidated financial statements and the related notes and "Management's Discussion and Analysis of Financial Condition and Results of Operations" included elsewhere in this prospectus.

The following table presents our summary consolidated statements of comprehensive (loss) income data for the years ended December 31, 2016 and 2017 and the six months ended June 30, 2017 and 2018.

	2016	year ended Decem 201		2017	ix months ended J 201	
	RMB	RMB	US\$	RMB	RMB	US\$
	· · · · · ·	(in thou	sands, except for s	hare and per share	e data)	
Summary Consolidated Statements of Comprehensive						
(Loss) Income:						
Net revenues <sup>(1)</sup>	312,574	873,219	131,964	270,625	1,040,179	157,196
Cost of revenues	(232,544)	(598,036)	(90,377)	(190,461)	(750,630)	(113,438
Gross profit	80,030	275,183	41,587	80,164	289,549	43,758
Operating expenses <sup>(2)</sup> :						
Research and development expenses <sup>(2)</sup>	(29,926)	(60,749)	(9,181)	(22,177)	(49,047)	(7,412
Selling and marketing expenses <sup>(2)</sup>	(20,929)	(95,296)	(14,401)	(32,422)	(146,589)	(22,153
General and administrative expenses <sup>(2)</sup>	(14,386)	(15,818)	(2,390)	(5,869)	(14,837)	(2,242
Total operating expenses	(65,241)	(171,863)	(25,972)	(60,468)	(210,473)	(31,80)
Other (expenses) income	(481)	2,236	338	1,866	148	2
Income from operations	14,308	105,556	15,953	21,562	79,224	11,97
Interest (expenses) income	(296)	2,402	363	926	2,659	402
Income before income tax benefit (expenses)	14,012	107,958	16,316	22,488	81,883	12,375
Income tax benefit (expenses)	2,247	(14,718)	(2,224)	(3,569)	(11,592)	(1,753
Net income	16,259	93,240	14,092	18,919	70,291	10,622
Net income attributable to Viomi Technology Co., Ltd (the "Company")	16,259	93,240	14,092	18,919	70,291	10,622
Net (loss) income attributable to ordinary shareholders of						
the Company	(3,453)	8,033	1,214	776	2,830	428
Net (loss) income per share attributable to ordinary						
shareholders of the Company:						
Net (loss) income per ordinary share—basic	(0.28)	0.39	0.06	0.05	0.11	0.02
Net (loss) income per ordinary share—diluted	(0.28)	0.31	0.05	0.04	0.09	0.0
Weighted average number of ordinary shares used in						
computing net (loss) income per share:						
Ordinary shares—basic	12,230,136	20,684,681	20,684,681	16,909,090	24,919,286	24,919,28
Ordinary shares—diluted	12,230,136	25,579,806	25,579,806	21,557,912	31,434,510	31,434,510

#### Notes:

(1) Includes RMB299.8 million and RMB739.5 million (US\$111.8 million) from sales to Xiaomi for the years ended December 31, 2016 and 2017, respectively, and RMB243.2 million and RMB651.5 million (US\$98.5 million) from sales to Xiaomi for the six months ended June 30, 2017 and 2018, respectively.

(2) Share-based compensation expenses were allocated as follows:

		the year en ecember 31			he six mon led June 30	
	2016	201	17	2017	201	.8
	RMB	RMB	US\$	RMB	RMB	US\$
			(in thou	isands)		
General and administrative expenses	6,863	3,303	499	2,244	986	149
Research and development expenses	3,464	1,903	288	1,492	4,228	639
Selling and marketing expenses	251	615	93	333	2,560	387

The following table presents our summary consolidated balance sheet data as of December 31, 2016 and 2017 and June 30, 2018.

	As of December 31,			As of June 30,		
	2016	20	17	2018	3	
	RMB	RMB	US\$	RMB	US\$	
			(in thousands)			
Summary Consolidated Balance Sheet Data:						
Current assets:						
Cash and cash equivalents	156,930	279,952	42,307	256,952	38,832	
Amounts receivable from a related party, net	45,021	249,548	37,713	333,731	50,435	
Total current assets	276,166	665,431	100,563	1,002,885	151,560	
Total assets	281,945	671,565	101,490	1,016,855	153,671	
Total current liabilities	136,886	432,385	65,345	697,287	105,376	
Total liabilities	136,886	432,845	65,415	697,463	105,403	
Total mezzanine equity	423,999	407,928	61,647	417,556	63,103	
Class A ordinary shares (US\$0.0001 par value; 346,545,454 shares authorized December 31, 2016 and 2017 and June 30, 2018; 33,818,182 shares issued as of						
December 31, 2016 and 2017, 16,145,454 shares issued as of June 30, 2018; 16,909,090, 25,363,636 and 13,609,090 shares outstanding as of December 31, 2016						
and 2017 and June 30, 2018, respectively)	10	15	2	8	1	
Total shareholders' deficit	(278,940)	(169,208)	(25,572)	(98,164)	(14,835)	

Note:

The following table presents our summary consolidated cash flow data for the years ended December 31, 2016 and 2017 and the six months ended June 30, 2017 and 2018.

	For the year ended December 31,			For the six months ended June 30,			
	2016	2017	2017		2018	8	
	RMB	RMB	US\$	RMB	RMB	US\$	
			(in thou	sands)			
Summary Consolidated Cash Flow Data:							
Net cash provided by (used in) operating activities	15,499	123,906	18,725	7,737	(17,880)	(2,700)	
Net cash (used in) provided by investing activities	(1,609)	(1,234)	(186)	(245)	25,336	3,828	
Net cash provided by (used in) financing activities	12,999	2,671	404	_	(34,195)	(5,168)	
Effect of exchange rate changes on cash and cash equivalents	2,913	(2,321)	(351)	(947)	3,739	565	
Net increase (decrease) in cash and cash equivalents	29,802	123,022	18,592	6,545	(23,000)	(3,475)	
Cash and cash equivalents at beginning of the year/period	127,128	156,930	23,715	156,930	279,952	42,307	
Cash and cash equivalents at end of the year/period	156,930	279,952	42,307	163,475	256,952	38,832	

The following table sets forth the breakdown of our net revenues by business line both as an absolute amount and as a proportion of net revenues for the periods indicated.

For the year ended December 31,			For the six months ended June 30,						
2016			2017		2017			2018	
RMB	%	RMB	US\$	%	RMB	%	RMB	US\$	%
(in thousands, except for percentages)									
273,282	87.4	712,317	107,648	81.6	232,687	86.0	828,212	125,163	79.6
250,442	80.1	570,784	86,259	65.4	194,005	71.7	432,443	65,353	41.6
—	_	50,656	7,655	5.8	3,299	1.2	285,595	43,160	27.4
22,840	7.3	90,877	13,734	10.4	35,383	13.1	110,174	16,650	10.6
19,376	6.2	87,500	13,223	10.0	26,944	10.0	87,610	13,240	8.4
19,916	6.4	73,402	11,093	8.4	10,994	4.0	124,357	18,793	12.0
312,574	100.0	873,219	131,964	100.0	270,625	100.0	1,040,179	157,196	100.0
	RMB 273,282 250,442  22,840 19,376 19,916	RMB         %           273,282         87.4           250,442         80.1	RMB         %         RMB           273,282         87.4         712,317           250,442         80.1         570,784           —         —         50,656           22,840         7.3         90,877           19,376         6.2         87,500           19,916         6.4         73,402	RMB         %         RMB         US\$ (in thousand (in thousand)           273,282         87.4         712,317         107,648           250,442         80.1         570,784         86,259           —         —         50,656         7,655           22,840         7.3         90,877         13,734           19,376         6.2         87,500         13,223           19,916         6.4         73,402         11,093	RMB         %         RMB         US\$         %           273,282         87.4         712,317         107,648         81.6           250,442         80.1         570,784         86,259         65.4           —         —         50,656         7,655         5.8           22,840         7.3         90,877         13,734         10.4           19,376         6.2         87,500         13,223         10.0           19,916         6.4         73,402         11,093         8.4	RMB         %         RMB         US\$         %         RMB           273,282         87.4         712,317         107,648         81.6         232,687           250,442         80.1         570,784         86,259         65.4         194,005           -         -         50,656         7,655         5.8         3,299           22,840         7.3         90,877         13,734         10.4         35,383           19,376         6.2         87,500         13,223         10.0         26,944           19,916         6.4         73,402         11,093         8.4         10,994	RMB         %         RMB         US\$         %         RMB         %           273,282         87.4         712,317         107,648         81.6         232,687         86.0           250,442         80.1         570,784         86,259         65.4         194,005         71.7           -         -         50,656         7,655         5.8         3,299         1.2           22,840         7.3         90,877         13,734         10.4         35,383         13.1           19,376         6.2         87,500         13,223         10.0         26,944         10.0           19,916         6.4         73,402         11,093         8.4         10,994         4.0	RMB         %         RMB         US\$         %         RMB         %         RMB           273,282         87.4         712,317         107,648         81.6         232,687         86.0         828,212           250,442         80.1         570,784         86,259         65.4         194,005         71.7         432,443           -         -         50,656         7,655         5.8         3,299         1.2         285,595           22,840         7.3         90,877         13,734         10.4         35,383         13.1         110,174           19,376         6.2         87,500         13,223         10.0         26,944         10.0         87,610           19,916         6.4         73,402         11,093         8.4         10,994         4.0         124,357	RMB         %         RMB         %         RMB         %         RMB         WB         US\$           273,282         87.4         712,317         107,648         81.6         232,687         86.0         828,212         125,163           250,442         80.1         570,784         86,259         65.4         194,005         71.7         432,443         65,353            -         50,656         7,655         5.8         3,299         1.2         285,595         43,160           22,840         7.3         90,877         13,734         10.4         35,383         13.1         110,174         16,650           19,376         6.2         87,500         13,223         10.0         26,944         10.0         87,610         13,240           19,916         6.4         73,402         11,093         8.4         10,994         4.0         124,357         18,793

(1) Including sales of other products and rendering of services. See footnote (9) to the Consolidated Financial Statements and footnote (8) to the Unaudited Interim Condensed Consolidated Financial Statements for more details.

The following table presents our gross profit and gross profit margin by business line for the years ended December 31, 2016 and 2017 and the six months ended June 30, 2017 and 2018.

	For the year ended December 31,				For the six months ended June 30,					
	2016			2017		2017		2018		
	RMB	%	RMB	US\$	%	RMB	%	RMB	US\$	%
				(in thousar	ıds, excep	ot for percen	tages)			
Gross profit and gross profit margin:										
IoT-enabled smart home products	66,603	24.4	212,578	32,126	29.8	66,457	28.6	221,389	33,457	26.7
Smart water purification systems	58,594	23.4	170,996	25,842	30.0	55,561	28.6	143,500	21,686	33.2
Smart kitchen products	_	_	15,669	2,368	30.9	595	18.0	48,633	7,350	17.0
Other smart products	8,009	35.1	25,913	3,916	28.5	10,301	29.1	29,256	4,421	26.6
Consumable products	8,732	45.1	39,377	5,951	45.0	12,727	47.2	43,773	6.615	50.0
Value-added businesses	4,695	23.6	23,228	3,510	31.6	980	8.9	24,387	3,686	19.6
Total	80,030	25.6	275,183	41,587	31.5	80,164	29.6	289,549	43,758	27.8

The following table presents certain of our operating data for the periods or as of the dates indicated.

	As of December 31,	As of June 30,
	2016 2017	2018
Selected Operating Data:		
Household users <sup>(1)</sup>	348,084 894,078	1,222,336
	For the Year Ended December 31, 2016 2017	For the Six Months Ended June 30, 2018
IoT products shipped <sup>(2)</sup>	382,479 1,194,659	1,245,564

Notes:

(1) Represents the number of households where at least one of our IoT products was connected to the internet as of the respective dates, which can be used to evaluate the growth of our user base and forms a key part of our data analytics, brand building and monetization strategies. The more household users that we have, the more opportunities we will have to conduct data analytics, generate greater brand awareness and create monetization opportunities through the sale of additional complementary products and services.

(2) Represents the volume of IoT products sold within the respective time periods. Sales of IoT products represents the sales volume of our products, which the we believe is reflective of end-consumer demand, which in turn is a key driver in the growth in our scale and results of operations.

#### **RISK FACTORS**

An investment in our ADSs involves significant risks. You should consider carefully all of the information in this prospectus, including the risks and uncertainties described below, before making an investment in our ADSs. Any of the following risks could have a material and adverse effect on our business, financial condition and results of operations. In any such case, the market price of our ADSs could decline, and you may lose all or part of your investment.

#### **Risks Related to Our Business and Industry**

# We operate in highly competitive markets, and the scale and resources of some of our competitors may allow them to compete more effectively than we can, which could result in a loss of our market share and a decrease in our net revenues and profitability.

We have developed a Home OS platform consisting of an ecosystem of IoT-enabled smart home products, complementary consumable products and value-added businesses. We face intense competition from other smart home solution providers, internet companies, and traditional home appliances companies. We also face regional competition from local brands in the various geographies where our products are sold. We compete in various aspects, including brand recognition, value for money, user experience, breadth of product and service offerings, product functionality and quality, sales and distribution, supply chain management, customer loyalty, and talents, among others. Intensified competition may result in pricing pressures and reduced profitability and may impede our ability to achieve sustainable growth in our revenues or cause us to lose market share. Our competitors may also engage in aggressive and negative marketing or public relations strategies which may harm our reputation and increase our marketing expenses. Any of these results could substantially harm our results of operations.

Some of our existing and potential competitors enjoy substantial competitive advantages, including: longer operating history, the capability to leverage their sales efforts and marketing expenditures across a broader portfolio of products, more established relationships with a larger number of suppliers, contract manufacturers and channel partners, access to larger and broader user bases, greater brand recognition, greater financial, research and development, marketing, distribution and other resources, more resources to make investments and acquisitions, larger intellectual property portfolios, and the ability to bundle competitive offerings with other products and services. We cannot assure you that we will compete with them successfully.

#### As we continue to grow, we may not be able to effectively manage our growth and the increased complexity of our business, which could negatively impact our brand and financial performance.

Since our founding in May 2014, we have experienced rapid growth. Continued growth of our business requires us to expand our product portfolio, strengthen our brand recognition, expand and enhance our sales channels, better manage our supply chain, upgrade our information systems and technologies, secure more space for our expanding workforce, and devote other resources to our business expansions, among others. As we continue to grow, managing our business will become more complicated as we develop a wider product and service mix, some of which we may have less experience in. In addition, as we increase our product and service offerings, we will need to work with a larger number of business partners and maintain and expand mutually beneficial relationships with our existing and new business partners.

We cannot assure you that we will be able to effectively manage our growth, that our current personnel, infrastructure, systems, procedures and controls or any measures to enhance them will be adequate and successful to support our expanding operations or that our strategies and new business initiatives will be executed successfully. If we are not able to manage our growth or execute our strategies effectively, our expansion may not be successful and our business and prospects may be materially and adversely affected.



We have experienced certain operating difficulties in the past in ramping up certain of our contract manufacturers' production in a timely manner to meet the increasing demand and purchase orders from our customers. As we continue to expand, we may experience similar difficulties if we are unable to manage our growth, which may adversely affect our reputation and results of operations.

#### We have a limited operating history, which makes it difficult to evaluate our future prospects.

We were established in May 2014 and launched our first product in 2015. As we only have a limited history of operating our business at its current scale, it is difficult to evaluate our future prospects, including our ability to plan for our future growth. Our limited operating experience, substantial uncertainty concerning how the IoT-enabled smart home market in China may develop, and other economic factors beyond our control, may reduce our ability to accurately forecast our quarterly or annual revenues. As such, any predictions about our future revenues and expenses may not be as accurate as they would be if we had a longer operating history or operated in a more developed and predictable market.

#### Xiaomi is our strategic partner and our most important customer. Any deterioration of our relationship with Xiaomi could have a material adverse effect on our operating results.

Xiaomi is our strategic partner and our most important customer. We sell a wide range of products to Xiaomi, including Xiaomi-branded water purification systems, water purifier filters, as well as other complementary products such as kettles and water quality meters. We recorded RMB299.8 million and RMB739.5 million (US\$111.8 million) in net revenues from sales to Xiaomi in 2016 and 2017, respectively, which represented 95.9% and 84.7% of our total net revenues during such periods respectively. We recorded RMB243.2 million and RMB651.5 million (US\$98.5 million) in net revenues from sales to Xiaomi for the six months ended June 30, 2017 and 2018, respectively, which represented 89.9% and 62.6% of our total net revenues during such periods respectively. We recorded RMB243.2 million costs when we sell our products to Xiaomi, and are additionally entitled to a portion of the respective gross profit when Xiaomi sells these products to end-users. Various reasons may lead to Xiaomi's failure to sell these products, many of which are not within our control, including those related to Xiaomi but unrelated to the products we produced and risks that we could not preempt or prevent with commercially reasonable efforts.

The sales of our products to Xiaomi are governed by a business cooperation agreement, which will be automatically renewed upon the expiration of the current term in August 2018, unless objected by a party at least 30 days prior to the expiration date. We also sell our own Viomi-branded products through Xiaomi's e-commerce platform, *Youpin.mi.com*, directly to consumers, pursuant to a commission sales agreement with Xiaomi, which will expire on December 31, 2018 with no automatic renewal provision. We will initiate good faith negotiations with Xiaomi to renew the agreement near the end of the term. In the past, we successfully replaced a commission sales agreement with Xiaomi for sales through the predecessor of *Youpin.mi.com* that expired on December 31, 2017 with the current Youpin commission sales agreements. However, we cannot assure you that we will be able to renew the business cooperation agreements or the agreements are subject to early termination by Xiaomi under certain circumstances. For more details of the agreements with Xiaomi, including conditions for early termination, please see the section tilde "Related Party Transactions—Our Relationship with Xiaomi." If, for any reason, we cannot maintain our cooperation relationship with Xiaomi or Xiaomi significantly reduces or ceases purchases from us, our business and results of operations may be materially and adversely affected.

Furthermore, Xiaomi sells a broad spectrum of electronic products, including our Xiaomi-branded and our self-branded products, as well as products unrelated to us through its various sales channels. We cannot assure you that our products can always receive the same level of attention and promotion efforts from Xiaomi thus far. If Xiaomi dedicates less resources to promoting and selling our products or introduces products that compete with ours, our net revenues may decrease as well. Negative publicity

related to Xiaomi, including products offered by Xiaomi unrelated to us, the celebrities Xiaomi are associated with, or even the labor policies or environmental issues of any of Xiaomi's suppliers or manufacturers, may also have a material adverse effect on the sales of our products and public recognition of our brand.

Xiaomi is also a shareholder of our Company. Xiaomi is a public company listed on the Stock Exchange of Hong Kong. When exercising its rights as our shareholder, Xiaomi may take into account not only the interests of our Company and our other shareholders but also its own interests, the interests of its public shareholders and the interests of its other affiliates. The interests of our Company and our other shareholders may at times conflict with the interests of Xiaomi and its public shareholders and other affiliates. Such conflicts may result in losing business opportunities for us, including opportunities to enter into lines of business that may overlap with those pursued by Xiaomi or the companies within its ecosystem. Currently, we do not have any formal processes to address such conflicts.

# Our future success depends on our ability to promote our brand and protect our reputation. Our failure to establish and promote our brand and any damage to our reputation will hinder our growth.

We utilize a number of marketing initiatives to promote our brand. For example, we have engaged a popular Chinese celebrity (Ms. Mi Yang) as our brand ambassador. We have sponsored popular TV shows in China such as *Negotiator*, *Who's the Detective*, and *Come Sing With Me*, to help display and demonstrate our IoT products. We also actively participate in a variety of online and offline marketing events, such as the "Singles' Day" and "Double Twelve" shopping festivals. We believe our strategy to enhance our brand recognition is crucial to our future success. We have invested, and will need to continue to dedicate, significant time, efforts and resources to advertising and market promotion initiatives. Our sales and marketing expenses were RMB146.6 million (US\$22.2 million) for the six months ended June 30, 2018, representing 14.1% of our net revenues, a substantial increase from the same period of 2017. We may need to devote an even greater portion of our resources to continue to strengthen our brand recognition and build our user base, which may impact our profitability. We cannot guarantee that our marketing efforts will ultimately be successful, as it is affected by numerous factors, including the effectiveness of our marketing campaigns, our ability to provide consistent, high quality products and services, consumers' satisfaction with our products, as well as supports and services we provide, among others.

In addition, any negative publicity related to our brand, products, contract manufacturers, suppliers, distribution partners, strategic partners, such as Xiaomi, third-party ecosystem partners, or celebrities we are associated with could have an adverse impact on our brand, which may negatively affect our business and results of operations.

# If we fail to successfully develop and commercialize new products, services and technologies that are well received by consumers in a timely manner, our operating results may be materially and adversely affected.

Our ability to compete successfully depends in large part on our ability to continue to introduce new and innovative products, services and technologies that are well received by consumers and in a timely manner.

Our ability to roll out new and innovative products and services depends on a number of factors, including significant investments in research and development, quality control of our products and services and effective management of our supply chain. The execution of such initiatives can be complex and costly. As such, we could experience delays in completing the development and introduction of new products, services and technologies in the future. We may need to devote an even greater portion of our resources to the research and development of new or enhanced products, services and technologies, which may adversely affect our profitability. In addition, our research and development efforts may not yield the benefits we expect to achieve in a timely manner, or at all. To the extent we are unable to execute our strategy of continuously introducing new and innovative products, diversifying our product portfolio and



satisfying consumers' changing preferences, our competitive position and results of operations may be adversely affected.

#### Our expansion into new product categories and scenarios, and substantial increases in product lines may expose us to new challenges and more risks.

We strive to continue to expand and diversify our IoT-enabled smart home product offerings to cover additional scenarios in the home environment. Expanding into new product categories and scenarios and substantially increasing our product lines involve new risks and challenges. Our potential lack of familiarity with new products and scenarios and the lack of relevant customer data relating to these products may make it more difficult for us to anticipate user demand and preferences. We may misjudge market demand, resulting in inventory buildup and possible inventory writedowns. We may not be able to effectively control our costs and expenses in rolling out these new product categories and scenarios. We may have certain quality issues and experience higher return rates on new products, receive more customer complaints and face costly product liability claims, such as injury allegedly or actually caused by our products, which would harm our brand and reputation as well as our financial performance.

Furthermore, we may need to price our new products more aggressively to penetrate new markets, and gain market share or remain competitive. It may be difficult for us to achieve profitability in the new product categories and our profit margin, if any, may be lower than we anticipate, which would adversely affect our overall profitability and results of operations.

### We operate in the emerging and evolving IoT-enabled smart home products market in China, which may develop more slowly or differently than we expect. If the IoT-enabled smart home products market does not grow as we expect, or if we cannot expand our products and services to meet consumer demands, our results of operations may be materially and adversely affected.

The IoT-enabled smart home products market in China has experienced rapid growth in recent years. However, the growth rate may decrease due to uncertainties with respect to China's macroeconomy, disposable income growth, the acceptance of IoT technology and products, and pace of development of technologies and other factors. Furthermore, the IoT-enabled smart home products market is constantly evolving, and it is uncertain whether our products and services will achieve and sustain high levels of demand and market acceptance. Our ability to expand the sales of our IoT products to a broader consumer base depends on several factors, including Chinese consumers' receptiveness towards and adoption of smart home AI and IoT technology, the market awareness of our brand, the timely introduction and market acceptance of our products and services, the network effects of our products and services, our ability to attract, retain and effectively train sales and marketing personnel, the effectiveness of our marketing programs, our ability to develop effective relationships with distribution partners and expand our network of offline experience stores, the cost and functionality of our products and services of our competitors. If we are unsuccessful in developing and marketing our IoT products to consumers, or if these consumers do not perceive or value the benefits of our holistic IoT @ Home approach, the market for our products and services may not continue to develop or may develop more slowly than we expect, either of which would adversely affect our profitability and growth prospects.

#### If our user engagement ceases to grow or declines, our business and operating results may be materially and adversely affected.

User engagement is important to our business model, as we utilize the data generated through users' interaction with our products to enhance algorithms and data analytics capabilities of our software so as to deliver a better user experience. In addition, our value-added businesses ecosystem and the virtuous cycle that we anticipate it to create depend heavily on the level of user engagement with the products and services provided by us.

Many factors may prevent users from continually engaging and habitually using our products, including:

- technical glitches may occur, which may prevent our products and services from operating in a smooth and reliable manner, and hence adversely affect user experience;
- we may be unable to identify and meet evolving user demands and preferences;
- we may not successfully develop functionalities that could further enhance user engagement and generate recurring revenues, or the new or updated products and services we
  introduce may not be favorably received by users;
- we may not be able to continue to successfully drive organic growth of users through word-of-mouth referrals, which may cause the growth of our user base to slow down or stall or require us to increase our promotion and advertising spending or devote additional resources to acquire users;
- we may be unable to prevent or combat inappropriate use of our products and services, which may lead to negative public perception of us and damage our brand or reputation;
- our competitors may launch or develop similar or disruptive products and services with better user experience, which may result in a loss of existing users or declines in new user growth;
- we may fail to address user concerns related to privacy and communication, data safety or security, and as a result, users may be deferred from using our products and services in scenarios that we hope to capture; and
- we may be compelled to modify our products and services to address requirements imposed by legislation, regulations, government policies or requests from government authorities in manners that may compromise user experience or make our products less affordable.

#### If we are unable to adapt to technological changes and implement technological enhancements to our products and services, our ability to remain competitive could be adversely affected.

The IoT-enabled smart home products market is characterized by rapid technological changes, frequent introductions of new products and evolving industry standards. However, product development often requires significant lead-time and upfront investment. Our ability to attract new consumers and increase revenues from existing consumers will depend significantly on our ability to accurately anticipate changes in industry standards and to continue to appropriately fund development efforts to enhance our existing products and services or introduce new products and services in a timely manner to keep pace with technological developments. For example, voice- and gesture-control and facial- and image-recognition are important features of our Home OS platform, and the technologies supporting them have been rapidly developing. If any of our competitors implement new technologies before us, those competitors may be able to provide products that are more effective or with more user-friendly features than ours, possibly at lower prices, which could adversely impact our sales and impact our market share. In addition, any delay or failure in our introduction of new or enhanced products and services could harm our business, results of operations and financial condition.

# We are susceptible to supply shortages and interruptions, long lead times, and price fluctuations for raw materials and components, any of which could disrupt our supply chain and have a material adverse impact on our results of operations.

Our product portfolio includes various product categories and product lines. Mass production of our products requires timely and adequate supply of various types of raw materials and components. All of the components and raw materials used to produce our products are sourced from third-party suppliers, and some of these components and raw materials are sourced from a limited number of suppliers or a single supplier. Therefore, we are subject to risks of shortages or discontinuation in supply, long lead times, cost

increases and quality control issues with our suppliers. In addition, some of our suppliers may have more established relationships with our competitors, and as a result of these relationships, such suppliers may choose to limit or terminate their relationships with us or prioritize our competitors' orders in the case of supply shortages.

In the event of a component or raw material shortage or supply interruption from suppliers, we will need to identify alternative sources of supply, which can be time-consuming, difficult to locate, and costly. We may not be able to source these components or raw materials on terms that are acceptable to us, or at all, which may undermine our ability to meet our production requirements or to fill customer orders in a timely manner. This could cause delays in shipment of our products, harm our relationships with our customers, network partners and other business partners, and adversely affect our results of operations.

Moreover, the market prices for certain raw materials have been volatile. For example, we have experienced significant increases in the market prices for certain material raw materials used in manufacturing refrigerators recently, and we may not be able to recover these costs through selling price increases to our customers, which would have a negative effect on our financial results.

# We rely on certain contract manufacturers to produce a substantial majority of our products. If we encounter issues with them, our business and results of operations could be materially and adversely affected.

We rely on certain contract manufacturers to produce a substantial majority of our products. We may experience operational difficulties with our contract manufacturers, including reductions in the availability of production capacity, failure to comply with product specifications, insufficient quality control, failure to meet production deadlines, increases in manufacturing costs and longer lead times. Our contract manufacturers may experience disruptions in their manufacturing operations due to equipment breakdowns, labor strikes or shortages, natural disasters, component or material shortages, cost increases, violation of environmental, health or safety laws and regulations, or other problems. We may be unable to pass the cost increases to our customers. We may have disputes with our contract manufacturers, which may result in litigation expenses, divert our management's attention and cause supply shortages to us. In addition, we may not be able to renew contracts with our contract manufacturers for our existing products or identify contract manufacturers who are capable of producing new products we target to launch in the future.

While we have constant access to each manufacturing facility of our contract manufacturers, and have quality control teams to continually monitor the manufacturing processes at our contract manufacturers' facilities, any failure of such partners to perform may have a material negative impact on our cost or supply of finished goods. In addition, if such failure affects our supplies to Xiaomi, our relationship with Xiaomi may be adversely affected.

Furthermore, although our agreements with our contract manufacturers contain confidential obligations, and we have adopted security protocols to ensure knowhow and technologies for manufacturing our products could not be easily leaked or plagiarized, we cannot guarantee the effectiveness of these efforts and, any leakage or plagiary of our knowhow and technologies could be detrimental to our business prospects and results of operations.

### We may from time to time enter into contracts with some customers that provide certain favorable terms to such customers, which may, in certain situations, adversely affect our results of operations or profitability.

We may from time to time enter into contracts with some customers that provide certain favorable terms to such customers to expand our sales channels and increase our market penetration, which may, in certain situations, adversely affect our results of operations or profitability. For example, our contract with a leading e-commerce platform provides, among others, return or discount clearance of certain slow-moving products and potential payment of various consideration to the platform including payment for gross margin guarantee on certain products, monthly compensation for promotion and marketing



activities, and fees for advertising through such platform. For more details on the contract, please see "Management's Discussion and Analysis of Financial Condition and Results of Operations— Critical Accounting Policies, Judgments and Estimates."

#### Our business may be adversely impacted by product defects.

Product defects can occur throughout the product development, design and manufacturing processes or as a result of our reliance on third parties for components, raw materials, and manufacturing. Any product defects or any other failure of our products or substandard product quality could harm our reputation and result in adverse publicity, lost revenues, delivery delays, product recalls, relationships with our network partners and other business partners, product liability claims, administrative penalties, harm to our brand and reputation, and significant warranty and other expenses, and could have a material adverse impact on our business, financial condition, operating results and prospects. While we maintain a reserve for product warranty costs based on certain estimates and our knowledge of current events and actions, our actual warranty costs may exceed our reserve, resulting in current period expenses and a need to increase our reserve for warranty costs.

Moreover, since our products combine hardware and software, any glitches in the software may intervene and disrupt our efforts to integrate our products in consumers' lifestyles. We rely on the connectivity and network effects of our products and services to attract consumers to expand their collection of our products, which we believe will reinforce a positive smart home experience. Any failure or defects that a consumer experiences in one product, however, may prevent this connectivity or network effect from being realized. As a result, we may be prevented from providing holistic IoT @ Home solutions to our customers and our business prospectus, results of operations and financial condition could be adversely affected.

#### We are exposed to potential liabilities arising from the products we sell, and costs related to defective products could have a material adverse impact on us.

Disputes over warranties of our products can arise in the ordinary course of our business. In extreme situations, we may be exposed to various liabilities relating to potential personal injuries as a result of misuse or quality defects of the products we sell. We may experience material product liability losses, and we may be unable to defend these claims at a contained level of cost or at all. Although we have product liability insurance, we cannot assure you that our insurance coverage will be sufficient or that we will be able to obtain sufficient coverage at an acceptable cost in the future. A successful claim brought against us in excess of our available insurance coverage may have a material adverse effect on our business, results of operations and financial condition. Although we historically had insignificant volumes of product replacements or product returns, the cost of product replacements or product returns in the future may be substantial, particularly given our increasing product categories and models, and we could incur substantial costs to implement modifications to fix defects in our products.

### Our consumers may experience service failures or interruptions due to defects in the software, infrastructure, components or processes that compromise our products and services, or due to errors in product installation, any of which could harm our business.

Our products and services may contain undetected defects in the software, infrastructure, components or processes. Sophisticated software and applications, such as those offered by us, often contain "bugs" that can unexpectedly interfere with the software and applications' intended operations. Our internet services may from time to time experience outages, service slowdowns or errors. Defects may also occur in components or processes used in our products or for our services. There can be no assurance that we will be able to detect and fix all defects in the hardware, software and services we offer. Failure to do so could result in decreases in sales of our products and services, lost revenues, significant warranty and other

expenses, decreases in customer confidence and loyalty, lost market share to our competitors, and harm to our reputation.

#### Our delivery, return and exchange policies may adversely affect our results of operations.

We have adopted shipping policies that do not necessarily pass the full cost of shipping onto our customers. We also have adopted customer-friendly return and exchange policies that make it convenient and easy for customers to change their minds within seven days after completing direct online purchases from us. We may also be required by law to adopt new or amend existing return and exchange policies from time to time. These policies improve users' shopping experience and promote customer loyalty, which in turn help us acquire and retain users. However, these policies also subject us to additional costs and expenses which we may not recoup through increased revenues. If our delivery, return and exchange policies are misused by a significant number of customers, our costs may increase significantly and our results of operations may be materially and adversely affected. If we revise these policies to reduce our costs and expenses, our users may be dissatisfied, which may result in loss of existing users or failure to acquire new users at a desirable pace, which may materially and adversely affect our results of operations.

#### Our operating results could be materially harmed if we are unable to accurately forecast consumer demand for our products or manage our inventory.

To ensure adequate supply for our products, we must forecast consumer demand for our products, including Xiaomi's demand. Our ability to accurately forecast demand for our products could be affected by many factors, including changes in consumer perception of our products or our competitors', sales promotions by us or our competitors, our sales channel inventory levels, and unanticipated changes in general market and economic conditions, among others.

We manage our inventory by constantly monitoring and tracking our current inventory levels, while keeping a small portion of reserve stock, based on our forecast customer demand. If we fail to accurately forecast customer demand, we may experience excess inventory levels or a shortage of products available for sale. For example, our inventory level could increase in the fourth quarter as we prepare for large online sales promotion events, and it would be difficult for us to forecast the sales that we may achieve in those events. Inventory levels in excess of customer demand may result in inventory write-offs and the sale of excess inventory at discounted prices, which may cause our gross margin to suffer and could impair the strength of our brand. On the other hand, in the case we experience shortage of products, we may be unable to meet the demand for our products, and our business and operating results could be adversely affected. We have experience inventory shortage of popular products in the past. Such arrangement may lead to loss of consumer confidence and further uncertainty with respect to our inventory level.

As market competition for products similar to ours intensifies, we expect that it will become more difficult to forecast demand. In addition, as we continue to introduce new product and services and expand our products portfolio, we may face increasing challenges managing the production plan and appropriate inventory levels for our product portfolio.

#### Our efforts to manage and expand our customer base and sales channels may not be successful.

We sell our products via multiple online and offline sales channels, including sales to Xiaomi and other online sales channels and through online direct sales, together with a network of Viomi offline experience stores. Historically, we heavily relied on Xiaomi's platform to distribute certain of our products. In 2016 and 2017, we generated a substantial portion of our net revenues from sales to Xiaomi of Xiaomi-branded smart water purification systems.

Although we have devoted significant resources to expanding and diversifying our customer base and sales channels, we can not assure you that such efforts would succeed. For example, we typically enter into



one-year non-exclusive sales agreements with our third-party online sales partners, and we receive orders from them on a regular basis. Our current agreements with third-party online sales generally do not prohibit them from working with our competitors or from selling competing products. Our competitors may be more effective in providing incentives to our third-party online sales to favor our competitors' products and promote their sales. Pursuing, establishing and maintaining relationships with our online sales partners requires significant time and resources. We cannot assure you that we will be able to renew those agreements upon their expiry on commercially acceptable terms, or at all.

In addition, we have been adding offline experience stores and cooperating with more network partners. With the increased scale of operations, we will be required to invest additional resources in managing our network partners, and hence we may not be able to expand as fast or as successfully as we expect. In addition, our sales network management systems may not be effective.

#### We face risks associated with our network partners and their personnel for our network of Viomi offline experience stores.

We rely on third-party network partners to operate our network of Viomi offline experience stores. We rely on these network partners to directly interact with and serve end customers, but the interest of a network partner may not be entirely aligned with ours. We set standards of practice of our network partners and provide incentives and periodic evaluation. However, our control over the network partners may not be as effective as if we directly owned and operated these offline experience stores.

Our network partners carry out a significant amount of direct interactions with end users of our products, and their performance directly affects our brand image. However, we do not directly supervise their interactions or services provided. Although we have established and distributed service standards across our network and provide extensive ongoing training to our third-party network partners, we may not be able to successfully monitor, maintain and improve the services they provide. We may experience service disruptions, customer complaints and reduced sales, and our reputation may be materially and adversely affected if end users of our products are unsatisfied with our network partners' performance.

Our offline experience stores may not be successful due to factors beyond our control, such as underperformance of the stores or adverse market conditions. We may also have disputes with our network partners. Suspension or termination of a network partner's services in a particular area may cause interruption to or failure in our services in the corresponding area. We may not be able to promptly replace our network partners or find alternative ways to provide services in a timely, reliable and cost-effective manner, or at all. Any service disruptions associated with our network partners could result in our customer satisfaction, reputation, operations and financial performance being materially and adversely affected.

# If we fail to expand or maintain the pool of our ecosystem partners, our net revenues growth may be adversely affected and the number of application scenarios of our products may not grow as quickly as we expect, or at all, which may reduce the attractiveness of our products. Any underperformance of or negative publicity about our ecosystem partners may also adversely affect our operating results.

Various of our IoT products allow users to directly purchase and order products from us and our ecosystem partners. We have been actively seeking ecosystem partners on this front to expand our offerings and potentially create additional revenues streams for us. If we fail to expand and maintain the pool of our ecosystem partners, the ecosystem that we strive to establish may not succeed, which in turn may affect the willingness of consumers to purchase our products, and in turn increase the difficulty for us to attract suitable ecosystem partners.

In addition, as we associate ourselves with these ecosystem partners in providing services, any negative publicity on them may also have adverse impact on our own reputation and results of operations. Furthermore, although products that these ecosystem partners offer are not our products, customers may



still associate us with any dissatisfaction with the products and services offered by our ecosystem partners. Moreover, we may be subject to litigation or potential sanctions under PRC law if we were to negligently participate or assist in infringement activities associated with counterfeit or defective goods.

#### We depend on third party service providers for logistics and aftersales services.

We outsource all of our transportation and logistics services, as well as installation and after-sale services, for our products to third-party service providers. We rely on these outsourcing partners to bring our products to our customers and in some cases, install them for our customers, and provide after-sale services. While these arrangements allow us to focus on our main business, they also reduce our direct control over the logistics and aftersales services provided to our customers. Any failure of our logistics partners to perform may have a material negative impact on the timely delivery of our products and customer satisfaction. In addition, logistics in our primary locations or transit to final destinations may be disrupted for a variety of reasons including, natural and man-made disasters, information technology system failures, commercial disputes, military actions or economic, business, labor, environmental, public health, or political issues. We may also be unable to pass any increase in logistics costs to our customers. Errors that occur in product installation or product maintenance processes can compromise our products and services, adversely affect customer experience, and harm our business.

#### An economic downturn may adversely affect consumer discretionary spending and demand for our products and service.

Our products and services may be considered discretionary items for consumers. Factors affecting the level of consumer spending for such discretionary items include general economic conditions and other factors, such as consumer confidence in future economic conditions, consumer sentiment, the availability and cost of consumer credit, levels of unemployment, and tax rates. Unfavorable economic conditions may lead consumers to delay or reduce purchases of our products and services and consumer demand for our products and services may not grow as we expect. Our sensitivity to economic cycles and any related fluctuation in consumer demand for our products and services may have an adverse effect on our operating results and financial condition.

### Any significant cybersecurity incident or disruption of our information technology systems or those of third-party partners could materially damage our user relationships and subject us to significant reputational, financial, legal and operational consequences.

We depend on our information technology systems, as well as those of third parties, to develop new products and services, operate our platform, host and manage our services, store data, process transactions, respond to user inquiries, and manage inventory and our supply chain. Any material disruption or slowdown of our systems or those of third parties whom we depend upon, including a disruption or slowdown caused by our failure to successfully manage significant increases in user volume, could cause outages or delays in our services, which could harm our brand and adversely affect our operating results.

We rely on cloud servers maintained by KSYUN and Alibaba Cloud Services to store our data. Problems with our cloud service providers or the telecommunications network providers with whom they contract could adversely affect the experience of our users. Our cloud service providers could decide to cease providing us with services without adequate prior notice. Any change in service levels at our cloud servers or any errors, defects, disruptions, or other performance problems with our platform could harm our brand and may damage the data of our users. If changes in technology cause our information systems, or those of third parties whom we depend upon, to become obsolete, or if our or their information systems are inadequate to handle our growth, we could lose users and our business and operating results could be adversely affected.

Due to the ever-changing cyber threat landscape, our products may be subject to potential vulnerabilities of IoT products, and our services may be subject to certain risks, including hacking or other unauthorized access to control or view systems and obtain private information.

Companies that collect and retain sensitive and confidential information are under increasing attack by cyber-criminals around the world. IoT products, being connected to the internet, are particularly vulnerable to cyberattack. While we implement security measures within our products, services, operations and systems, those measures may not prevent cybersecurity breaches, the access, capture or alteration of information by criminals, the exposure or exploitation of potential security vulnerabilities, distributed denial of service attacks, the installation of malware or ransomware, acts of vandalism, computer viruses, misplaced data or data loss that could disrupt the function of our products or services, and be detrimental to our reputation, business, financial condition, and results of operations.

Third parties, including distribution partners, ecosystem partners and our other business partners, could also be a source of security risk to us in the event of a failure of their own products, components, networks, security systems, and infrastructure. In addition, we cannot be certain that advances in criminal capabilities, new discoveries in the field of cryptography, or other developments will not compromise or breach the technology protecting the networks that access our products and services. A significant actual or perceived (whether or not valid) theft, loss, fraudulent use or misuse of customer, employee, or other data, whether by us, our business partners, or other third parties, or as a result of employee error or negligence or otherwise, non-compliance with applicable industry standards or our contractual or other legal obligations regarding such data, or a violation of our privacy and information security policies with respect to such data, could result in costs, fines, litigation, or regulatory actions against us. Such an event could additionally result in unfavorable publicity and therefore materially and adversely affect the market's perception of the security and reliability of our services and our credibility and reputation with our customers, which may lead to customer dissatisfaction and could result in lost sales and increased customer revenues attrition.

# We collect, store, process and use a variety of user data and information, which subjects us to governmental regulations and other legal obligations related to privacy, information security, and data protection, and any security breaches, and our actual or perceived failure to comply with our legal obligations could harm our brand and business.

Exploring growth opportunities by expanding our user base is one of our key strategies. Due to the volume and sensitivity of the information and data of our users we collect and manage and the nature of our products, the security features of our website, Viomi Store mobile app, e-commerce platform, Home OS platform, and information systems are critical to our success. We have adopted security policies and measures, including encryption technology, to protect our proprietary data and user information. However, our website, Viomi Store mobile app, e-commerce platform, Home OS platform and information systems may be targets of attacks, such as viruses, malware or phishing attempts by cyber criminals or other wrongdoers seeking to steal our user data for financial gain or to harm our business operations or reputation. The loss, misuse or compromise of such information may result in costly investigations, remediation efforts and notification to affected users. If such content is accessed by unauthorized third parties or deleted inadvertently by us or third parties, our brand and reputation and our sales could be adversely affected. Cyber-attacks could also adversely affect our operating results, consume internal resources, and result in litigation or potential liability for us and otherwise harm our business.

In addition, according to our business cooperation agreement with Xiaomi, both Xiaomi and us can collect and use user data of all products we develop and sell to Xiaomi. Consequently, any leak or abuse of user data by Xiaomi may be perceived by consumers as a result of the compromise of our information security system. Any failure or perceived failure by us to prevent information security breaches or to comply with privacy policies or privacy-related legal obligations, or any compromise of security that results

in the unauthorized release or transfer of sensitive information or other customer data, could cause our users to lose trust in us and could expose us to legal claims.

A growing number of legislative and regulatory bodies have adopted consumer notification requirements in the event of unauthorized access to or acquisition of certain types of data. Those breach notification laws continue to evolve and may be inconsistent from one jurisdiction to another, which might become a particular concern as we accelerate our international expansion. Complying with these obligations could cause us to incur substantial costs and could increase negative publicity surrounding any incident that compromises user data. Any failure to comply with applicable regulations, whether by us, our business partners, or other third parties, or as a result of employee error or negligence or otherwise, could result in regulatory enforcement actions against us, harm to our reputation and even our business partners to cease cooperation with us.

#### Our intellectual property and proprietary rights may not adequately protect our products, and our business may suffer if third parties infringe our intellectual property and proprietary rights.

We may not have sufficient intellectual property rights in all countries and regions where unauthorized third-party copying or use of our proprietary technology may occur and the scope of our intellectual property might be more limited in certain countries and regions. As of the date of this prospectus, we have over 680 patents registered with the State Intellectual Property Office of China and over 500 pending patent applications in China. Globally, we have over 30 patents registered and over 70 pending patent applications in various overseas countries and jurisdictions as of the date of this prospectus. However, our existing and future patents may not be sufficient to protect our products, services, technologies or designs and/or may not prevent others from developing competing products, services, technologies or designs. We cannot predict the validity and enforceability of our patents and other intellectual property with certainty. Litigation may be necessary to enforce our intellectual property rights. Initiating infringement proceedings against third parties can be expensive and time-consuming, and divert management's attention from other business concerns. We may not prevail in litigation to enforce our intellectual property against unauthorized use.

According to our business cooperation agreement with Xiaomi, Xiaomi and we have joint ownership over all technology properties (other than industrial designs) and related intellectual properties generated from the process of design, development, manufacturing and sales of Xiaomi-branded products and certain of our self-branded products we supply to Xiaomi. As of the date of this prospectus, around 150 of our registered patents and around 50 pending patent applications are jointly owned by Xiaomi and us among our registered patents and pending patent registrations. We believe we have properly filed or registered those patents we jointly own with Xiaomi. Nevertheless, we may face claims from Xiaomi for joint ownership of more intellectual properties related to Xiaomi-branded products and certain of our self-branded products we supply to Xiaomi. In addition, Xiaomi may use these intellectual properties and user data to develop and manufacture competing products on its own and although the business cooperation agreement forbids the parties to license any third party to use the jointly owned intellectual properties without prior consent of the other party, we cannot ensure the compliance of Xiaomi with such agreement.

Under a license agreement effective from June 24, 2018, we have obtained an exclusive and royalty-free right to use 11 patents owned by our founder and CEO Mr. Xiaoping Chen. If, for any reason, we are no longer able to use such patents or are charged significant fees for the use, our business and results of operations could be adversely affected.

#### We may encounter claims alleging our infringment of third-party intellectual properties from time to time.

We may encounter claims from time to time relating to our use of intellectual properties of third parties, and we may not prevail in those disputes. We have adopted policies and procedures to prohibit our

contract manufacturers from infringing third-party copyright or other intellectual property rights. However, we cannot ensure that they will strictly comply with our policy. In addition, any misconduct of our employees could also result in us infringing third-party intellectual property rights. Therefore liabilities and expenses may be incurred in respect of the unauthorized use of third parties' intellectual properties or defending against relevant claims. We have been involved in claims against us alleging our infringement of third-party intellectual property rights and we may be subject to further claims in the future. Any such intellectual property infringement claim could result in costly litigation and divert our management attention and resources. If we are found to have infringed intellectual property rights of third parties, we may be subject to monetary damages and may be required to cease production and sales of the relevant products. For example, in May 2018, a Chinese electronic appliance producer brought some claims against us and certain other parties alleging that a type of our dishwashers infringed their utility model and industrial design patents, and required us to compensate their economic losses, litigation related expenses and litigation fees, and to cease selling this product. While we do not expect the outcome of this litigation to have a material adverse impact on our reputation or results of operations, other similar lawsuits that may be brought against us in the future could have such negative impact on us.

#### We rely on technology that we license from third parties, including artificial intelligence, that is integrated with our internally developed algorithms, software, or products.

We rely on technology that we license from third parties. For example, for our voice recognition technologies, we have incorporated speech synthesis engine and Q&A components provided by iFLYTEK. We cannot be certain that our licensors are not infringing the intellectual property rights of third parties or that our licensors have sufficient rights to the licensed intellectual property in all jurisdictions in which we may sell our products. If we are unable to continue to license those technologies on commercially reasonable terms, we will face delays in releases of new products or functions or we will be required to delete this functionality from our products until equivalent, non-infringing technology can be licensed or developed and integrated into our current products. This effort could take significant time (during which we would be unable to continue to offer our affected products or services) and expenses and may ultimately not be successful.

#### Our use of open source software could negatively affect our ability to sell our products and subject us to possible litigation.

A portion of the technologies we use incorporates open source software, and we may incorporate open source software in the future. Such open source software is generally licensed by its authors or other third parties under open source licenses. These licenses may subject us to certain unfavorable conditions, including requirements that we offer our products and services that incorporate the open source software for no cost, that we make publicly available source code for modifications or derivative works we create based upon, incorporating, or using the open source software, or that we licenses such modifications or derivative works under the terms of the particular open source license.

Additionally, if a third-party software provider has incorporated open source software into software that we license from such provider, we could be required to disclose or provide at no cost any of our source code that incorporates or is a modification of such licensed software. If an author or any third party that distributes open source software that we use or license were to allege that we had not complied with the conditions of the applicable license, we may need to incur significant legal expenses defending against such allegations and could be subject to significant damages and enjoined from the sale of our products and services that contained the open source software. Any of the foregoing could disrupt the distribution and sale of our products and services and harm our business.

## We may need additional capital, and financing may not be available on terms acceptable to us, or at all.

We believe that our current cash and cash equivalents and anticipated cash flow from operations will be sufficient to meet our anticipated cash needs for the next 12 months. We may, however, require additional cash resources due to changed business conditions or other future developments, including any changes in our pricing policy, marketing initiatives or investments we may decide to pursue. If these resources are insufficient to satisfy our cash requirements, we may seek to obtain a credit facility or sell additional equity or debt securities. The sale of additional equity securities could result in dilution of our existing shareholders. The incurrence of indebtedness would result in increased debt service obligations and could result in operating and financing covenants that would restrict our operations. It is uncertain whether financing will be available in amounts or on terms acceptable to us, if at all.

# We may engage in acquisition and investment activities, which could require significant management attention, disrupt our business, dilute shareholder value, and adversely affect our operating results.

As part of our business strategy, we may acquire or make investments in other companies, products, or technologies along our product value chain to complement our business, enhance the features and functionality of our products, and accelerate the expansion of our platform and network of strategic partners. We may not be able to find suitable acquisition or investment candidates and we may not be able to complete acquisition and investment on favorable terms, if at all. If we do complete acquisition and investment as we expect, we may not ultimately strengthen our competitive position or achieve our goals; and any acquisition and investment we complete could be viewed negatively by users or investors. In addition, if we fail to successfully integrate such acquisitions, or the technologies associated with such acquisitions, into our company, the revenues and operating results of the combined company could be adversely affected. Acquisitions and investments are inherently risky and may not be successful, and they may disrupt our ongoing operations, divert management from their primary responsibilities, subject us to greater-than-expected liabilities and our expenses, and adversely impact our business, financial condition, operating results, and cash flows.

### Our results of operations may be subject to seasonality.

Our operating results may vary significantly from period to period due to many factors, including seasonal factors that may have an effect on the demand for our IoT products. While seasonality has not been particularly prevalent in our historical results of operations due to the rapid growth of our business, we generally expect to experience higher sales in the second and fourth quarters, primarily attributable to the major shopping festivals across online e-commerce platforms such as "618," "Singles' Day" and "Double Twelve," which are highly popular among Chinese consumers. Given the impact of this seasonality, our quarterly results of operation and financial position at the end of a particular quarter may not necessarily be representative of the results we expect at year end or in other quarters of a year. Our operating results could also suffer if we do not achieve revenues consistent with our expectations for this seasonal demand because many of our expenses are based on anticipated levels of annual revenues.

### Higher labor costs and increasing raw material prices may adversely affect our business and our profitability.

Labor costs in China have risen in recent years as a result of the enactment of new labor laws and social development. Given that substantially all of our contract manufacturers are currently located in China, rising labor costs in China will increase our personnel expenses. In addition, we have witnessed growing inflation rates in many areas of the world, and particularly in China, where we procure most of our raw materials, which adversely affects our costs of raw materials. We may not be able to pass on rising costs as a result of higher labor costs and increasing raw material prices to end consumers in the form of higher retail sale prices. Accordingly, our profitability may be adversely affected if labor costs and raw material prices continue to rise in the future.

## Certain of our directors may have conflicts of interest.

One of our directors, Mr. De Liu, is also a director of Xiaomi. This association may give rise to potential conflicts of interest, especially with regard to our business cooperation with Xiaomi. Directors of our Company are required by law to act honestly and in good faith with a view to the best of our interests and to disclose any interest that they may have in any of our projects or opportunities. In addition, we have adopted a code of ethics and an audit committee charter, both of which will become effective upon the effectiveness of the registration statement to which this prospectus is a part. Our code of ethics provides that an interested director needs to refrain from participating in any discussion among senior officers of our company relating to an interested business. Furthermore, our audit committee charter provides that most related party transactions must be pre-approved by the audit committee, a majority of which will consist of independent directors upon the effectiveness of the registration statement to which this committee charter, however, exempts the pre-approval requirement for related party transactions with Xiaomi. Mr. Liu will still be entitled to vote in our board meeting, and we cannot assure you that Mr. Liu's decision will not be impacted by any potential conflict of interest arising from his relationship with Xiaomi.

### In connection with the audit of our consolidated financial statements included in this prospectus, we and our independent registered public accounting firm identified three material weaknesses in our internal control over financial reporting. If we fail to develop and maintain an effective system of internal control over financial reporting, we may be unable to accurately report our financial results or prevent fraud.

Prior to this offering, we have been a private company with limited accounting personnel and other resources with which to address our internal control over financial reporting. In connection with the audit of our consolidated financial statements included in this prospectus, we and our independent registered public accounting firm identified three material weaknesses in our internal control over financial reporting as well as other control deficiencies. As defined in the standards established by the U.S. Public Company Accounting Oversight Board, a "material weakness" is a deficiency, or combination of deficiencies, in internal control over financial reporting, such that there is a reasonable possibility that a material misstatement of the annual or interim financial statements will not be prevented or detected on a timely basis.

The material weaknesses identified related to (i) our lack of sufficient resources regarding financial reporting and accounting personnel with understanding of U.S. GAAP, in particular, to address complex U.S. GAAP technical accounting issues, related disclosures in accordance with U.S. GAAP and financial reporting requirements set forth by the SEC, (ii) lack of comprehensive U.S. GAAP accounting policies and financial reporting procedures and (iii) lack of an effective control procedure to track and estimate warranty provision relating to our products sold to ensure accuracy.

Following the identification of the material weaknesses, we have taken measures and plan to continue to take measures to remedy the material weaknesses. See "Management's Discussion and Analysis of Financial Condition and Results of Operations—Internal Control over Financial Reporting." However, the implementation of these measures may not fully address the material weaknesses in our internal control over financial reporting, and we cannot conclude that they have been fully remedied. Our failure to correct the material weaknesses or our failure to discover and address any other control deficiencies could result in inaccuracies in our financial statements and impair our ability to comply with applicable financial reporting requirements and related regulatory filings on a timely basis. Moreover, ineffective internal control over financial reporting could significantly hinder our ability to prevent fraud.

Upon completion of this offering, we will become subject to the Sarbanes-Oxley Act of 2002. Section 404 of the Sarbanes-Oxley Act, or Section 404, requires that we include a report from management on the effectiveness of our internal control over financial reporting in our annual report on Form 20-F



beginning with our annual report for the fiscal year ending December 31, 2019. In addition, once we cease to be an "emerging growth company" as such term is defined in the JOBS Act, our independent registered public accounting firm must attest to and report on the effectiveness of our internal control over financial reporting. Our management may conclude that our internal control over financial reporting is effective, our independent registered public accounting firm, after conducting its own independent testing, may issue a report that is qualified if it is not satisfied with our internal controls or the level at which our controls are documented, designed, operated or reviewed, or if it interprets the relevant requirements differently from us. In addition, after we become a public company, our reporting obligations may place a significant strain on our management, operational and financial resources and systems for the foreseeable future. We may be unable to timely complete our evaluation testing and any required remediation.

During the course of documenting and testing our internal control procedures, in order to satisfy the requirements of Section 404, we may identify other weaknesses and deficiencies in our internal control over financial reporting. In addition, if we fail to maintain the adequacy of our internal control over financial reporting, as these standards are modified, supplemented or amended from time to time, we may not be able to conclude on an ongoing basis that we have effective internal control over financial reporting in accordance with Section 404. If we fail to achieve and maintain an effective internal control environment, we could suffer material misstatements in our financial statements and fail to meet our reporting obligations, which would likely cause investors to lose confidence in our reported financial reporting in accordance with Section 405. Additionally, ineffective internal control over financial reporting on a decline in the trading price of our ADSs. Additionally, ineffective internal control over financial reporting could expose us to increased risk of fraud or misuse of corporate assets and subject us to potential delisting from the stock exchange on which we list, regulatory investigations and civil or criminal sanctions. We may also be required to restate our financial statements for prior periods.

# We have granted, and may continue to grant, options and other types of awards under our share incentive plan, which may result in increased share-based compensation expense and have dilutive impact to you.

Our shareholders and board of directors have adopted two share incentive plans. Pursuant to these two plans, a total of 30,400,000 ordinary shares underlying the awards may be issued. As of the date of this prospectus, there are 11,240,000 ordinary shares issuable upon exercise of outstanding share options under these two plans at a weighted average price of \$0.35 per share. Competition for highly skilled personnel is often intense, and we may incur significant costs or be not successful in attracting, integrating, or retaining qualified personnel to fulfil our current or future needs. We believe the granting of share-based awards is of significant importance to our ability to attract and retain key personnel and employees, and we will continue to grant share-based compensation to employees in the future. As a result, our expenses associated with share-based compensation may increase, which may have an adverse effect on our results of operations. In addition, the granting, vesting and exercise of the awards under these share incentive plans will have dilutive effect on your shareholding in our Company.

## Our future success depends, in part, on our ability to continue to attract, motivate and retain highly skilled personnel. In particular, the growth of our ecosystem may require us to hire experienced personnel with a wide range of skills.

We have, from time to time, experienced, and we expect to continue to experience, difficulty in hiring and retaining highly skilled employees with appropriate qualifications. The loss of any key personnel, especially our founder, chairman, and chief executive officer Mr. Xiaoping Chen, could be disruptive to our operations and research and development activities, reduce our employee retention and revenues, and impair our ability to compete. In addition, if any of our senior management or key personnel joins a competing company, we may lose know-how, trade secrets, business partners and key personnel. Furthermore, perspective candidates and existing employees often consider the value of the



equity awards they receive in connection with their employment. Thus, our ability to attract or retain highly skilled employees may be adversely affected by declines in the perceived value of our equity or equity awards. Furthermore, there are no assurances that the number of shares reserved for issuance under our share incentive plans will be sufficient to grant equity awards adequate to recruit new employees and to compensate existing employees.

### We have limited insurance coverage, which could expose us to significant costs and business disruption.

Although we maintain property insurance, product liability insurance and public liability insurance, we cannot assure you that our insurance coverage is sufficient. In addition, we do not have business disruption insurance or insurance policies covering damages to our IT infrastructure or information technology systems. Any disruptions to our IT infrastructures or systems or other business disruption event could result in substantial cost to us and diversion of our resources.

### We face risks related to natural disasters, health epidemics and other acts of god, which could significantly disrupt our operations.

Our business could be adversely affected by the effects of epidemics and other acts of god. In recent years, there have been outbreaks of epidemics in China and globally. Our business operations could be disrupted if one of our employees is suspected of having H1N1 flu, avian flu or another epidemic, since it could require our employees to be quarantined and/or our offices to be disinfected. In addition, our results of operations could be adversely affected to the extent that the outbreak harms the Chinese economy in general and the IoT-enabled smart home products industry in particular.

### **Risks Related to Our Corporate Structure**

If the PRC government finds that the agreements that establish the structure for operating some of our business operations in China do not comply with PRC regulations relating to the relevant industries, or if these regulations or the interpretation of existing regulations change in the future, we could be subject to severe penalties, or be forced to relinquish our interest in those operations.

Due to PRC restrictions or prohibitions on foreign ownership of internet and other related business in China, we operate our business in China through our consolidated affiliated entities, in which we have no ownership interest. Although our provision of e-commerce services falls within the permitted category according to the Negative List (as defined elsewhere in this prospectus) that took effect on July 28, 2018, foreign investments in this business are still restricted by other qualifications and requirements under related regulations in China. Our WFOE has entered into a series of contractual arrangements with our VIEs, and their respective shareholders, which enable us to (i) exercise effective control over our VIEs, (ii) receive substantially all of the economic benefits of our VIEs, and (iii) have an exclusive option to purchase all or part of the equity interests and assets in our VIEs when and to the extent permitted by PRC law. As a result of these contractual arrangements, we have control over and are the primary beneficiary of our VIEs and hence consolidate their financial results into our consolidated financial statements under U.S. GAAP. See "Corporate History and Structure" for further details.

In the opinion of our PRC legal counsel, Han Kun Law Offices, (i) the ownership structure of our VIEs in China and our WFOE, both currently and immediately after giving effect to this offering, are not in violation of applicable PRC laws and regulations currently in effect; and (ii) the contractual arrangements between our WFOE, our VIEs and their shareholders governed by PRC law are valid, binding and enforceable, and will not result in any violation of applicable PRC laws. However, our PRC legal counsel has also advised us that there are substantial uncertainties regarding the interpretation and application of current and future PRC laws, regulations and rules. Accordingly, the PRC regulatory authorities may take a view that is contrary to the opinion of our PRC legal counsel. It is uncertain whether any new PRC laws or regulations relating to variable interest entity structures will be adopted or if

adopted, what they would provide. If we or our VIEs are found to be in violation of any existing or future PRC laws or regulations, or fail to obtain or maintain any of the required permits or approvals, the relevant PRC regulatory authorities would have broad discretion to take action in dealing with such violations or failures, including:

- levying fines or confiscating our income or the income of our PRC subsidiary or our VIEs, or imposing other requirements with which we or our VIEs may not be able to comply;
- revoking or suspending the business licenses or operating licenses of our PRC subsidiary or our VIEs;
- discontinuing or placing restrictions or onerous conditions on our operations through any transactions between our WFOE and our VIEs;
- requiring us to restructure our ownership structure or operations, including terminating the contractual arrangements with our VIEs and deregistering the equity pledges of our VIEs, which in turn would affect our ability to consolidate, derive economic interests from, or exert effective control over our VIEs;
- restricting or prohibiting our use of the proceeds of this offering to finance our business and operations in China; and
- taking other regulatory or enforcement actions that could be harmful to our business.

The imposition of any of these penalties would result in a material and adverse effect on our ability to conduct our business. In addition, it is unclear what impact the PRC government actions would have on us and on our ability to consolidate the financial results of our VIEs in our consolidated financial statements, if the PRC government authorities were to find our legal structure and contractual arrangements to be in violation of PRC laws and regulations. If the imposition of any of these government actions causes us to lose our right to direct the activities of our VIEs or our right to receive substantially all the economic benefits and residual returns from our VIEs and we are not able to restructure our ownership structure and operations in a satisfactory manner, we would no longer be able to consolidate the financial results of our VIEs in our consolidated financial statements. Either of these results, or any other significant penalties that might be imposed on us in this event, would have a material adverse effect on our financial condition and results of operations.

# We rely on contractual arrangements with our VIEs and their respective shareholders for substantially all of our business operation, which may not be as effective as direct ownership in providing operation control.

We have relied and expect to continue to rely on contractual arrangements with our VIEs and their shareholders to conduct our business. These contractual arrangements may not be as effective as direct ownership in providing us with control over our VIEs. For example, our VIEs and their shareholders could breach their contractual arrangements with us by, among other things, failing to conduct their operations in an acceptable manner or taking other actions that are detrimental to our interests.

If we had direct ownership of our VIEs, we would be able to exercise our rights as a shareholder to effect changes in the board of directors of our VIEs, which in turn could implement changes, subject to any applicable fiduciary obligations, at the management and operational level. However, under the current contractual arrangements, we rely on the performance by our VIEs and their shareholders of their obligations under the contracts to exercise control over our VIEs. However, the shareholders of our consolidated VIEs may not act in the best interests of our company or may not perform their obligations under these contracts. Such risks exist throughout the period in which we intend to operate certain portions of our business through the contractual arrangements with our VIEs. If any disputes relating to these contracts remains unresolved, we will have to enforce our rights under these contracts through the operations of PRC law and arbitration, litigation and other legal proceedings and therefore will be subject

to uncertainties in the PRC legal system. See "—Any failure by our VIEs or their shareholders to perform their obligations under our contractual arrangements with them would have a material and adverse effect on our business." Therefore, our contractual arrangements with our VIEs and their shareholders may not be as effective in ensuring our control over the relevant portion of our business operations as direct ownership would be.

### Any failure by our VIEs or their shareholders to perform their obligations under our contractual arrangements with them would have a material and adverse effect on our business.

We refer to the shareholders of our VIEs as their nominee shareholders because although they remain the holders of equity interests on record in our VIEs, pursuant to the terms of the relevant shareholder voting proxy agreements, each such shareholder has irrevocably authorized any person designated by our WFOE to exercise the rights as a shareholder of the VIEs. However, if our VIEs or their shareholders fail to perform their respective obligations under the contractual arrangements, we may have to incur substantial costs and expend additional resources to enforce such arrangements. We may also have to rely on legal remedies under PRC law, including seeking specific performance or injunctive relief, and claiming damages, which we cannot assure will be effective under PRC law. For example, if the shareholders of our VIEs refuse to transfer their equity interest in our VIEs to us or our designee if we exercise the purchase option pursuant to these contractual arrangements, or if they otherwise act in bad faith toward us, then we may have to take legal actions to compel them to perform their contractual obligations.

All of the agreements under our contractual arrangements are governed by PRC law and provide for the resolution of disputes through arbitration in China. Accordingly, these contracts would be interpreted in accordance with PRC law and any disputes would be resolved in accordance with PRC legal procedures. The legal system in the PRC is not as developed as in some other jurisdictions, such as the United States. As a result, uncertainties in the PRC legal system could limit our ability to enforce these contractual arrangements. See "—Risks Related to Doing Business in China—Uncertainties with respect to the PRC legal system and changes in laws and regulations in China could adversely affect us." Meanwhile, there are very few precedents and little formal guidance as to how contractual arrangements in the context of a VIE should be interpreted or enforced under PRC law. There remain significant uncertainties regarding the ultimate outcome of such arbitration should legal action become necessary. In addition, under PRC law, rulings by arbitrators are final, which means parties cannot appeal the arbitration awards within a prescribed time limit, the prevailing parties may only enforce the arbitration awards in PRC courts through arbitration award recognition proceedings, which would require additional expenses and delay. In the event we are unable to enforce these contractual arrangements, or if we suffer significant delays or other obstacles in the process of enforcing these contractual arrangements, we may not be able to exert effective control over our VIEs, and our ability to conduct our business may be negatively affected.

# Contractual arrangements in relation to our VIEs may be subject to scrutiny by the PRC tax authorities and they may determine that we or our VIEs owe additional taxes, which could negatively affect our financial condition and the value of your investment.

Under applicable PRC laws and regulations, arrangements and transactions among related parties may be subject to audit or challenge by the PRC tax authorities. We could face material and adverse tax consequences if the PRC tax authorities determine that the VIE contractual arrangements were not entered into on an arm's length basis in such a way as to result in an impermissible reduction in taxes under applicable PRC laws, rules and regulations, and adjust the income of our VIEs in the form of a transfer pricing adjustment. A transfer pricing adjustment could, among other things, result in a reduction of expense deductions recorded by our VIEs for PRC tax purposes, which could in turn increase its tax liabilities without reducing our WFOE's tax expenses. In addition, the PRC tax authorities may impose late payment fees and other penalties on our VIEs for the adjusted but unpaid taxes according to the

applicable regulations. Our financial position could be materially and adversely affected if our VIEs' tax liabilities increase or if it is required to pay late payment fees and other penalties.

### The shareholders of our VIEs may have potential conflicts of interest with us, which may materially and adversely affect our business and financial condition.

Shareholders of our VIEs may have potential conflicts of interest with us. For instance, Mr. Xiaoping Chen, our founder, chairman of our board of directors, and chief executive officer, holds 60% of equity interests in both of our VIEs. The remaining 40% is held by affiliates or employees of certain of our principal shareholders, Red Better Limited and Shunwei Talent Limited. Conflicts of interests may arise between their roles in our Company or in our principal shareholders and their positions as nominal shareholders of our VIEs. These shareholders of our VIEs may breach, or cause our VIEs to breach, or refuse to renew, the existing contractual arrangements we have with them and our VIEs, which would have a material and adverse effect on our ability to effectively control our VIEs and receive economic benefits from them. For example, the shareholders may be able to cause our agreements with our VIEs to be performed in a manner adverse to us by, among other things, failing to remit payments due under the contractual arrangements to us on a timely basis. We cannot assure you that when conflicts of interest arise the shareholder will act in the best interests of our company or such conflicts will be resolved in our favor.

Currently, we do not have any arrangements to address potential conflicts of interest between these shareholders and our company, except that we could exercise our purchase option under the exclusive option agreements with these shareholders to request them to transfer all of their equity interests in the VIE to a PRC entity or individual designated by us, to the extent permitted by PRC law. Two nominee shareholders of our VIEs, namely Mr. Xiaoping Chen and Mr. De Liu, are also our directors. We rely on them to abide by the laws of the Cayman Islands, which provide that directors owe a fiduciary duty to the company that requires them to act in good faith and in what they believe to be the best interests of the company and not to use their position for personal gains. If we cannot resolve any conflict of interest or dispute between us and the shareholders of our VIEs, we would have to rely on legal proceedings, which could result in disruption of our business and subject us to substantial uncertainty as to the outcome of any such legal proceedings.

The shareholders of our VIEs may be involved in personal disputes with third parties or other incidents that may have an adverse effect on their respective equity interests in our VIEs and the validity or enforceability of our contractual arrangements with our VIEs and their shareholders. For example, in the event that any of the shareholders of our VIEs divorces his or her spouse, the spouse may claim that the equity interest of our VIEs held by such shareholder is part of their community property and should be divided between such shareholder and his or her spouse. If such claim is supported by the court, the relevant equity interest may be obtained by the shareholder's spouse or any third party who is not subject to obligations under our contractual arrangements, which could result in a loss of our effective control over the VIEs. Similarly, if any of the equity interests of our VIEs is inherited by a third party on whom the current contractual arrangements are not binding, we could lose our control over the VIEs or have to maintain such control by incurring unpredictable costs, which could cause significant disruption to our business and operations.

Although under our current contractual arrangements, the spouse of Mr. Chen has executed spousal consent letters, under which she agrees that she will not take any actions or raise any claims to interfere with the performance by her spouse of the obligations under these contractual arrangements, including claiming community property ownership on the equity interest, and renounce any and all right and interest related to the equity interest that she may be entitled to under applicable laws. We cannot assure you that these undertakings and arrangements will be complied with or effectively enforced. In the event that any of them is breached or becomes unenforceable and leads to legal proceedings, it could disrupt our business, distract our management's attention and subject us to substantial uncertainties as to the outcome of any such legal proceedings.

We may rely on dividends paid by our PRC subsidiary to fund any cash and financing requirements we may have. Any limitation on the ability of our PRC subsidiary to pay dividends to us could have a material adverse effect on our ability to conduct our business and to pay dividends to holders of the ADSs and our ordinary shares.

We are a holding company, and we may rely on dividends to be paid by our wholly-owned PRC subsidiary for our cash and financing requirements, including the funds necessary to pay dividends and other cash distributions to the holders of the ADSs and our ordinary shares and service any debt we may incur. If our wholly owned PRC subsidiary incurs debt on its own behalf in the future, the instruments governing the debt may restrict its ability to pay dividends or make other distributions to us.

Under PRC laws and regulations, wholly foreign-owned enterprises in the PRC, such as our WFOE, may pay dividends only out of its accumulated profits as determined in accordance with PRC accounting standards and regulations. In addition, a wholly foreign-owned enterprise is required to set aside at least 10% of its after-tax profits each year, after making up previous years' accumulated losses, if any, to fund certain statutory reserve funds, until the aggregate amount of such a fund reaches 50% of its registered capital. At the discretion of the board of directors of the wholly foreign-owned enterprise, it may allocate a portion of its after-tax profits based on PRC accounting standards to staff welfare and bonus funds. These reserve funds and staff welfare and bonus funds are not distributable as cash dividends. Any limitation on the ability of our wholly-owned PRC subsidiary to pay dividends or make other distributions to us could materially and adversely limit our ability to grow, make investments or acquisitions that could be beneficial to our business, pay dividends, or otherwise fund and conduct our business.

## We may lose the ability to use and enjoy assets held by our VIEs that are material to the operation of certain portion of our business if the VIEs go bankrupt or becomes subject to a dissolution or liquidation proceeding.

Our VIEs and their subsidiaries hold substantially all of our assets, some of which are material to the operation of our business. If our VIEs go bankrupt and all or part of their assets become subject to liens or rights of third-party creditors, we may be unable to continue some or all of our business activities, which could materially and adversely affect our business, financial condition and results of operations. Under the contractual arrangements, our VIEs may not, in any manner, sell, transfer, mortgage or dispose of any of their material assets outside the ordinary course of operation or equity interests in the business operation without our prior consent. If our VIEs undergo voluntary or involuntary liquidation proceedings, independent third-party creditors may claim rights to some or all of these assets, thereby hindering our ability to operate our business, which could materially and adversely affect our business, financial conditions.

# If the chops of our PRC subsidiary and our VIEs are not kept safely, are stolen or are used by unauthorized persons or for unauthorized purposes, the corporate governance of these entities could be severely and adversely compromised.

In China, a company chop or seal serves as the legal representation of the company towards third parties even when unaccompanied by a signature. Each legally registered company in China is required to maintain a company chop, which must be registered with the local Public Security Bureau. In addition to this mandatory company chop, companies may have several other chops which can be used for specific purposes. The chops of our PRC subsidiary and VIEs are generally held securely by personnel designated or approved by us in accordance with our internal control procedures. To the extent those chops are not kept safely, are stolen or are used by unauthorized persons or for unauthorized purposes, the corporate governance of these entities could be severely and adversely compromised and those corporate entities may be bound to abide by the terms of any documents so chopped, even if they were chopped by an individual who lacked the requisite power and authority to do so. In addition, if the chops are misused by unauthorized persons, we could experience disruption to our normal business operations. We may have to take corporate or legal action, which could involve significant time and resources to resolve while distracting management from our operations.

## **Risks Related to Doing Business in China**

### Uncertainties with respect to the PRC legal system and changes in laws and regulations in China could adversely affect us.

We conduct our business primarily through our PRC subsidiary and consolidated VIEs in China. Our operations in China are governed by PRC laws and regulations. Our PRC subsidiary is subject to laws and regulations applicable to foreign investment in China. The PRC legal system is a civil law system based on written statutes. Unlike the common law system, prior court decisions under the civil law system may be cited for reference but have limited precedential value. In addition, any new or changes in PRC laws and regulations related to foreign investment in China could affect the business environment and our ability to operate our business in China. For example, the MOFCOM published a discussion draft of the proposed Foreign Investment Law on January 19, 2015, aiming to, upon its enactment, replace the trio of existing laws regulating foreign investment in China, together with their implementation rules and ancillary regulations. The draft Foreign Investment Law embodies an expected PRC regulatory trend to rationalize its foreign investment regulatory regime in line with prevailing international practice and the legislative efforts to unify the corporate legal requirements for both foreign and domestic investments. Substantial uncertainties exist with respect to its enactment timetable, interpretation and implementation. The draft Foreign Investment Law may materially impact the viability of our current corporate structure, corporate governance and business operations in many aspects. Among other things, the draft Foreign Investment Law purports to introduce the principle of "actual control" in determining whether a company is considered a foreign invested enterprise, or an FIE. The draft Foreign Investment Law specifically provides that entities established in China but "controlled" by foreign investors will be treated as FIEs, whereas an entity organized in a foreign jurisdiction but cleared by the MOFCOM as "controlled" by PRC entities and/or citizens, would nonetheless be treated as a PRC domestic entity.

The VIE structure has been adopted by many PRC-based companies, including us, to conduct business in the industries that are currently subject to foreign investment restrictions in China. Under the draft Foreign Investment Law, a VIE that is controlled via contractual arrangements would also be deemed as an FIE, if it is ultimately "controlled" by foreign investors. If the business operation of such VIE falls within the industry catalogue of special management measures, or the Negative List, amended by the Ministry of Commerce and the National Development and Reform Commission in the future, the existing VIE structure may be scrutinized and subject to foreign investment restrictions and approval from the MOFCOM and other supervising authorities such as the MIIT.

However, there are significant uncertainties as to how the control status of our consolidated VIEs would be determined under the enacted version of the Foreign Investment Law. In addition, it is uncertain whether any of the businesses that we currently operate or plan to operate in the future through our consolidated VIEs would be on the Negative List and therefore be subject to any foreign investment restrictions or prohibitions.

In addition, our corporate governance practice may be materially impacted and our compliance costs could increase if we were not considered as ultimately controlled by PRC domestic investors under the Foreign Investment Law, if enacted as currently proposed. For instance, the draft Foreign Investment Law as proposed purports to impose stringent ad hoc and periodic information reporting requirements on foreign investors and the applicable FIEs.

From time to time, we may have to resort to administrative and court proceedings to enforce our legal rights. Any administrative and court proceedings in China may be protracted, resulting in substantial costs and diversion of resources and management attention. Since PRC administrative and court authorities have significant discretion in interpreting and implementing statutory provisions and contractual terms, it may be more difficult to evaluate the outcome of administrative and court proceedings and the level of legal protection we enjoy than in more developed legal systems. These uncertainties may impede our



ability to enforce the contracts we have entered into and could materially and adversely affect our business and results of operations.

Furthermore, the PRC legal system is based in part on government policies and internal rules, some of which are not published on a timely basis or at all and may have retroactive effect. As a result, we may not be aware of our violation of any of these policies and rules until sometime after the violation. Such unpredictability towards our contractual, property and procedural rights could adversely affect our business and impede our ability to continue our operations.

### Changes in China's economic, political or social conditions or government policies could have a material adverse effect on our business and operations.

Substantially all of our assets and operations are located in China. Accordingly, our business, financial condition, results of operations and prospects may be influenced to a significant degree by political, economic and social conditions in China generally. The Chinese economy differs from the economies of most developed countries in many respects, including the level of government involvement, level of development, growth rate, control of foreign exchange and allocation of resources. Although the Chinese government has implemented measures emphasizing the utilization of market forces for economic reform, the reduction of state ownership of productive assets, and the establishment of improved corporate governance in business enterprises, a substantial portion of productive assets in China is still owned by the government. In addition, the Chinese government continues to play a significant role in regulating industry development by imposing industrial policies. The Chinese government also exercises significant control over China's economic growth through allocating resources, controlling payment of foreign currency-denominated obligations, setting monetary policy, and providing preferential treatment to particular industries or companies.

While the Chinese economy has experienced significant growth over the past decades, growth has been uneven, both geographically and among various sectors of the economy, and the rate of growth has been slowing since 2012. Any adverse changes in economic conditions in China, in the policies of the Chinese government or in the laws and regulations in China could have a material adverse effect on the overall economic growth of China. Such developments could adversely affect our business and operating results, lead to reduction in demand for our services and adversely affect our competitive position. The Chinese government has implemented various measures to encourage economic growth and guide the allocation of resources. Some of these measures may benefit the overall Chinese economy, but may have a negative effect on us. For example, our financial condition and results of operations may be adversely affected by government has implemented various over capital investments or changes in tax regulations. In addition, in the past the Chinese government has implemented certain measures, including interest rate adjustment, to control the pace of economic growth. These measures may cause decreased economic activity in China, which may adversely affect our business and operating results.

## We may be adversely affected by the complexity, uncertainties and changes in PRC regulation of internet-related businesses and companies, and any lack of requisite approvals, licenses or permits applicable to our business may have a material adverse effect on our business and results of operations.

The PRC government extensively regulates the internet industry, including foreign ownership of, and the licensing and permit requirements pertaining to, companies in the internet industry. These internet-related laws and regulations are relatively new and evolving, and their interpretation and enforcement involve significant uncertainties. As a result, in certain circumstances it may be difficult to determine what actions or omissions may be deemed to be in violation of applicable laws and regulations.

The evolving PRC regulatory system for the internet industry may lead to the establishment of new regulatory agencies. For example, in May 2011, the State Council announced the establishment of a new department, Cyberspace Administration of China (with the involvement of the State Council Information

Office, the MIIT, and the Ministry of Public Security). The primary role of this agency is to facilitate the policy-making and legislative development in this field, to direct and coordinate with the relevant departments in connection with online content administration and to deal with cross-ministry regulatory matters in relation to the internet industry.

The interpretation and application of existing PRC laws, regulations and policies and possible new laws, regulations or policies relating to the internet industry have created substantial uncertainties regarding the legality of existing and future foreign investments in, and the businesses and activities of, internet businesses in China, including our business. We cannot assure you that we have obtained all the permits or licenses required for conducting our business in China or will be able to maintain our existing licenses or obtain new ones. If the PRC government considers that we were operating without the proper approvals, licenses or permits or promulgates new laws and regulations that require additional approvals or licenses or imposes additional restrictions on the operation of any part of our business, it has the power, among other things, to levy fines, confiscate our income, revoke our business licenses, and require us to discontinue our relevant business or impose restrictions on the affected portion of our business. Any of these actions by the PRC government may have a material adverse effect on our business and results of operations.

### You may experience difficulties in effecting service of legal process, enforcing foreign judgments or bringing actions in China against us or our management based on foreign laws.

We are an exempted company incorporated under the laws of the Cayman Islands, we conduct substantially all of our operations in China and substantially all of our assets are located in China. In addition, all our senior executive officers reside within China for a significant portion of the time and all are PRC nationals. As a result, it may be difficult for you to effect service of process upon us or those persons inside mainland China. It may also be difficult for you to enforce in U.S. courts judgments obtained in U.S. courts based on the civil liability provisions of the U.S. federal securities laws against us and our officers and directors, none of whom currently reside in the United States and whose assets are located outside the United States. In addition, there is uncertainty as to whether the courts of the Cayman Islands or the PRC would recognize or enforce judgments of U.S. courts against us or such persons predicated upon the civil liability provisions of the securities laws of the United States or any state.

The recognition and enforcement of foreign judgments are provided for under the PRC Civil Procedures Law. PRC courts may recognize and enforce foreign judgments in accordance with the requirements of the PRC Civil Procedures Law based either on treaties between China and the country where the judgment is made or on principles of reciprocity between jurisdictions. China does not have any treaties or other forms of reciprocity with the United States that provide for the reciprocal recognition and enforcement of foreign judgments. In addition, according to the PRC Civil Procedures Law, the PRC courts will not enforce a foreign judgment against us or our directors and officers if they decide that the judgment violates the basic principles of PRC laws or national sovereignty, security or public interest. As a result, it is uncertain whether and on what basis a PRC court would enforce a judgment rendered by a court in the United States.

## If we are classified as a PRC resident enterprise for PRC income tax purposes, such classification could result in unfavorable tax consequences to us and our non-PRC shareholders or ADS holders.

Under the PRC Enterprise Income Tax Law and its implementation rules, an enterprise established outside of the PRC with a "de facto management body" within the PRC is considered a "resident enterprise" and will be subject to the enterprise income tax on its global income at the rate of 25%. The implementation rules define the term "de facto management body" as the body that exercises full and substantial control over and overall and substantial management of the business, productions, personnel, accounts and properties of an enterprise. In 2009, the State Administration of Taxation, or SAT, issued a circular, known as SAT Circular 82, which provides certain specific criteria for determining whether the

"de facto management body" of a PRC-controlled enterprise that is incorporated offshore is located in China. Although this circular only applies to offshore enterprises controlled by PRC enterprises or PRC enterprise groups, not those controlled by PRC individuals or foreigners, the criteria set forth in the circular may reflect the SAT's general position on how the "de facto management body" test should be applied in determining the tax resident status of all offshore enterprises. According to SAT Circular 82, an offshore incorporated enterprise controlled by a PRC enterprise or a PRC enterprise group will be regarded as a PRC tax resident by virtue of having its "de facto management body" in China and will be subject to PRC enterprise income tax on its global income only if all of the following conditions are met: (i) the primary location where senior management personnel and departments that are responsible for the day-to-day operational management is in the PRC; (ii) decisions relating to the enterprise's financial and human resource matters are made or are subject to approval by organizations or personnel in the PRC; (iii) the enterprise's primary assets, accounting books and records, company seals, and board and shareholder resolutions, are located or maintained in the PRC; and (iv) at least 50% of voting board members or senior executives habitually reside in the PRC.

We believe that we are not a PRC resident enterprise for PRC tax purposes. See "Regulations—Regulation on Tax—PRC enterprise income tax." However, the tax resident status of an enterprise is subject to determination by the PRC tax authorities and uncertainties remain with respect to the interpretation of the term "de facto management body." If the PRC tax authorities determine that we are a PRC resident enterprise for enterprise income tax purposes, we may be required to withhold a 10% withholding tax, unless a reduced rate is available under an applicable tax treaty, from dividends we pay to our shareholders that are non-resident enterprises, including the holders of our ADSs. In addition, non-resident enterprise shareholders (including our ADS holders) may be subject to PRC tax on gains realized on the sale or other disposition of ADSs or ordinary shares, if such income is treated as sourced from within the PRC. Furthermore, if we are deemed a PRC resident enterprise, dividends payable to our non-PRC individual shareholders (including our ADS holders) and any gain realized on the transfer of ADSs or ordinary shares by such shareholders may be subject to PRC tax at a rate of 20% unless a reduced rate is available under an applicable tax treaty. It is unclear whether non-PRC shareholders of our company would be able to claim the benefits of any tax treaties between their country of tax residence and the PRC in the event that we are treated as a PRC resident enterprise. Any such tax may reduce the returns on your investment in the ADSs or ordinary shares.

### We face uncertainty with respect to indirect transfers of equity interests in PRC resident enterprises by their non-PRC holding companies.

On February 3, 2015, the SAT issued a Public Notice Regarding Certain Corporate Income Tax Matters on Indirect Transfer of Properties by Non-Tax Resident Enterprises, or SAT Public Notice 7. SAT Public Notice 7 has introduced a new tax regime that is significantly different from the previous one under former SAT Circular 698 (which was repealed by the Announcement of the State Administration of Taxation on Matters Concerning Withholding of Income Tax of Non-resident Enterprises at Source by SAT). SAT Public Notice 7 extends its tax jurisdiction to not only Indirect Transfers set forth under former SAT Circular 698 but also transactions involving transfer of other taxable assets through offshore transfer of a foreign intermediate holding company. In addition, SAT Public Notice 7 provides clearer criteria than former SAT Circular 698 for assessment of reasonable commercial purposes and has introduced safe harbors for internal group restructurings and the purchase and sale of equity of a same listed foreign enterprise by a non-resident enterprise through a public securities market. SAT Public Notice 7 also brings challenges to both foreign transfere (or other person who is obligated to pay for the transfer) of taxable assets. Where a non-resident enterprise transfers taxable assets indirectly by disposing of the equity interests of an overseas holding company, which is an Indirect Transfer, the non-resident enterprise, being the transferor, or the transferee, or the PRC entity that directly owns the taxable assets, may report such Indirect Transfer to the relevant tax authority. Using a "substance over form" principle, the PRC tax authority may disregard the existence of the overseas holding company if it lacks a reasonable

commercial purpose and was established for the purpose of reducing, avoiding or deferring PRC tax. As a result, gains derived from such Indirect Transfer may be subject to PRC enterprise income tax, and the transferee or other person who is obligated to pay for the transfer is obligated to withhold the applicable taxes, currently at a rate of 10% for the transfer of equity interests in a PRC resident enterprise. Both the transferor and the transferee may be subject to penalties under PRC tax laws if the transferee fails to withhold the taxes and the transferor fails to pay the taxes.

On October 17, 2017, SAT issued a Public Notice of SAT on Issues Concerning the Withholding of Non-resident Enterprise Income Tax at Source, or SAT Public Notice 37, which, among others, repealed the Circular 698 on December 1, 2017. SAT Public Notice 37 further details and clarifies the tax withholding methods in respect of income of non-resident enterprises under Circular 698. And certain rules stipulated in SAT Public Notice 7 are replaced by SAT Public Notice 37. Where the non-resident enterprise fails to declare the tax payable pursuant to Article 39 of the Enterprise Income Tax Law, the tax authority may order it to pay the tax due within required time limits, and the non-resident enterprise shall declare and pay the tax payable within such time limits specified by the tax authority; however, if the non-resident enterprise voluntarily declares and pays the tax payable before the tax authority orders it to do so within required time limits, it shall be deemed that such enterprise has paid the tax in time.

We face uncertainties as to the reporting and other implications of certain past and future transactions where PRC taxable assets are involved, such as offshore restructuring, sale of the shares in our offshore subsidiaries and investments. Our company may be subject to filing obligations or taxed if our company is transferor in such transactions, and may be subject to withholding obligations if our company is transfere in such transactions, under SAT Public Notice 7 and SAT Public Notice 37. For transfer of shares in our company by investors who are non-PRC resident enterprises, our PRC subsidiary may be requested to assist in the filing under SAT Public Notice 7 and SAT Public Notice 37. As a result, we may be required to expend valuable resources to comply with SAT Public Notice 7 and SAT Public Notice 7 and SAT Public Notice 37. As a result, we may be required to expend valuable resources to comply with SAT Public Notice 7 and SAT Public Notice 7 and SAT Public Notice 37. As a result, we may be required to expend valuable resources to comply with SAT Public Notice 7 and SAT Public Notice 30 or to request the relevant transferors from whom we purchase taxable assets to comply with these circulars, or to establish that our company should not be taxed under these circulars, which may have a material adverse effect on our financial condition and results of operations.

# If our preferential tax treatments are revoked, become unavailable or if the calculation of our tax liability is successfully challenged by the PRC tax authorities, we may be required to pay tax, interest and penalties in excess of our tax provisions, and our results of operations could be materially and adversely affected.

The PRC government has provided various tax incentives to our VIE entity—Foshan Viomi in China. These incentives include reduced enterprise income tax rates. For example, under the Enterprise Income Tax Law and its implementation rules, the statutory enterprise income tax rate is 25%. However, enterprises which obtained a new software enterprise certification were entitled to an exemption of enterprise income tax for the first two years and a 50% reduction of enterprise income tax for the subsequent three years, commencing from the first profit-making year. In addition, the income tax of an enterprise that has been determined to be a high and new technology enterprise can be reduced to a preferential rate of 15%. Foshan Viomi has obtained High and New Technology Enterprise status since November 31, 2016 and is thus eligible to enjoy a preferential tax rate of 15% for the periods presented, to the extent it has taxable income under the PRC Enterprise Income Tax Law. Any increase in the enterprise income tax rate applicable to our PRC subsidiary or VIE in China, or any discontinuation or retroactive or future reduction of any of the preferential tax treatments currently enjoyed by our PRC subsidiary or VIE in China, could adversely affect our business, financial condition and results of operations. In addition, in the ordinary course of our business, we are subject to complex income tax and other tax regulations and significant judgment is required in the determination of a provision for income taxes. Although we believe our tax provisions are reasonable, if the PRC tax authorities successfully challenge our position and we are required to pay tax, interest and penalties in excess of our tax provisions, our financial condition and results of operations would be materially and adversely affected.

### Certain PRC regulations may make it more difficult for us to pursue growth through acquisitions.

Among other things, the Regulations on Mergers and Acquisitions of Domestic Enterprises by Foreign Investors, or the M&A Rules, adopted by six PRC regulatory agencies in 2006 and amended by Ministry of Commerce in 2009, established additional procedures and requirements that could make merger and acquisition activities by foreign investors more time-consuming and complex. Such regulation requires, among other things, that the MOFCOM be notified in advance of any change-of-control transaction in which a foreign investor acquires control of a PRC domestic enterprise or a foreign company with substantial PRC operations, if certain thresholds under the Provisions on Thresholds for Prior Notification of Concentrations of Undertakings, issued by the State Council in 2008, were triggered. Moreover, the Anti-Monopoly Law promulgated by the Standing Committee of the NPC which became effective in 2008 requires that transactions which are deemed concentrations and involve parties with specified turnover thresholds must be cleared by the MOFCOM before they can be completed. In addition, PRC national security review rules which became effective in September 2011 require acquisitions by foreign investors of PRC companies engaged in military related or certain other industries that are crucial to national security be subject to security review before consummation of any such acquisition. We may pursue potential strategic acquisitions that are complementary to our business and operations. Complying with the requirements of these regulations to complete such transactions could be time-consuming, and any required approval processes, including obtaining approval or clearance from the MOFCOM, may delay or inhibit our ability to complete such transactions, which could affect our ability to expand our business or maintain our market share.

# The approval of the China Securities Regulatory Commission may be required in connection with this offering, and, if required, we cannot predict whether we will be able to obtain such approval.

The Regulations on Mergers and Acquisitions of Domestic Companies by Foreign Investors, or the M&A Rules, adopted by the Ministry of Commerce requires an overseas special purpose vehicle formed for listing purposes through acquisitions of PRC domestic companies and controlled by PRC companies or individuals to obtain the approval of the CSRC prior to the listing and trading of such special purpose vehicle's securities on an overseas stock exchange. However, the application of the M&A Rules remains unclear. Currently, there is no consensus among leading PRC law firms regarding the scope and applicability of the CSRC approval requirement.

Our PRC legal counsel has advised us based on their understanding of the current PRC laws, rules and regulations that the CSRC's approval may not be required for the listing and trading of our ADSs on [NYSE/Nasdaq] in the context of this offering, given that: (i) our PRC subsidiary was incorporated as wholly foreign-owned enterprises by means of direct investment rather than by merger or acquisition of equity interest or assets of a PRC domestic company owned by PRC companies or individuals as defined under the M&A Rules that are our beneficial owners; and (ii) no provision in the M&A Rules clearly classifies contractual arrangements as a type of transaction subject to the M&A Rules.

However, our PRC legal counsel has further advised us that there remains some uncertainty as to how the M&A Rules will be interpreted or implemented in the context of an overseas offering and its opinions summarized above are subject to any new laws, rules and regulations or detailed implementations and interpretations in any form relating to the M&A Rules. We cannot assure you that relevant PRC government agencies, including the CSRC, would reach the same conclusion as we do. If it is determined that CSRC approval is required for this offering, we may face sanctions by the CSRC or other PRC regulatory agencies for failure to seek CSRC approval for this offering. These sanctions may include fines and penalties on our operations in the PRC, limitations on our operating privileges in the PRC, delays in or restrictions on the repatriation of the proceeds from this offering into the PRC, restrictions on or prohibition of the payments or remittance of dividends by our China subsidiary, or other actions that could have a material and adverse effect on our business, financial condition, results of operations, reputation and prospects, as well as the trading price of our ADSs. The CSRC or other PRC regulatory agencies may

also take actions requiring us, or making it advisable for us, to halt this offering before the settlement and delivery of the ADSs that we are offering. Consequently, if you engage in market trading or other activities in anticipation of and prior to the settlement and delivery of the ADSs we are offering, you would be doing so at the risk that the settlement and delivery may not occur.

# PRC regulations relating to the establishment of offshore special purpose companies by PRC residents may subject our PRC resident beneficial owners or our PRC subsidiary to liability or penalties, limit our ability to inject capital into our PRC subsidiary, limit our PRC subsidiary' ability to increase their registered capital or distribute profits to us, or may otherwise adversely affect us.

In July 2014, SAFE promulgated the Circular on Relevant Issues Concerning Foreign Exchange Control on Domestic Residents' Offshore Investment and Financing and Roundtrip Investment Through Special Purpose Vehicles, or SAFE Circular 37, to replace the Notice on Relevant Issues Concerning Foreign Exchange Administration for Domestic Residents' Financing and Roundtrip Investment Through Offshore Special Purpose Vehicles, or SAFE Circular 75, which ceased to be effective upon the promulgation of SAFE Circular 37. SAFE Circular 37 requires PRC residents (including PRC individuals and PRC corporate entities as well as foreign individuals that are deemed as PRC residents for foreign exchange administration purpose) to register with SAFE or its local branches in connection with their direct or indirect offshore investment activities. SAFE Circular 37 is applicable to our shareholders who are PRC residents and may be applicable to any offshore acquisitions that we make in the future.

Under SAFE Circular 37, PRC residents who make, or have prior to the implementation of SAFE Circular 37 made, direct or indirect investments in offshore special purpose vehicles, or SPVs, will be required to register such investments with SAFE or its local branches. In addition, any PRC resident who is a direct or indirect shareholder of an SPV, is required to update its filed registration with the local branch of SAFE with respect to that SPV, to reflect any material change. Moreover, any subsidiary of such SPV in China is required to urge the PRC resident shareholders to update their registration with the local branch of SAFE. If any PRC shareholder of such SPV fails to make the required registration or to update the previously filed registration, the subsidiary of such SPV in China may be prohibited from distributing its profits or the proceeds from any capital reduction, share transfer or liquidation to the SPV, and the SPV may also be prohibited from making additional capital contributions into its subsidiary in China. On February 13, 2015, SAFE promulgated a Notice on Further Simplifying and Improving Foreign Exchange Administration Policy on Direct Investment, or SAFE Notice 13, which became effective on June 1, 2015. Under SAFE Notice 13, applications for foreign exchange registration of inbound foreign direct investments, including those required under SAFE. Circular 37, will be filed with qualified banks instead of SAFE. The qualified banks will directly examine the applications and accept registrations under the supervision of SAFE.

We have requested PRC residents who we know hold direct or indirect interest in our company to make the necessary applications, filings and registrations as required under SAFE Circular 37. However, we may not be informed of the identities of all the PRC residents holding direct or indirect interest in our company, and we cannot provide any assurance that all these PRC residents will comply with SAFE Circular No. 37 or the subsequent implementation rules to complete the applicable registrations. The failure or inability of our PRC resident shareholders to comply with the registration procedures set forth in these regulations may subject us to fines and legal sanctions, restrict our cross-border investment activities, limit the ability of our wholly foreign-owned subsidiary in China to distribute dividends and the proceeds from any reduction in capital, share transfer or liquidation to us, and we may also be prohibited from injecting additional capital into the subsidiary. Moreover, failure to comply with the various foreign exchange registration requirements described above could result in liability under PRC law for circumventing applicable foreign exchange restrictions. As a result, our business operations and our ability to distribute profits to you could be materially and adversely affected.

Furthermore, as these foreign exchange regulations are still relatively new and their interpretation and implementation has been constantly evolving, it is unclear how these regulations, and any future regulation concerning offshore or cross-border transactions, will be interpreted, amended and implemented by the relevant government authorities. For example, we may be subject to a more stringent review and approval process with respect to our foreign exchange activities, such as remittance of dividends and foreign-currency-denominated borrowings, which may adversely affect our financial condition and results of operations. In addition, if we decide to acquire a PRC domestic company, we cannot assure you that we or the owners of such company, as the case may be, will be able to obtain the necessary approvals or complete the necessary filings and registrations required by the foreign exchange regulations. This may restrict our ability to implement our acquisition strategy and could adversely affect our business and prospects.

# Any failure to comply with PRC regulations regarding the registration requirements for employee stock incentive plans may subject the PRC plan participants or us to fines and other legal or administrative sanctions.

In February 2012, SAFE promulgated the Notices on Issues Concerning the Foreign Exchange Administration for Domestic Individuals Participating in Stock Incentive Plan of Overseas Publicly Listed Company, replacing earlier rules promulgated in 2007. Pursuant to these rules, PRC citizens and non-PRC citizens who reside in China for a continuous period of not less than one year who participate in any stock incentive plan of an overseas publicly listed company, subject to a few exceptions, are required to register with SAFE through a domestic qualified agent, which could be the PRC subsidiary of such overseas-listed company, and complete certain other procedures. In addition, an overseas-entrusted institution must be retained to handle matters in connection with the exercise or sale of stock options and the purchase or sale of shares and interests. We and our executive officers and other employees who are PRC citizens or who reside in the PRC for a continuous period of not less than one year and who have been granted options will be subject to these regulations when our company becomes an overseas-listed company upon the completion of this offering. Failure to complete SAFE registrations may subject them to fines of up to RMB300,000 for entities and up to RMB50,000 for individuals, and legal sanctions and may also limit our additional incentive plans for our directors, executive officers and employees under PRC law. See "Regulations—Regulation on Employee Share Incentive Plan of Overseas Publicly Listed Company."

### Failure to make adequate contributions to various government-sponsored employee benefits plans as required by PRC regulations may subject us to penalties.

Companies operating in China are required to participate in various government-sponsored employee benefit plans, including certain social insurance, housing funds and other welfare-oriented payment obligations, and contribute to the plans in amounts equal to certain percentages of salaries, including bonuses and allowances, of employees up to a maximum amount specified by the local government from time to time at locations where our employees are based. The requirements of employee benefit plans have not been implemented consistently by the local governments in China given the different levels of economic development in different locations. We did not pay, or were not able to pay, certain social insurance or housing fund contributions for all of our employees and the amount we paid was lower than the requirements of regulations. If we are determined by local authorities to fail to make adequate contributions to any employee benefits as required by relevant PRC regulations, we may face late fees or fines in relation to the underpaid employee benefits which may adversely affect our financial condition and results of operations.

### We face certain risks relating to the real properties that we lease.

We lease real properties from third parties primarily for our office use in China, and none of our eight lease agreements for these properties has been registered with the PRC governmental authorities as

required by PRC law. Although the failure to do so does not in itself invalidate the leases, we may be ordered by the PRC government authorities to rectify such noncompliance and, if such noncompliance were not rectified within a given period of time, we may be subject to fines imposed by PRC government authorities ranging from RMB1,000 and RMB10,000 for each lease agreement that has not been registered with the relevant PRC governmental authorities.

The ownership certificates or other similar proof of three of our leased properties have not been provided to us by the relevant lessors. Therefore, we cannot assure you that such lessors are entitled to lease the relevant real properties to us. If the lessors are not entitled to lease the real properties to us and the owners of such real properties decline to ratify the lease agreements between us and the respective lessors, we may not be able to enforce our rights to lease such properties under the respective lease agreements against the owners. As of the date of this prospectus, we are not aware of any claim or challenge brought by any third parties concerning the use of our leased properties without obtaining proper ownership proof. If our lease agreements are claimed as null and void by third parties who are the real owners of such leased real properties, we could be required to vacate the properties, in the event of which we could only initiate the claim against the lessors under the relevant lease agreements for indemnities for their breach of the relevant leasing agreements. We cannot assure you that suitable alternative locations are readily available on commercially reasonable terms, or at all, and if we are unable to relocate our officers in a timely manner, our operations may be interrupted.

# PRC regulation of loans to and direct investment in PRC entities by offshore holding companies and governmental control of currency conversion may delay or prevent us from using the proceeds of this offering to make loans or additional capital contributions to our PRC subsidiary, which could materially and adversely affect our liquidity and our ability to fund and expand our business.

We are an offshore holding company conducting our operations in China through our PRC subsidiary and VIEs. We may make loans to our PRC subsidiary and VIEs subject to the approval or registration from governmental authorities and limitation of amount, or we may make additional capital contributions to our wholly foreign-owned subsidiary in China. Any loans to our wholly foreign-owned subsidiary in China, which are treated as foreign-invested enterprises under PRC law, are subject to foreign exchange loan registrations. In addition, a foreign-invested enterprise, or FIE, shall use its capital pursuant to the principle of authenticity and self-use within its business scope. The capital of an FIE shall not be used for the following purposes: (i) directly or indirectly used for payment beyond the business scope of the enterprises or the payment prohibited by relevant laws and regulations; (ii) directly or indirectly used for investment in securities or investments other than banks' principal-secured products unless otherwise provided by relevant laws and regulations; (iii) the granting of loans to non-affiliated enterprises, except where it is expressly permitted in the business license; and (iv) paying the expenses related to the purchase of real estate that is not for self-use (except for the foreign-invested real estate enterprises).

In light of the various requirements imposed by PRC regulations on loans to and direct investment in PRC entities by offshore holding companies, we cannot assure you that we will be able to complete the necessary government registrations or obtain the necessary government approvals on a timely basis, if at all, with respect to future loans by us to our PRC subsidiary or VIEs or with respect to future capital contributions by us to our PRC subsidiary. If we fail to complete such registrations or obtain such approvals, our ability to use the proceeds from this offering and to capitalize or otherwise fund our PRC operations may be negatively affected, which could materially and adversely affect our liquidity and our ability to fund and expand our business.

### Fluctuations in exchange rates could have a material adverse effect on our results of operations and the value of your investment.

The value of the Renminbi against the U.S. dollar and other currencies may fluctuate and is affected by, among other things, changes in political and economic conditions in China and by China's foreign

exchange policies. On July 21, 2005, the PRC government changed its decade-old policy of pegging the value of the Renminbi to the U.S. dollar, and the Renminbi appreciated more than 20% against the U.S. dollar over the following three years. Between July 2008 and June 2010, this appreciation halted and the exchange rate between the Renminbi and the U.S. dollar remained within a narrow band. Since June 2010, the Renminbi has fluctuated against the U.S. dollar, at times significantly and unpredictably. Since October 1, 2016, Renminbi has joined the International Monetary Fund's basket of currencies that make up the Special Drawing Right (SDR) along with the U.S. dollar, the Euro, the Japanese yen and the British pound. In the fourth quarter of 2016, the Renminbi has depreciated significantly in the backdrop of a surging U.S. dollar and persistent capital outflows of China. With the development of the foreign exchange market and progress towards interest rate liberalization and Renminbi internationalization, the PRC government may in the future announce further changes to the exchange rate system, and we cannot assure you that the Renminbi will not appreciate or depreciate significantly in value against the U.S. dollar in the future. It is difficult to predict how market forces or PRC or U.S. government policy may impact the exchange rate between the Renminbi and the U.S. dollar in the future.

Significant revaluation of the Renminbi may have a material and adverse effect on your investment. For example, to the extent that we need to convert U.S. dollars we receive from this offering into Renminbi for our operations, appreciation of the Renminbi against the U.S. dollar would have an adverse effect on the Renminbi amount we would receive from the conversion. Conversely, if we decide to convert our Renminbi into U.S. dollars for the purpose of making payments for dividends on our ordinary shares or ADSs or for other business purposes, appreciation of the U.S. dollar against the Renminbi would have a negative effect on the U.S. dollar amount available to us.

Very limited hedging options are available in China to reduce our exposure to exchange rate fluctuations. To date, we have not entered into any hedging transactions in an effort to reduce our exposure to foreign currency exchange risk. While we may decide to enter into hedging transactions in the future, the availability and effectiveness of these hedges may be limited and we may not be able to adequately hedge our exposure or at all. In addition, our currency exchange losses may be magnified by PRC exchange control regulations that restrict our ability to convert Renminbi into foreign currency.

## Governmental control of currency conversion may limit our ability to utilize our cash balance effectively and affect the value of your investment.

The PRC government imposes controls on the convertibility of the Renminbi into foreign currencies and, in certain cases, the remittance of currency out of China. We receive substantially all of our net revenues in Renminbi. Under our current corporate structure, our Cayman Islands holding company primarily relies on dividend payments from our PRC subsidiary to fund any cash and financing requirements we may have. Under existing PRC foreign exchange regulations, payments of current account items, including profit distributions, interest payments and trade and service-related foreign exchange transactions, can be made in foreign currencies without prior approval of SAFE by complying with certain procedural requirements. Specifically, under the existing exchange restrictions, without prior approval of SAFE, cash generated from the operations of our PRC subsidiary in China may be used to pay dividends to our company. However, approval from or registration with appropriate government authorities is required where Renminbi is to be converted into foreign currency and remitted out of China to pay capital expenses such as the repayment of loans denominated in foreign currencies. As a result, we need to obtain SAFE approval to use cash generated from the operations of our PRC subsidiary and VIE to pay off their respective debt in a currency other than Renminbi owed to entities outside China, or to make other capital expenditure payments outside China in a currency other than Renminbi. The PRC government may at its discretion restrict access to foreign currencies for current account transactions in the future. If the foreign exchange control system prevents us from obtaining sufficient foreign currencies to satisfy our foreign currencies to pay dividends in foreign currencies to satisfy our foreign currencies to approvels in foreign currencies to approvels.

# Proceedings instituted by the SEC against Chinese affiliates of the "big four" accounting firms, including our independent registered public accounting firm, could result in financial statements being determined to not be in compliance with the requirements of the Exchange Act.

Starting in 2011 the Chinese affiliates of the "big four" accounting firms, including our independent registered public accounting firm, were affected by a conflict between U.S. and Chinese law. Specifically, for certain U.S.-listed companies operating and audited in mainland China, the SEC and the PCAOB sought to obtain from the Chinese firms access to their audit work papers and related documents. The firms were, however, advised and directed that under Chinese law, they could not respond directly to the U.S. regulators on those requests, and that requests by foreign regulators for access to such papers in China had to be channeled through the CSRC.

In late 2012, this impasse led the SEC to commence administrative proceedings under Rule 102(e) of its Rules of Practice and also under the Sarbanes-Oxley Act of 2002 against the Chinese accounting firms, including our independent registered public accounting firm. A first instance trial of the proceedings in July 2013 in the SEC's internal administrative court resulted in an adverse judgment against the firms. The administrative law judge proposed penalties on the firms including a temporary suspension of their right to practice before the SEC, although that proposed penalty did not take effect pending review by the Commissioners of the SEC. On February 6, 2015, before a review by the Commissioner had taken place, the firms reached a settlement with the SEC. Under the settlement, the SEC accepts that future requests by the SEC for the production of documents will normally be made to the CSRC. The firms will receive matching Section 106 requests, and are required to abide by a detailed set of procedures with respect to such requests, which in substance require them to facilitate production via the CSRC. If they fail to meet specified criteria, the SEC retains authority to impose a variety of additional remedial measures on the firms depending on the nature of the failure. Remedies for any future noncompliance could include, as appropriate, an automatic six-month bar on a single firm's performance of certain audit work, commencement of a new proceeding against a firm, or in extreme cases the resumption of the current proceeding against all four firms. If additional remedial measures are imposed on the Chinese affiliates of the "big four" accounting firms, including our independent registered public accounting firm, in administrative proceedings brought by the SEC alleging the firms' failure to meet specific criteria set by the SEC with respect to requests for the production of documents, we could be unable to timely file future financial statements in compliance with the requirements of the Exchange Act.

In the event that the SEC restarts the administrative proceedings, depending upon the final outcome, listed companies in the United States with major PRC operations may find it difficult or impossible to retain auditors in respect of their operations in the PRC, which could result in financial statements being determined to not be in compliance with the requirements of the Exchange Act, including possible delisting. Moreover, any negative news about any such future proceedings against these audit firms may cause investor uncertainty regarding China-based, U.S.-listed companies and the market price of our common stock may be adversely affected.

If our independent registered public accounting firm was denied, even temporarily, the ability to practice before the SEC and we were unable to timely find another registered public accounting firm to audit and issue an opinion on our financial statements, our financial statements could be determined not to be in compliance with the requirements of the Exchange Act. Such a determination could ultimately lead to the delisting of our ADSs from [the New York Stock Exchange/Nasdaq] or deregistration from the SEC, or both, which would substantially reduce or effectively terminate the trading of our ADSs in the United States.

# The audit report included in this prospectus is prepared by an auditor who is not inspected by the Public Company Accounting Oversight Board and, as such, you are deprived of the benefits of such inspection.

Our independent registered public accounting firm that issues the audit reports included in our prospectus filed with the U.S. Securities and Exchange Commission, as auditors of companies that are traded publicly in the United States and a firm registered with the U.S. Public Company Accounting Oversight Board (United States), or the PCAOB, is required by the laws of the United States to undergo regular inspections by the PCAOB to assess its compliance with the laws of the United States and professional standards. Because our auditors are located in the Peoples' Republic of China, a jurisdiction where the PCAOB is currently unable to conduct inspections without the approval of the Chinese authorities, our auditors are not currently inspected by the PCAOB. On May 24, 2013, PCAOB announced that it had entered into a Memorandum of Understanding on Enforcement Cooperation with the China Securities Regulatory Commission, or the CSRC, and the Ministry of Finance with the CSRC and the Ministry of Finance to permit joint inspections in the PRC of audit firms that are registered with the PCAOB and audit Chinese companies that trade on U.S. exchanges.

Inspections of other firms that the PCAOB has conducted outside China have identified deficiencies in those firms' audit procedures and quality control procedures, which may be addressed as part of the inspection process to improve future audit quality. This lack of PCAOB inspections in China prevents the PCAOB from regularly evaluating our auditor's audits and its quality control procedures. As a result, investors may be deprived of the benefits of PCAOB inspections.

The inability of the PCAOB to conduct inspections of auditors in China makes it more difficult to evaluate the effectiveness of our auditor's audit procedures or quality control procedures as compared to auditors outside of China that are subject to PCAOB inspections. Investors may lose confidence in our reported financial information and procedures and the quality of our financial statements.

### **Risks Related to the ADSs and this Offering**

### An active trading market for our shares or the ADSs may not develop and the trading price for the ADSs may fluctuate significantly.

We intend to apply to list our ADSs on the [NYSE/Nasdaq]. We have no current intention to seek a listing for our ordinary shares on any stock exchange. Prior to the completion of this offering, there has been no public market for our ADSs or our ordinary shares, and we cannot assure you that a liquid public market for our ADSs will develop. If an active public market for our ADSs does not develop following the completion of this offering, the market price and liquidity of our ADSs may be materially and adversely affected. The initial public offering price for our ADSs will be determined by negotiation between us and the underwriters based upon several factors, and we can provide no assurance that the trading price of our ADSs after this offering will not decline below the initial public offering price. As a result, investors in our securities may experience a significant decrease in the value of their ADSs.

### The trading price of the ADSs is likely to be volatile, which could result in substantial losses to investors.

The trading price of our ADSs is likely to be volatile and could fluctuate widely due to factors beyond our control. This may happen because of broad market and industry factors, including the performance and fluctuation of the market prices of other companies with business operations located mainly in China that have listed their securities in the United States. In addition to market and industry factors, the price and trading volume for our ADSs may be highly volatile for factors specific to our own operations, including the following:

variations in our net revenues, earnings and cash flow;

- announcements of new investments, acquisitions, strategic partnerships, or joint ventures by us or our competitors;
- announcements of new products and services and expansions by us or our competitors;
- changes in financial estimates by securities analysts;
- failure on our part to realize monetization opportunities as expected;
- changes in revenues generated from our significant business partners;
- additions or departures of key personnel;
- release of lock-up or other transfer restrictions on our outstanding equity securities or sales of additional equity securities;
- detrimental negative publicity about us, our management, our competitors or our industry;
- regulatory developments affecting us or our industry; and
- potential litigation or regulatory investigations.

Any of these factors may result in large and sudden changes in the trading volume and price of the ADSs.

In the past, shareholders of public companies have often brought securities class action suits against those companies following periods of instability in the market price of their securities. If we were involved in a class action suit, it could divert a significant amount of our management's attention and other resources from our business and operations and require us to incur significant expenses to defend the suit, which could harm our results of operations. Any such class action suit, whether or not successful, could harm our reputation and restrict our ability to raise capital in the future. In addition, if a claim is successfully made against us, we may be required to pay significant damages, which could have a material adverse effect on our financial condition and results of operations.

### We are an emerging growth company within the meaning of the Securities Act and may take advantage of certain reduced reporting requirements.

We are an "emerging growth company," as defined in the JOBS Act, and we may take advantage of certain exemptions from requirements applicable to other public companies that are not emerging growth companies including, most significantly, not being required to comply with the auditor attestation requirements of Section 404 of the Sarbanes-Oxley Act of 2002 for so long as we remain an emerging growth company. As a result, if we elect not to comply with such auditor attestation requirements, our investors may not have access to certain information they may deem important.

The JOBS Act also provides that an emerging growth company does not need to comply with any new or revised financial accounting standards until such date that a private company is otherwise required to comply with such new or revised accounting standards. However, we have elected to "opt out" of this provision and, as a result, we will comply with new or revised accounting standards as required when they are adopted for public companies. This decision to opt out of the extended transition period under the JOBS Act is irrevocable.

## If securities or industry analysts cease to publish research or reports about our business, or if they adversely change their recommendations regarding the ADSs, the market price for the ADSs and trading volume could decline.

The trading market for the ADSs will be influenced by research or reports that industry or securities analysts publish about our business. If one or more analysts who cover us downgrade the ADSs, the market price for the ADSs would likely decline. If one or more of these analysts cease to cover us or fail to

regularly publish reports on us, we could lose visibility in the financial markets, which, in turn, could cause the market price or trading volume for the ADSs to decline.

### The sale or availability for sale, or perceived sale or availability for sale, of substantial amounts of our ADSs could adversely affect their market price.

Sales of substantial amounts of our ADSs in the public market after the completion of this offering, or the perception that these sales could occur, could adversely affect the market price of our ADSs and could materially impair our ability to raise capital through equity offerings in the future. The ADSs sold in this offering will be freely tradable without restriction or further registration under the Securities Act, and shares held by our existing shareholders may also be sold in the public market in the future subject to the restrictions in Rule 144 and Rule 701 under the Securities Act and the applicable lock-up agreements. There will be ADSs (equivalent to ordinary shares) outstanding immediately after this offering, or ADSs (equivalent to ordinary shares) if the underwriters exercise their over-allotment option in full. In connection with this offering, [we, our directors and executive officers and our existing shareholders] have agreed not to sell any ordinary shares or ADSs for 180 days after the date of this prospectus without the prior written consent of the underwriters, subject to certain exceptions. However, the underwriters may release these securities held by our significant shareholders or any other shareholder or the availability of these securities for future sale will have on the market price of our ADSs. See "Underwriting" and "Shares Eligible for Future Sale" for a more detailed description of the restrictions on selling our securities after this offering.

### Our memorandum and articles of association contain anti-takeover provisions that could have a material adverse effect on the rights of holders of our ordinary shares and ADSs.

We will adopt amended and restated memorandum and articles of association that will become effective immediately prior to the completion of this offering. Our new memorandum and articles of association contain provisions to limit the ability of others to acquire control of our company or cause us to engage in change-of-control transactions. These provisions could have the effect of depriving our shareholders of an opportunity to sell their shares at a premium over prevailing market prices by discouraging third parties from seeking to obtain control of our company in a tender offer or similar transaction. Our board of directors has the authority, without further action by our shareholders, to issue preferred shares in one or more series and to fix their designations, powers, preferences, privileges, and relative participating, optional or special rights and the qualifications, limitations or restrictions, including dividend rights, conversion rights, voting rights, terms of redemption and liquidation preferences, any or all of which may be greater than the rights associated with our ordinary shares, in the form of ADS or otherwise. Preferred shares could be issued quickly with terms calculated to delay or prevent a change in control of our company or make removal of management more difficult. If our board of directors decides to issue preferred shares, the price of our ADSs may hall and the voting and other rights of our ordinary shares and ADSs may be materially and adversely affected.

## We have not determined a specific use for a portion of the net proceeds from this offering, and we may use these proceeds in ways with which you may not agree, and such use may not produce income or increase our ADS price.

We have not determined a specific use for a portion of the net proceeds of this offering, and our management will have considerable discretion in deciding how to apply these proceeds. You will not have the opportunity to assess whether the proceeds are being used appropriately before you make your investment decision. You must rely on the judgment of our management regarding the application of the net proceeds of this offering. We cannot assure you that the net proceeds will be used in a manner that

would improve our results of operations or increase our ADS price, nor that these net proceeds will be placed only in investments that generate income or appreciate in value.

## The voting rights of holders of ADSs are limited by the terms of the deposit agreement, and you may not be able to exercise your right to vote the underlying ordinary shares represented by your ADSs.

Holders of ADSs do not have the same rights as our registered shareholders. As a holder of our ADSs, you will not have any direct right to attend general meetings of our shareholders or to cast any votes at such meetings. You will only be able to exercise the voting rights which are carried by the underlying ordinary shares represented by your ADSs indirectly by giving voting instructions to the depositary in accordance with the provisions of the deposit agreement. Upon receipt of your voting instructions, the depositary will try, as far as is practicable, to vote the underlying ordinary shares represented by your ADSs in accordance with your instructions. If we ask for your instructions, then upon receipt of your voting instructions, the depositary will try to vote the underlying ordinary shares in accordance with these instructions. If we do not instruct the depositary to ask for your instructions, the depositary may still vote in accordance with instructions you give, but it is not required to do so. You will not be able to directly exercise your right to vote with respect to the underlying ordinary shares unless you withdraw the shares, and become the registered holder of such shares prior to the record date for the general meeting. When a general meeting is convened, you may not receive sufficient advance notice of the meeting to withdraw the ordinary shares represented by your ADSs and become the registered holder of such shares to allow you to attend the general meeting and to vote directly with respect to any specific matter or resolution to be considered and voted upon at the general meeting. In addition, under our post-offering memorandum and articles of association that will become effective immediately prior to completion of this offering, for the purposes of determining those shareholders who are entitled to attend and vote at any general meeting, our directors may close our register of members and/or fix in advance a record date for such meeting, and such closure of our register of members or the setting of such a record date may prevent you from withdrawing the underlying ordinary shares represented by your ADSs and becoming the registered holder of such shares prior to the record date, so that you would not be able to attend the general meeting or to vote directly. If we ask for your instructions, the depositary will notify you of the upcoming vote and will arrange to deliver our voting materials to you. We have agreed to give the depositary at least days' prior notice of shareholder meetings. Nevertheless, we cannot assure you that you will receive the voting materials in time to ensure that you can instruct the depositary to vote the underlying ordinary shares represented by your ADSs. In addition, the depositary and its agents are not responsible for failing to carry out voting instructions or for their manner of carrying out your voting instructions. This means that you may not be able to exercise your right to direct how the underlying ordinary shares represented by your ADSs are voted and you may have no legal remedy if the underlying ordinary shares represented by your ADSs are not voted as you requested. In addition, in your capacity as an ADS holder, you will not be able to call a shareholders' meeting.

### Because we do not expect to pay dividends in the foreseeable future after this offering, you must rely on price appreciation of the ADSs for return on your investment.

We currently intend to retain most, if not all, of our available funds and any future earnings after this offering to fund the development and growth of our business. As a result, we do not expect to pay any cash dividends in the foreseeable future. Therefore, you should not rely on an investment in our ADSs as a source for any future dividend income.

Pursuant to our post-offering amended and restated memorandum and articles of association, our board of directors has complete discretion as to whether to distribute dividends, subject to certain requirements of Cayman Islands law. In addition, our shareholders may by ordinary resolution declare a dividend, but no dividend may exceed the amount recommended by our board of directors. Under Cayman Islands law, a Cayman Islands company may pay a dividend either out of profits or share premium account,

provided that in no circumstances may a dividend be paid if this would result in the company being unable to pay its debts as it falls due in the ordinary course of business. Even if our board of directors decides to declare and pay dividends, the timing, amount and form of future dividends, if any, will depend on, among other things, our future results of operations and cash flow, our capital requirements and surplus, the amount of distributions, if any, received by us from our subsidiaries, our financial condition, contractual restrictions and other factors deemed relevant by our board of directors. Accordingly, the return on your investment in our ADSs will likely depend entirely upon any future price appreciation of our ADSs. There is no guarantee that our ADSs will appreciate in value after this offering or even maintain the price at which you purchased the ADSs. You may not realize a return on your investment in our ADSs and you may even lose your entire investment in our ADSs.

### You may not receive dividends or other distributions on our ordinary shares and you may not receive any value for them, if it is illegal or impractical to make them available to you.

The depositary of the ADSs has agreed to pay to you the cash dividends or other distributions it or the custodian receives on ordinary shares or other deposited securities underlying the ADSs, after deducting its fees and expenses. You will receive these distributions in proportion to the number of ordinary shares your ADSs represent. However, the depositary is not responsible if it decides that it is unlawful or impractical to make a distribution available to any holders of ADSs. For example, it would be unlawful to make a distribution to a holder of ADSs if it consists of securities that require registration under the Securities Act of 1933 but that are not properly registered or distributed under an applicable exemption from registration. The depositary may also determine that it is not feasible to distribute certain property through the mail. Additionally, the value of certain distributions may be less than the cost of mailing them. In these cases, the depositary may determine not to distribute such property. We have no obligation to register under U.S. securities laws any ADSs, ordinary shares, rights or other securities received through such distributions. We also have no obligation to take any other action to permit the distribution of ADSs, ordinary shares, rights or anything else to holders of ADSs. This means that you may not receive distributions we make on our ordinary shares or any value for them if it is illegal or impractical for us to make them available to you. These restrictions may cause a material decline in the value of the ADSs.

### You may experience dilution of your holdings due to the inability to participate in rights offerings.

We may, from time to time, distribute rights to our shareholders, including rights to acquire securities. Under the deposit agreement, the depositary will not distribute rights to holders of ADSs unless the distribution and sale of rights and the securities to which these rights relate are either exempt from registration under the Securities Act with respect to all holders of ADSs, or are registered under the provisions of the Securities Act. The depositary may, but is not required to, attempt to sell these undistributed rights to third parties, and may allow the rights to lapse. We may be unable to establish an exemption from registration under the Securities Act, and we are under no obligation to file a registration statement with respect to these rights or underlying securities or to endeavor to have a registration statement declared effective. Accordingly, holders of ADSs may be unable to participate in our rights offerings and may experience dilution of their holdings as a result.

### You may be subject to limitations on transfer of your ADSs.

Your ADSs are transferable on the books of the depositary. However, the depositary may close its books at any time or from time to time when it deems it expedient in connection with the performance of its duties. The depositary may close its books from time to time for a number of reasons, including in connection with corporate events such as a rights offering, during which time the depositary needs to maintain an exact number of ADS holders on its books for a specified period. The depositary may also close its books in emergencies, and on weekends and public holidays. The depositary may refuse to deliver, transfer or register transfers of our ADSs generally when our share register or the books of the depositary

are closed, or at any time if we or the depositary thinks it is advisable to do so because of any requirement of law or of any government or governmental body, or under any provision of the deposit agreement, or for any other reason.

### We will incur increased costs as a result of being a public company, particularly after we cease to qualify as an "emerging growth company."

Upon completion of this offering, we will become a public company and expect to incur significant legal, accounting and other expenses that we did not incur as a private company. The Sarbanes-Oxley Act of 2002, as well as rules subsequently implemented by the Securities and Exchange Commission, or the SEC, and [NYSE/Nasdaq], impose various requirements on the corporate governance practices of public companies. As a company with less than US\$1.07 billion in revenues for our last fiscal year, we qualify as an "emerging growth company" pursuant to the JOBS Act. An emerging growth company may take advantage of specified reduced reporting and other requirements that are otherwise applicable generally to public companies. These provisions include exemption from the auditor attestation requirement under Section 404 of the Sarbanes-Oxley Act of 2002, or Section 404, in the assessment of the emerging growth company's internal control over financial reporting and permission to delay adopting new or revised accounting standards until such time as those standards apply to private companies.

We expect these rules and regulations to increase our legal and financial compliance costs and to make some corporate activities more time-consuming and costly. After we are no longer an "emerging growth company," we expect to incur significant expenses and devote substantial management effort toward ensuring compliance with the requirements of Section 404 of the Sarbanes-Oxley Act of 2002 and the other rules and regulations of the SEC. For example, as a result of becoming a public company, we will need to increase the number of independent directors and adopt policies regarding internal controls and disclosure controls and procedures. We also expect that operating as a public company will make it more difficult and more expensive for us to obtain director and officer liability insurance, and we may be required to accept reduced policy limits and coverage or incur substantially higher costs to obtain the same or similar coverage. In addition, we will incur additional costs associated with our public company reporting requirements. It may also be more difficult for us to find qualified persons to serve on our board of directors or as executive officers. We are currently evaluating and monitoring developments with respect to these rules and regulations, and we cannot predict or estimate with any degree of certainty the amount of additional costs we may incur or the timing of such costs.

In the past, shareholders of a public company often brought securities class action suits against the company following periods of instability in the market price of that company's securities. If we were involved in a class action suit, it could divert a significant amount of our management's attention and other resources from our business and operations, which could harm our results of operations and require us to incur significant expenses to defend the suit. Any such class action suit, whether or not successful, could harm our reputation and restrict our ability to raise capital in the future. In addition, if a claim is successfully made against us, we may be required to pay significant damages, which could have a material adverse effect on our financial condition and results of operations.

### You may face difficulties in protecting your interests, and your ability to protect your rights through U.S. courts may be limited, because we are incorporated under Cayman Islands law.

We are an exempted company limited by shares incorporated under the laws of the Cayman Islands. Our corporate affairs are governed by our memorandum and articles of association, the Companies Law (2018 Revision) of the Cayman Islands and the common law of the Cayman Islands. The rights of shareholders to take action against the directors, actions by minority shareholders and the fiduciary duties owed to us by our directors under Cayman Islands law are to a large extent governed by the common law of the Cayman Islands. The common law of the Cayman Islands is derived in part from comparatively limited judicial precedent in the Cayman Islands as well as from the common law of England, the decisions of

whose courts are of persuasive authority, but are not binding, on a court in the Cayman Islands. The rights of our shareholders and the fiduciary duties owed to us by our directors under Cayman Islands law are not as clearly established as they would be under statutes or judicial precedent in some jurisdictions in the United States. In particular, the Cayman Islands has a less developed body of securities laws than the United States. Some U.S. states, such as Delaware, have more fully developed and judicially interpreted bodies of corporate law than the Cayman Islands. In addition, Cayman Islands companies may not have standing to initiate a shareholder derivative action in a federal court of the United States.

Shareholders of Cayman Islands exempted companies like us have no general rights under Cayman Islands law to inspect corporate records or to obtain copies of lists of shareholders of these companies. Our directors have discretion under our memorandum and articles of association to determine whether or not, and under what conditions, our corporate records may be inspected by our shareholders, but are not obliged to make them available to our shareholders. This may make it more difficult for our shareholders to obtain the information needed to establish any facts necessary for them to motion or to solicit proxies from other shareholders in connection with a proxy contest.

As a result of all of the above, our public shareholders may have more difficulty in protecting their interests in the face of actions taken by management, members of our board of directors or controlling shareholders than they would as public shareholders of a company incorporated in the United States. For a discussion of significant differences between the provisions of the Companies Law of the Cayman Islands and the laws applicable to companies incorporated in the United States and their shareholders, see "Description of Share Capital—Differences in Corporate Law."

### Certain judgments obtained against us by our shareholders may not be enforceable.

We are a Cayman Islands exempted company and substantially all of our assets are located outside of the United States. Substantially all of our current operations are conducted in China. In addition, all of our current directors and officers are nationals and residents of countries other than the United States. Substantially all of the assets of these persons are located outside the United States. As a result, it may be difficult or impossible for you to bring an action against us or against these individuals in the United States in the event that you believe that your rights have been infringed under the U.S. federal securities laws or otherwise. Even if you are successful in bringing an action of this kind, the laws of the Cayman Islands and of China may render you unable to enforce a judgment against our assets or the assets of our directors and officers. For more information regarding the relevant laws of the Cayman Islands and China, see "Enforceability of Civil Liabilities."

# As an exempted company incorporated in the Cayman Islands, we are permitted to adopt certain home country practices in relation to corporate governance matters that differ significantly from the [NYSE/Nasdaq] corporate governance listing standards; these practices may afford less protection to shareholders than they would enjoy if we complied fully with the [NYSE/Nasdaq] corporate governance listing standards.

As a Cayman Islands company listed on the [NYSE/Nasdaq], we are subject to the [NYSE/Nasdaq] corporate governance listing standards. However, [NYSE/Nasdaq] rules permit a foreign private issuer like us to follow the corporate governance practices of its home country. Certain corporate governance practices in the Cayman Islands, which is our home country, may differ significantly from the [NYSE/Nasdaq] corporate governance listing standards. Currently, we do not plan to rely on home country practice with respect to our corporate governance after we complete this offering. However, if we choose to follow home country practice in the future, our shareholders may be afforded less protection than they would otherwise enjoy under the [NYSE/Nasdaq] governance listing standards applicable to U.S. domestic issuers.

There can be no assurance that we will not be a passive foreign investment company, or PFIC, for U.S. federal income tax purposes for any taxable year, which could result in adverse U.S. federal income tax consequences to U.S. holders of our ADSs or ordinary shares.

A non-U.S. corporation will be a passive foreign investment company, or PFIC, for any taxable year if either (i) at least 75% of its gross income for such year consists of certain types of "passive" income; or (ii) at least 50% of the value of its assets (based on an average of the quarterly values of the assets) during such year is attributable to assets that produce passive income or are held for the production of passive income. Based on our current and expected income and assets (taking into account the expected cash proceeds and our anticipated market capitalization following this offering), we do not presently expect to be a PFIC for the current taxable year or the foreseeable future. However, no assurance can be given in this regard because the determination of whether we are or will become a PFIC is a fact-intensive inquiry made on an anual basis that depends, in part, upon the composition of our income and assets. Fluctuations in the market price of our ADSs may cause us to become a PFIC for the current or subsequent taxable years because the value of our assets for the purpose of the asset test may be determined by reference to the market price of our ADSs. The composition of our income and assets may also be affected by how, and how quickly, we use our liquid assets and the cash raised in this offering.

If we were to be or become a PFIC for any taxable year during which a U.S. Holder (as defined in "Taxation—United States Federal Income Tax Considerations") holds our ADSs or ordinary shares, certain adverse U.S. federal income tax consequences could apply to such U.S. Holder. See "Taxation—United States Federal Income Tax Considerations—Passive foreign investment company considerations."

### SPECIAL NOTE REGARDING FORWARD-LOOKING STATEMENTS

This prospectus contains forward-looking statements that reflect our current expectations and views of future events. The forward looking statements are contained principally in the sections entitled "Prospectus Summary," "Risk Factors," "Management's Discussion and Analysis of Financial Condition and Results of Operations" and "Business." Known and unknown risks, uncertainties and other factors, including those listed under "Risk Factors," may cause our actual results, performance or achievements to be materially different from those expressed or implied by the forward-looking statements.

You can identify some of these forward-looking statements by words or phrases such as "may," "will," "expect," "anticipate," "aim," "estimate," "intend," "plan," "believe," "is/are likely to," "potential," "continue" or other similar expressions. We have based these forward-looking statements largely on our current expectations and projections about future events that we believe may affect our financial condition, results of operations, business strategy and financial needs. These forward-looking statements include statements relating to:

- our mission and strategies;
- our future business development, financial conditions and results of operations;
- the expected growth of the IoT-enabled smart home products market and the home appliances market in China;
- The expected growing application of AI technology in smart home devices;
- our expectations regarding our relationships with our ecosystem partners;
- our expectations regarding demand for and market acceptance of our F2C new retail model;
- competition in our industry; and
- relevant government policies and regulations relating to our industry.

These forward-looking statements involve various risks and uncertainties. Although we believe that our expectations expressed in these forward-looking statements are reasonable, our expectations may later be found to be incorrect. Our actual results could be materially different from our expectations. Important risks and factors that could cause our actual results to be materially different from our expectations are generally set forth in "Prospectus Summary—Our Challenges," "Risk Factors," "Management's Discussion and Analysis of Financial Condition and Results of Operations," "Business," "Regulations" and other sections in this prospectus. You should read thoroughly this prospectus and the documents that we refer to with the understanding that our actual future results may be materially different from and worse than what we expect. We qualify all of our forward-looking statements by these cautionary statements.

This prospectus contains certain data and information that we obtained from various government and private publications. Statistical data in these publications also include projections based on a number of assumptions. The IoT-enabled smart home products market and the application of big data technology in China may not grow at the rate projected by market data, or at all. Failure to grow at the projected rate may have a material and adverse effect on our business and the market price of our ADSs. In addition, the rapidly evolving nature of IoT products and AI technology results in significant uncertainties for any projections or estimates relating to the growth prospects or future condition of our market. Furthermore, if any one or more of the assumptions underlying the market data are later found to be incorrect, actual results may differ from the projections based on these assumptions. You should not place undue reliance on these forward-looking statements.

The forward-looking statements made in this prospectus relate only to events or information as of the date on which the statements are made in this prospectus. Except as required by law, we undertake no obligation to update or revise publicly any forward-looking statements, whether as a result of new information, future events or otherwise, after the date on which the statements are made or to reflect the occurrence of unanticipated events. You should read this prospectus and the documents that we refer to in this prospectus and have filed as exhibits to the registration statement, of which this prospectus is a part, completely and with the understanding that our actual future results may be materially different from what we expect.

### USE OF PROCEEDS

We estimate that we will receive net proceeds from this offering of approximately US\$ , or approximately US\$ if the underwriters exercise their over-allotment option in full, after deducting underwriting discounts and commissions and the estimated offering expenses payable by us. These estimates are based upon an assumed initial public offering price of US\$ per ADS, which is the midpoint of the price range shown on the front page of this prospectus. A US\$1.00 increase (decrease) in the assumed initial public offering price of US\$ per ADS would increase (decrease) the net proceeds to us from this offering by US\$ , assuming the number of ADSs offered by us, as set forth on the front cover of this prospectus, remains the same and after deducting the estimated underwriting discounts and commissions and estimated expenses payable by us.

The primary purposes of this offering are to create a public market for our shares for the benefit of all shareholders, retain talented employees by providing them with equity incentives, and obtain additional capital to fund our growth strategy. We plan to use the net proceeds of this offering as follows:

- approximately US\$ for research and development of products, services and technologies;
- approximately US\$ for selling and marketing initiatives;
- approximately US\$ for potential strategic investments and acquisitions along our product value chain, although we have not identified any specific investments or acquisition opportunities at this time; and
- approximately US\$ for general corporate purposes.

The foregoing represents our current intentions based upon our present plans and business conditions to use and allocate the net proceeds of this offering. Our management, however, will have significant flexibility and discretion to apply the net proceeds of this offering. If an unforeseen event occurs or business conditions change, we may use the proceeds of this offering differently than as described in this prospectus. See "Risk Factors—Risks Related to the ADSs and this Offering—We have not determined a specific use for a portion of the net proceeds from this offering, and we may use these proceeds in ways with which you may not agree, and such use may not produce income or increase our ADS price."

Pending any use described above, we plan to invest the net proceeds in short-term, interest-bearing, debt instruments or demand deposits.

In using the proceeds of this offering, we are permitted under PRC laws and regulations as an offshore holding company to provide funding to our PRC subsidiary only through loans or capital contributions and to our VIEs only through loans, subject to satisfaction of applicable government registration and approval requirements. Currently, there is no statutory limit to the amount of funding that we can provide to our PRC subsidiary through capital contribution, and we can provide loans to our PRC subsidiary, VIEs and their subsidiaries as long as the loan amount does not exceed the statutory limit, which is currently twice the amount of the relevant entities' respective net assets calculated in accordance with accounting standards in China (with respect to our PRC subsidiary, the maximum amount of loan is approximately RMB170,000; with respect to Foshan Viomi, the maximum amount of loan is approximately RMB34,000). It would generally take us approximately thirty days to obtain approvals or complete registration necessary to provide funds to our PRC subsidiary, VIEs and their subsidiaries through capital contributions or loans, subject to the specific timeline implemented by local authorities. Furthermore, we expect the IPO proceeds to be used in China in the form of RMB and, therefore, our PRC subsidiary, VIEs and their subsidiaries or approvals or capital contributions or loans from U.S. dollars to RMB. We cannot assure you that we will be able to obtain these government registrations or approvals on a timely basis, if at all. See "Risk Factors—Risks Related to Doing Business in China\_PRC regulation of loans or approceeds of this offering to make loans or additional capital contributions to our PRC subsidiary, which could materially and adversely affect our liquidity and our ability to fund and expand our business."

[We will not receive any of the proceeds from the sale of ADSs by the selling shareholders.]

## DIVIDEND POLICY

Our board of directors has discretion on whether to distribute dividends, subject to certain requirements of Cayman Islands law. In addition, our shareholders may by ordinary resolution declare a dividend, but no dividend may exceed the amount recommended by our board of directors. In either case, all dividends are subject to certain restrictions under Cayman Islands law, namely that our company may only pay dividends out of profits or share premium, and provided always that in no circumstances may a dividend be paid if this would result in our company being unable to pay its debts as they fall due in the ordinary course of business. Even if we decide to pay dividends, the form, frequency and amount will depend upon our future operations and earnings, capital requirements and surplus, general financial condition, contractual restrictions and other factors that the board of directors may deem relevant.

We do not have any present plan to pay any cash dividends on our ordinary shares in the foreseeable future after this offering. We currently intend to retain most, if not all, of our available funds and any future earnings to operate and expand our business.

We are a holding company incorporated in the Cayman Islands. We may rely on dividends from our subsidiaries in China for our cash requirements, including any payment of dividends to our shareholders. PRC regulations may restrict the ability of our PRC subsidiary to pay dividends to us. See "Regulations—Regulation on Dividend Distributions."

If we pay any dividends on our ordinary shares, we will pay those dividends which are payable in respect of the ordinary shares underlying our ADSs to the depositary, as the registered holder of such ordinary shares, and the depositary then will pay such amounts to our ADS holders in proportion to ordinary shares underlying the ADSs held by such ADS holders, subject to the terms of the deposit agreement, including the fees and expenses payable thereunder. See "Description of American Depositary Shares." Cash dividends on our ordinary shares, if any, will be paid in U.S. dollars.

## CAPITALIZATION

The following table sets forth our capitalization as of June 30, 2018:

- on an actual basis;
- on a pro forma basis to reflect (i) the automatic conversion of 84,545,455 outstanding class B ordinary shares into class A ordinary shares and 18,181,818 series A preferred shares into class A ordinary shares on a one-for-one basis upon completion of the offering, (ii) the vesting and automatic conversion of 2,536,364 unvested class A ordinary shares granted to certain management members into class A ordinary shares on a one-for-one basis upon completion of the offering, and (iii) the vesting of 16,909,091 class B ordinary shares and automatic conversion of 50,727,273 class B ordinary shares into class A ordinary shares on a one-for-one basis upon completion of this offering; and
- on a pro forma as adjusted basis to reflect (i) the automatic conversion of 84,545,455 outstanding class B ordinary shares into class A ordinary shares and 18,181,818 series A preferred shares into class A ordinary shares on a one-for-one basis upon completion of the offering, (ii) the vesting and automatic conversion of 2,536,364 unvested class A ordinary shares granted to the certain management members into class A ordinary shares on a one-for-one basis upon completion of the offering, (iii) the vesting of 16,909,091 class B ordinary shares and automatic conversion of 50,727,273 class B ordinary shares into class A ordinary shares upon completion of this offering, and (iv) the sale of ordinary shares in the form of ADSs by us in this offering at an assumed initial public offering price of US\$ per ADS, which is the midpoint of the estimated range of the initial public offering price shown on the front cover of this prospectus, after deducting the underwriting discounts and commissions and estimated offering expenses payable by us, assuming the underwriters do not exercise over-allotment option.

You should read this table together with our consolidated financial statements and the related notes included elsewhere in this prospectus and the information under "Management's Discussion and Analysis of Financial Condition and Results of Operations."

	As of June 30, 2018					
	Actual (Unaudited)		Pro Forma (Unaudited)		Pro Forma As Adjusted	
	RMB	US\$	RMB	US\$	RMB	US\$
	(in thousands, except for share data)					
Mezzanine equity						
Class B redeemable convertible ordinary shares ("Class B Ordinary Shares") (US\$0.0001 par value; 135,272,728 shares authorized and issued as of June 30, 2018; 84,545,455 shares outstanding, and liquidation value of RMB9,306 (unaudited) as of June 30, 2018; and none (unaudited) outstanding on a pro forma basis as of June 30, 2018)	260,123	39,311	_	_		
Series A redeemable convertible preferred shares ("Series A Preferred Shares") (US\$0.0001 par value; 18,181,818 shares authorized, issued and outstanding as of June 30, 2018; liquidation value of RMB183,453 (unaudited) as of June 30, 2018; and none (unaudited) outstanding on a pro forma basis as of June 30, 2018)	157,433	23,792	_	_		
Total mezzanine equity	417,556	63,103				
Shareholders' (deficit) equity						
Class A ordinary shares (US\$0,0001 par value; 346,545,454 shares authorized as of June 30, 2018; 16,145,454 shares issued as of June 30, 2018; 13,609,009 shares outstanding as of and June 30, 2018; and 169,600,000 (unaudited) outstanding on a pro forma basis as of June 30, 2018)	8	1	103	16		
Additional paid-in capital	13.446	2,032	436,204	65,921		
Accumulated deficit	(90,594)	(13,691)	(90,594)	(13,691)		
Accumulated other comprehensive loss	(21,024)	(3,177)	(21,024)	(3,177)		
Total shareholders' (deficit) equity	(98,164)	(14,835)	324,689	49,069		
Total capitalization <sup>(1)</sup>	319,392	48,268	324,689	49,069		

Note:

(1) Equals the sum of total mezzanine equity and total shareholders' (deficit) equity.

The pro forma as adjusted information discussed above is illustrative only. Our additional paid-in capital, total shareholders' (deficit) equity and total capitalization following the completion of this offering are subject to adjustment based on the actual initial public offering price and other terms of this offering determined at pricing.

A US\$1.00 increase (decrease) in the assumed initial public offering price of US\$ per share, which is the midpoint of the estimated range of the initial public offering price shown on the front cover of this prospectus, would increase (decrease) each of additional paid-in capital, total shareholders' (deficit) equity, and total capitalization by US\$ million.

### DILUTION

If you invest in our ADSs, your interest will be diluted to the extent of the difference between the initial public offering price per ADS and our net tangible book value per ADS after this offering. Dilution results from the fact that the initial public offering price per ordinary share is substantially in excess of the book value per ordinary share attributable to the existing shareholders for our presently outstanding ordinary shares.

Our net tangible book value as of June 30, 2018 was approximately US\$48.3 million, or US\$3.55 per class A ordinary share as of that date and US\$ per ADS. Net tangible book value represents the amount of our total consolidated tangible assets, less the amount of our total consolidated liabilities. Dilution is determined by subtracting net tangible book value per ordinary share, after giving effect to the additional proceeds we will receive from this offering, from the assumed initial public offering price of US\$ per ordinary share, which is the midpoint of the estimated initial public offering price range set forth on the front cover of this prospectus adjusted to reflect the ADS-to-ordinary share ratio, and after deducting underwriting discounts and commissions and estimated offering expenses payable by us.

Without taking into account any other changes in net tangible book value after June 30, 2018, other than to give effect to our sale of the ADSs offered in this offering at the assumed initial public offering price of US\$ per ADS, which is the midpoint of the estimated initial public offering price range, after deduction of the underwriting discounts and commissions and estimated offering expenses payable by us, our pro forma as adjusted net tangible book value as of June 30, 2018 would have been US\$ per ADS. This represents an immediate increase in net tangible book value of US\$ per ordinary share and US\$ per ADS. This represents an immediate increase in net tangible book value of US\$ per ordinary share and US\$ per ADS to the existing shareholders and an immediate dilution in net tangible book value of US\$ per ordinary share and US\$ per ADS to investors purchasing ADSs in this offering. The following table illustrates such dilution:

	Per Class A Ordinary share	Per ADS
Assumed initial public offering price	US\$	US\$
Net tangible book value as of June 30, 2018	US\$	US\$
Pro forma net tangible book value after giving effect to the assumption that (i) 18,181,818 series A preferred shares and		
84,545,455 class B ordinary shares have been converted into class A ordinary shares, (ii) 2,536,364 unvested class A		
ordinary shares granted to the certain management have been vested and converted into class A ordinary shares, and (iii)		
16,909,091 class B ordinary shares have been vested and 50,727,273 class B ordinary shares owned by the founder have		
been converted into class A ordinary shares	US\$	US\$
Pro forma as adjusted net tangible book value after giving effect to the aforesaid assumptions considered in pro forma net		
tangible book value and this offering	US\$	US\$
Amount of dilution in net tangible book value to new investors in this offering	US\$	US\$

A US\$1.00 increase (decrease) in the assumed initial public offering price of US\$ per ADS would increase (decrease) our pro forma as adjusted net tangible book value after giving effect to this offering by US\$ , the pro forma as adjusted net tangible book value per ordinary share and per ADS after giving effect to this offering by US\$ per ADS and the dilution in pro forma as adjusted net tangible book value per ordinary share and per ADS to new investors in this offering by US\$ per ADS, assuming no change to the number of ADSs offered by us as set forth on the front cover of this prospectus, and after deducting underwriting discounts and commissions and estimated offering expenses payable by us.

The following table summarizes, on a pro forma as adjusted basis as of June 30, 2018, the differences between existing shareholders and the new investors with respect to the number of ordinary shares (in the form of ADSs or shares) purchased from us, the total consideration paid and the average price per ordinary share and per ADS paid before deducting the underwriting discounts and commissions and estimated offering expenses payable by us. The total number of ordinary shares does not include ordinary shares underlying the ADSs issuable upon the exercise of the over-allotment option granted to the underwriters.

		ary shares rchased Total Consideration		DN	Average Price Per Ordinary	Average Price Per
	Number	Percent	Amount	Percent	share	ADS
Existing shareholders			US\$	%US\$		US\$
New investors			US\$	%US\$		US\$
Total			US\$	100.0%		

The pro forma as adjusted information discussed above is illustrative only. Our net tangible book value following the completion of this offering is subject to adjustment based on the actual initial public offering price of our ADSs and other terms of this offering determined at pricing.

The discussion and tables above assume no exercise of any outstanding share options outstanding as of the date of this prospectus. As of the date of this prospectus, there are 11,240,000 ordinary shares issuable upon exercise of outstanding share options at a weighted average exercise price of US\$0.35 per share, and there are in total up to 19,160,000 additional ordinary shares available for future issuance upon the exercise of yet to be issued share options under our 2015 and 2018 Share Incentive Plans. To the extent that any of these options are exercised, there will be further dilution to new investors. Our net tangible book value following the completion of this offering is subject to adjustment based on the actual initial public offering price of our ADSs and other terms of this offering determined at pricing.

## EXCHANGE RATE INFORMATION

Our reporting currency is the Renminbi because our business is mainly conducted in China and substantially all of our net revenues are denominated in Renminbi. The conversion of Renminbi into U.S. dollars in this prospectus is based on the exchange rate set forth in the H.10 Statistical release of the Board of Governors of the Federal Reserve System. Unless otherwise noted, all translations from Renminbi to U.S. dollars and from U.S. dollars to Renminbi in this prospectus were made at a rate of RMB6.6171 to US\$1.00, the exchange rate in effect as of June 29, 2018. We make no representation that any Renminbi or U.S. dollar amounts could have been, or could be, converted into U.S. dollars or Renminbi, as the case may be, at any particular rate, the rates stated below, or at all. The PRC government imposes control over its foreign currency reserves in part through direct regulation of the conversion of Renminbi into foreign currency and through restrictions on foreign trade. On August 10, 2018, the exchange rate was RMB6.8458 to US\$1.00.

The following table sets forth information concerning exchange rates between the Renminbi and the U.S. dollar for the periods indicated. These rates are provided solely for your convenience and are not necessarily the exchange rates that we used in this prospectus or will use in the preparation of our periodic reports or any other information to be provided to you.

		Exchange Rate			
Period	Period End	<u>Average<sup>(1)</sup></u> (RMB per U	Low	High	
2013	6.0537	6.1412	6.2438	6.0537	
2014	6.2046	6.1704	6.2591	6.0402	
2015	6.4778	6.2869	6.4896	6.1870	
2016	6.9430	6.6549	6.9580	6.4480	
2017	6.5063	6.7350	6.9575	6.4773	
December	6.5063	6.5932	6.6210	6.5063	
2018					
February	6.3280	6.3182	6.3471	6.2649	
March	6.2726	6.3174	6.3565	6.2685	
April	6.3325	6.2967	6.3340	6.2655	
May	6.4096	6.3701	6.4175	6.3325	
June	6.6171	6.4651	6.6235	6.3850	
July	6.8038	6.7164	6.8102	6.6123	
August (through August 10)	6.8458	6.8328	6.8500	6.8199	

Source: Federal Reserve Statistical Release

Note:

Annual averages are calculated by using the average of the exchange rates on the last day of each month during the relevant year. Monthly averages are calculated by using the average of the daily rates during the (1) relevant month.

### ENFORCEABILITY OF CIVIL LIABILITIES

We are incorporated in the Cayman Islands to take advantage of certain benefits associated with being a Cayman Islands exempted company, such as:

- political and economic stability;
- an effective judicial system;
- a favorable tax system;
- the absence of exchange control or currency restrictions; and
- the availability of professional and support services.

However, certain disadvantages accompany incorporation in the Cayman Islands. These disadvantages include but are not limited to:

- the Cayman Islands has a less developed body of securities laws as compared to the United States and these securities laws provide significantly less protection to investors as compared to the United States; and
- Cayman Islands companies may not have standing to sue before the federal courts of the United States.

Our constituent documents do not contain provisions requiring that disputes, including those arising under the securities laws of the United States, between us, our officers, directors and shareholders, be arbitrated.

Substantially all of our operations are conducted in China, and substantially all of our assets are located in China. A majority of our directors and executive officers are nationals or residents of jurisdictions other than the United States and most of their assets are located outside the United States. As a result, it may be difficult for a shareholder to effect service of process within the United States upon these individuals, or to bring an action against us or these individuals in the United States, or to enforce against us or them judgments obtained in United States courts, including judgments predicated upon the civil liability provisions of the securities laws of the United States or any state in the United States.

We have appointed , located at , as our agent upon whom process may be served in any action brought against us under the securities laws of the United States.

We have been informed by Maples and Calder (Hong Kong) LLP, our Cayman Islands legal counsel, that the United States and the Cayman Islands do not have a treaty providing for reciprocal recognition and enforcement of judgments of U.S. courts in civil and commercial matters and that a final judgment for the payment of money rendered by any federal or state court in the United States based on civil liability, whether or not predicated solely upon the U.S. federal securities laws, would not be automatically enforceable in the Cayman Islands. We have also been advised by Maples and Calder (Hong Kong) LLP that a judgment obtained in any federal or state court in the United States will be recognized and enforced in the courts of the Cayman Islands at common law, without any re-examination of the merits of the underlying dispute, by an action commenced on the foreign judgment debt in the Grand Court of the Cayman Islands, provided such judgment (i) is given by a foreign court of competent jurisdiction, (ii) imposes on the judgment debtor a liability to pay a liquidated sum for which the judgment has been given, (iii) is final, (iv) is not in respect of taxes, a fine or a penalty, and (v) was not obtained in a manner and is not of a kind the enforcement of which is contrary to natural justice or the public policy of the Cayman Islands.

There is uncertainty as to whether the courts of the Cayman Islands would (i) recognize or enforce judgments of United States courts obtained against us or our directors or officers predicated upon the civil liability provisions of the securities laws of the United States or any state in the United States, or

(ii) entertain original actions brought in the Cayman Islands against us or our directors or officers that are predicated upon the securities laws of the United States or any state in the United States. Such uncertainty relates to whether a judgment obtained from the United States courts under the civil liability provisions of the securities laws will be determined by the courts of the Cayman Islands as penal or punitive in nature. If such a determination is made, the courts of the Cayman Islands will not recognize or enforce the judgment against a Cayman Islands company or its directors and officers. Because the courts of the Cayman Islands have yet to rule on whether such judgments are penal or punitive in nature, it is uncertain whether they would be enforceable in the Cayman Islands.

Han Kun Law Offices, our counsel as to PRC law, has advised us that there is uncertainty as to whether the courts of China would:

- recognize or enforce judgments of United States courts obtained against us or our directors or officers predicated upon the civil liability provisions of the securities laws of the
  United States or any state in the United States; or
- entertain original actions brought in each respective jurisdiction against us or our directors or officers predicated upon the securities laws of the United States or any state in the United States.

Han Kun Law Offices has further advised us that the recognition and enforcement of foreign judgments are provided for under the PRC Civil Procedures Law. PRC courts may recognize and enforce foreign judgments in accordance with the requirements of the PRC Civil Procedures Law based either on treaties between China and the country where the judgment is made or on principles of reciprocity between jurisdictions. China does not have any treaties or other form of reciprocity with the United States or the Cayman Islands that provide for the reciprocal recognition and enforcement of foreign judgments. In addition, according to the PRC Civil Procedures Law, courts in the PRC will not enforce a foreign judgment against us or our directors and officers if they decide that the judgment violates the basic principles of PRC law or national sovereignty, security or public interest. As a result, it is uncertain whether and on what basis a PRC court would enforce a judgment rendered by a court in the United States or in the Cayman Islands. Under the PRC Civil Procedures Law, foreign shareholders may originate actions based on PRC law against a company in China for disputes if they can establish sufficient nexus to the PRC for a PRC court to have jurisdiction, and meet other procedural requirements, including, among others, the plaintiff must have a direct interest in the case, and there must be a specific defendant, a concrete claim, a factual basis and a cause for the suit.

It will be, however, difficult for U.S. shareholders to originate actions against us in the PRC in accordance with PRC laws because we are incorporated under the laws of the Cayman Islands and it will be difficult for U.S. shareholders, by virtue only of holding our ADSs or ordinary shares, to establish a connection to the PRC for a PRC court to have jurisdiction as required under the PRC Civil Procedures Law.

## CORPORATE HISTORY AND STRUCTURE

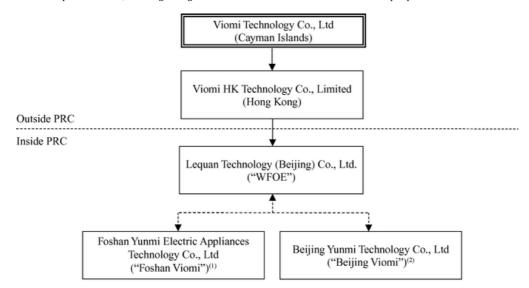
We commenced our operation in May 2014 through Foshan Yunmi Electric Appliances Technology Co., Ltd, or Foshan Viomi, a PRC domestic company, to develop, manufacture and sell IoT products, including smart water purification systems. Foshan Viomi was established by Mr. Xiaoping Chen and Tianjin Jinxing Investment Co., Ltd., or Tianjin Jinxing, a subsidiary of Xiaomi. Certain equity interests in Foshan Viomi under Mr. Chen's name were held by Mr. Chen on behalf of our management.

In January 2015, we incorporated Viomi Technology Co., Ltd as our offshore holding company in order to facilitate foreign investment in our company. Subsequently, we established Viomi HK Technology Co., Limited, or Viomi HK, as our intermediate holding company, which in turn established a wholly-owned PRC subsidiary, Lequan Technology (Beijing) Co., Ltd., or Lequan Technology or our WFOE, in April 2015.

In January 2015, we formed a PRC domestic company, Beijing Yunmi Technology Co., Ltd, or Beijing Viomi, to develop and manage our big data, software and product design. In July 2015, we issued class A ordinary shares of Viomi Technology Co., Ltd. in exchange for the equity interests in Foshan Viomi held by Mr. Chen on behalf of the management, class B ordinary shares in exchange for the equity interests in Foshan Viomi awned by Mr. Chen, and class B ordinary shares to Red Better Limited and Shunwei Talent Limited in exchange for the equity interests in Foshan Viomi held by Tianjin Jinxing. Concurrently, we obtained control over Foshan Viomi and Beijing Viomi by entering into a series of contractual arrangements with them and their respective shareholders. We collectively refer to Foshan Viomi and Beijing Viomi as our VIEs in this prospectus. We use contractual arrangements with VIEs due to PRC restrictions or prohibitions on foreign ownership of internet and other related businesses in China. Although our provision of e-commerce services falls within the permitted category according to the Negative List (as defined elsewhere in this prospectus) that took effect on July 28, 2018, foreign investments in this business are still restricted by other qualifications and requirements under related regulations in China. In 2016 and 2017, we derived virtually all of our revenues from our VIEs. We rely on dividends and other distributions paid to us by our WFOE, which in turn depends on the service fees that our VIEs an annual service fee at an amount up to 100% of the respective VIE's annual net income. In addition, our WFOE is entitled to receive certain fees for other technical services at the amount mutually agreed upon by our WFOE and the respective VIE. Our WFOE did not collect any service fees from our VIEs in the last two fiscal years, and will make discretionary determinations on the amount of fees to collect based on the performance of our VIEs and our business needs going forward. We do not have unfettered acce

As a result of our direct ownership in our WFOE and the contractual arrangements with the VIEs, we are regarded as the primary beneficiary of our VIEs, and we treat them as our consolidated affiliated entities under U.S. GAAP. We have consolidated the financial results of our VIEs in our consolidated financial statements in accordance with U.S. GAAP.

The following diagram illustrates our corporate structure, including our significant subsidiaries and VIEs as of the date of this prospectus:



- Equity interest (100% unless otherwise specified)
- Contractual arrangements, including the exclusive option agreements, the equity pledge agreements, the shareholder voting proxy agreements, the exclusive consultation and services agreements and the spousal consent letters.

(2) Mr. Chen holds 60% equity interests in Beijing Viomi. Two employees of our shareholders, Red Better Limited and Shunwei Talent Limited, each hold 20% equity interests in Beijing Viomi.

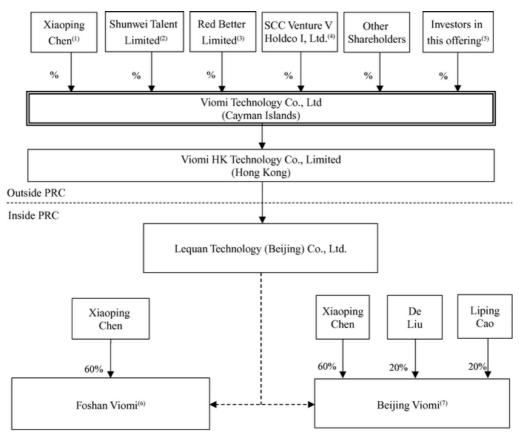
The following is a summary of the currently effective contractual arrangements relating to our VIEs.

Notes:

<sup>(1)</sup> Mr. Xiaoping Chen, our founder, chairman of our board of directors, chief executive officer and a beneficial owner of the shares of our company, holds 60% equity interests in Foshan Viomi. Tianjin Jinxing Investment Company, an affiliate of principal shareholder Red Better Limited, holds the remaining 40% equity interests in Foshan Viomi.

<sup>67</sup> 

The following diagram illustrates our anticipated corporate structure, including our significant subsidiaries and VIEs, upon the completion of this offering (assuming no exercise of the overallotment option):



Equity interest (100% unless otherwise specified)

Contractual arrangements, including the exclusive option agreements, the equity pledge agreements, the shareholder voting proxy agreements, the exclusive consultation and services agreements and the spousal consents.

(3) Represents the shares held by Red Better Limited. Please see the section titled "Principal [and Selling] Shareholders" for more information on Red Better Limited's beneficial ownership in our company prior to and immediately after this offering.

<sup>(1)</sup> Represents the shares Mr. Xiaoping Chen holds directly through his wholly-owned company, Viomi Limited. Please see the section titled "Principal [and Selling] Shareholders" for more information on Mr. Xiaoping Chen's beneficial ownership in our company prior to and immediately after this offering.

<sup>(2)</sup> Represents the shares held by Shunwei Talent Limited. Please see the section titled "Principal [and Selling] Shareholders" for more information on Shunwei Talent Limited's beneficial ownership in our company prior to and immediately after this offering.

- (4) Represents the shares held by SCC Venture V Holdco I, Ltd. Please see the section titled "Principal [and Selling] Shareholders" for more information on SCC Venture V Holdco I, Ltd's beneficial ownership in our company prior to and immediately after this offering.
- (5) The computation of beneficial ownership percentages assumes the underwriters do not exercise their over-allotment option. See "Principal [and Selling] Shareholders."
- (6) Mr. Xiaoping Chen, our founder, chairman of our board of directors, chief executive officer and a beneficial owner of the shares of our company, holds 60% equity interests in Foshan Viomi. Tianjin Jinxing Investment Company, an affiliate of our principal shareholder Red Better Limited, holds the remaining 40% equity interests in Foshan Viomi.
- (7) Mr. Xiaoping Chen, our founder, chairman of our board of directors, chief executive officer and a beneficial owner of the shares of our company, holds 60% equity interests in Beijing Viomi. Each of De Liu and Liping Cao, who are respectively employees of our shareholders: Red Better Limited and Shunwei Talent Limited, holds 20% equity interests in Beijing Viomi.

# Contractual Arrangements with Our VIEs and Their Shareholders

#### Agreements that provide us with effective control over our VIEs

Shareholder Voting Proxy Agreement. Pursuant to the Shareholder Voting Proxy Agreement, dated July 21, 2015, by and among our company, our WFOE and each of the shareholders of Foshan Viomi. Each of the shareholders of Foshan Viomi has irrevocably authorized any person designated by our WFOE to act as his, her or its attorney-in-fact to exercise all of his, her or its rights as a shareholder of Foshan Viomi, including, but not limited to, the right to convene and attend shareholders' meetings, vote on any resolution that requires a shareholder vote, such as the appointment and election of directors, and other senior management personnel who shall be appointed or removed by the shareholders as well as the sale or transfer of all or part of the equity interests owned by such shareholder. Such shareholder voting proxy agreements will remain effective, unless otherwise terminated in advance pursuant to agreement in writing from all parties.

On July 21, 2015, our WFOE, Beijing Viomi and each of the shareholders of Beijing Viomi entered into a Shareholder Voting Proxy Agreement, which contain terms substantially similar to the Shareholder Voting Proxy Agreement executed by the shareholders of Foshan Viomi described above.

*Equity Pledge Agreements.* Pursuant to the Equity Pledge Agreement, dated July 21, 2015, among our WFOE, Foshan Viomi and the shareholders of Foshan Viomi, the shareholders of Foshan Viomi have pledged 100% equity interests in Foshan Viomi to our WFOE to guarantee the performance by the shareholders of their obligations under the Exclusive Option Agreement, the Shareholder Voting Proxy Agreement and the Equity Pledge Agreement, as well as the performance by Foshan Viomi of its obligations under the Exclusive Option Agreement, the Shareholder Voting Proxy Agreement, the Exclusive Consultation and Service Agreement and the Equity Pledge Agreement. In the event of a breach by Foshan Viomi and will have priority in receiving the proceeds of the shareholders of Foshan Viomi and will have the right to dispose of the pledged equity interests in Foshan Viomi and will have priority in receiving the proceeds from such disposal. The shareholders of Foshan Viomi also undertake that, without the prior written consent of our WFOE, they will not dispose of, created on the pledged equity interests.

On July 21, 2015, our WFOE, Beijing Viomi and each of the shareholders of Beijing Viomi entered into an Equity Pledge Agreement, which contains terms substantially similar to the Equity Pledge Agreement described above.

We have completed the registration of the equity pledge with the competent office of the State Administration for Industry and Commerce in accordance with the PRC Property Rights Law.

# Agreements that allow us to receive economic benefits from our VIEs

*Exclusive Consultation and Service Agreements.* Pursuant to the Exclusive Consultation Service Agreement, dated July 21, 2015, between our WFOE and Foshan Viomi, our WFOE has the exclusive right to provide Foshan Viomi with the software technology development, technology consulting and technical services required by Foshan Viomi' business. Without our WFOE's prior written consent, Foshan Viomi may not accept any same or similar services subject to this agreement from any third party. Foshan Viomi agrees to pay our WFOE an annual service fee at an amount that is equal to 100% of its annual net income or the amount which is adjusted in accordance with our WFOE's sole discretion for the relevant year as well as the mutually agreed amount for certain other technical services, both of which should be paid within three months after the end of the relevant calendar year. Our WFOE has the exclusive ownership of all the intellectual property rights created as a result of the performance of the Exclusive Consultation and Service Agreement, to the extent permitted by applicable PRC laws. To guarantee Foshan Viomi's performance of its obligations thereunder, the shareholders have pledged their equity interests in Foshan Viomi to our WFOE pursuant to the Equity Pledge Agreement. The Exclusive Consultation and Service Agreement will remain effective for an indefinite term, unless otherwise terminated pursuant to mutual agreement in writing or applicable PRC laws.

On July 21, 2015, our WFOE, Beijing Viomi and each of the shareholders of Beijing Viomi entered into an Exclusive Consultation and Service Agreement, which contains terms substantially similar to the Exclusive Consultation and Service Agreement described above.

# Agreements that provide us with the option to purchase the equity interests in and assets of our VIEs

*Exclusive Option Agreements.* Pursuant to the Exclusive Option Agreement, dated July 21, 2015, among our WFOE, Foshan Viomi and each of the shareholders of Foshan Viomi, the shareholders of Foshan Viomi have irrevocably granted our WFOE an exclusive option to purchase all or part of their equity interests in Foshan Viomi, and Foshan Viomi has irrevocably granted our WFOE an exclusive option to purchase all or part of its assets. Our WFOE or its designated person may exercise such options to purchase equity at their respective paid-in registered capital in Foshan Viomi, or the lowest price permitted under applicable PRC laws, whichever lower. Our WFOE or its designated person may exercise such options to purchase assets at the lowest price permitted under applicable PRC laws. The shareholders of Foshan Viomi undertake that, without our WFOE's prior written consent, they will not, among other things, (i) transfer or otherwise dispose of their equity interests in Foshan Viomi's material assets (except in the ordinary course of business), or (vi) amend Foshan Viomi's articles of association. In addition, Foshan Viomi undertake that, without our WFOE's prior encumbrance on any of its assets, or transfer or otherwise dispose of its material assets (except in the ordinary course of business). The Exclusive Option Agreement will remain effective until the entire equity interests in and all the assets of Foshan Viomi have been transferred to our WFOE or its designated person.

On July 21, 2015, our WFOE, Beijing Viomi and each of the shareholders of Beijing Viomi entered into an Exclusive Option Agreement, which contains terms substantially similar to the Exclusive Option Agreement described above.

In the opinion of Han Kun Law Offices, our PRC legal counsel:

the ownership structures of our VIEs in China and our WFOE, both currently and immediately after giving effect to this offering, are not in violation of applicable PRC laws and
regulations currently in effect; and

the contractual arrangements between our company, our WFOE, our VIEs and their respective shareholders governed by PRC law are valid, binding and enforceable, and will not result in any violation of applicable PRC laws.

However, our PRC legal counsel has also advised us that there are substantial uncertainties regarding the interpretation and application of current and future PRC laws, regulations and rules. Accordingly, the PRC regulatory authorities may take a view that is contrary to the opinion of our PRC legal counsel. It is uncertain whether any new PRC laws or regulations relating to variable interest entity structures will be adopted or if adopted, what they would provide. If we or our VIE are found to be in violation of any existing or future PRC laws or regulations, or fail to obtain or maintain any of the required permits or approvals, the relevant PRC regulatory authorities would have broad discretion to take action in dealing with such violations or failures. See "Risk Factors— Risks Related to Our Corporate Structure—If the PRC government finds that the agreements that establish the structure for operating some of our business operations in China do not comply with PRC regulations relating to the relevant industries, or if these regulations or the interpretation of existing regulations change in the future, we could be subject to severe penalties, or be forced to relinquish our interest in those operations" and "Risk Factors—Risks Related to Doing Business in China—Uncertainties with respect to the PRC legal system and changes in laws and regulations in China could adversely affect us."

# SELECTED CONSOLIDATED FINANCIAL AND OPERATING DATA

The following selected consolidated financial data for the years ended December 31, 2016 and 2017 and as of December 31, 2016 and 2017 are derived from our audited consolidated financial statements included elsewhere in this prospectus. The following selected consolidated financial data for the six months ended June 30, 2017 and 2018 and as of June 30, 2017 and 2018 are derived from our unaudited interim condensed consolidated financial statements included elsewhere in this prospectus. Our consolidated financial statements are prepared and presented in accordance with U.S. GAAP. Our historical results do not necessarily indicate results expected for any future periods. You should read this Selected Consolidated Financial and Operating Data section together with our consolidated financial statements and the related notes and "Management's Discussion and Analysis of Financial Condition and Results of Operations" included elsewhere in this prospectus.

The following table presents our selected consolidated statements of comprehensive (loss) income data for the years ended December 31, 2016 and 2017 and the six months ended June 30, 2017 and 2018.

	For the	year ended Decem	ber 31,	For the s	ix months ended J	une 30,
	2016	201		2017	201	
	RMB	RMB (in them	US\$	RMB hare and per shar	RMB	US\$
Selected Consolidated Statements of Comprehensive (Loss)		(in thou	sanus, except for s	nare and per shar	e uala)	
Income:						
Net revenues <sup>(1)</sup>	312,574	873,219	131,964	270,625	1,040,179	157,196
Cost of revenues	(232,544)	(598,036)	(90,377)	(190,461)	(750,630)	(113,438
Gross profit	80,030	275,183	41,587	80,164	289,549	43,758
Operating expenses <sup>(2)</sup> :						
Research and development expenses <sup>(2)</sup>	(29,926)	(60,749)	(9,181)	(22,177)	(49,047)	(7,412
Selling and marketing expenses <sup>(2)</sup>	(20,929)	(95,296)	(14,401)	(32,422)	(146,589)	(22,153
General and administrative expenses <sup>(2)</sup>	(14,386)	(15,818)	(2,390)	(5,869)	(14,837)	(2,242
Total operating expenses	(65,241)	(171,863)	(25,972)	(60,468)	(210,473)	(31,807
Other (expenses) income	(481)	2,236	338	1,866	148	22
Income from operations	14,308	105,556	15,953	21,562	79,224	11,973
Interest (expenses) income	(296)	2,402	363	926	2,659	402
Income before income tax benefit (expenses)	14,012	107,958	16,316	22,488	81,883	12,375
Income tax benefit (expenses)	2,247	(14,718)	(2,224)	(3,569)	(11,592)	(1,753
Net income	16,259	93,240	14,092	18,919	70,291	10,622
Net income attributable to the Company	16,259	93,240	14,092	18,919	70,291	10,622
Net (loss) income attributable to ordinary shareholders of the						
Company	(3,453)	8,033	1,214	776	2,830	428
Net (loss) income per share attributable to ordinary shareholders of the Company:						
Net (loss) income per ordinary share—basic	(0.28)	0.39	0.06	0.05	0.11	0.02
Net (loss) income per ordinary share—diluted	(0.28)	0.31	0.05	0.04	0.09	0.01
Weighted average number of ordinary shares used in						
computing net (loss) income per share:						
Ordinary shares—basic	12,230,136	20,684,681	20,684,681	16,909,090	24,919,286	24,919,286
Ordinary shares—diluted	12,230,136	25,579,806	25,579,806	21,557,912	31,434,510	31,434,510

Notes:

- (1) Includes RMB299.8 million and RMB739.5 million (US\$111.8 million) from sales to Xiaomi for the years ended December 31, 2016 and 2017, respectively, and RMB243.2 million and RMB651.5 million (US\$98.5 million) from sales to Xiaomi for the six months ended June 30, 2017 and 2018, respectively.
- (2) Share-based compensation expenses were allocated as follows:

		ne year end cember 31,			the six mor ded June 3	
	2016	201	7	2017	201	18
	RMB	RMB	US\$	RMB	RMB	US\$
			(in thou	isands)		
General and administrative expenses	6,863	3,303	499	2,244	986	149
Research and development expenses	3,464	1,903	288	1,492	4,228	639
Selling and marketing expenses	251	615	93	333	2,560	387
Total	10,578	5,821	880	4,069	7,774	1,175

The following table presents our selected consolidated balance sheet data as of December 31, 2016 and 2017 and June 30, 2018.

As	of December 31	l,	As of Jun	ie 30,
2016			2018	
RMB			RMB	US\$
		(in thousands)		
156,930	279,952	42,307	256,952	38,832
45,021	249,548	37,713	333,731	50,435
276,166	665,431	100,563	1,002,885	151,560
281,945	671,565	101,490	1,016,855	153,671
136,886	432,385	65,345	697,287	105,376
136,886	432,845	65,415	697,463	105,403
423,999	407,928	61,647	417,556	63,103
10	15	2	8	1
(278,940)	(169,208)	(25,572)	(98,164)	(14,835)
	2016 RMB 156,930 45,021 276,166 281,945 136,886 136,886 423,999 10	2016         201           RMB         RMB           156,930         279,952           45,021         249,548           276,166         665,431           281,945         671,565           136,886         432,385           136,886         432,845           423,999         407,928           10         15	RMB         RMB         USS (in thousands)           156,930         279,952         42,307           45,021         249,548         37,713           276,166         665,431         100,563           281,945         671,565         101,490           136,886         432,385         65,345           136,886         432,845         65,415           423,999         407,928         61,647           10         15         2	2016         2017         2018           RMB         RMB         US\$ (in thousands)         RMB           156,930         279,952         42,307         256,952           45,021         249,548         37,713         333,731           276,166         665,431         100,563         1,002,885           281,945         671,565         101,490         1,016,855           136,886         432,885         65,345         697,287           136,886         432,845         65,415         697,463           423,999         407,928         61,647         417,556           10         15         2         8

The following table presents our selected consolidated cash flow data for the years ended December 31, 2016 and 2017 and the six months ended June 30, 2017 and 2018.

		the year ended ecember 31,		For		
	2016	2017		2017	2018	3
	RMB	RMB	US\$	RMB	RMB	US\$
			(in thous	sands)		
Selected Consolidated Cash Flow Data:						
Net cash provided by (used in) operating activities	15,499	123,906	18,725	7,737	(17,880)	(2,700)
Net cash (used in) provided by investing activities	(1,609)	(1,234)	(186)	(245)	25,336	3,828
Net cash provided by (used in) financing activities	12,999	2,671	404	—	(34,195)	(5,168)
Effect of exchange rate changes on cash and cash equivalents	2,913	(2,321)	(351)	(947)	3,739	565
Net increase (decrease) in cash and cash equivalents	29,802	123,022	18,592	6,545	(23,000)	(3,475)
Cash and cash equivalents at beginning of the year/period	127,128	156,930	23,715	156,930	279,952	42,307
Cash and cash equivalents at end of the year/period	156,930	279,952	42,307	163,475	256,952	38,832

The following table sets forth the breakdown of our net revenues by business line both as an absolute amount and as a proportion of net revenues for the periods indicated.

		For the ye	ar ended Decen	ıber 31,			For the size	x months ended	June 30,	
	2016			2017		2017		-	2018	
	RMB	%	RMB	US\$	%	RMB	%	RMB	US\$	%
				(in thousa	nds, excep	t for percentag	es)			
Net revenues:										
IoT-enabled smart home products	273,282	87.4	712,317	107,648	81.6	232,687	86.0	828,212	125,163	79.6
Smart water purification systems	250,442	80.1	570,784	86,259	65.4	194,005	71.7	432,443	65,353	41.6
Smart kitchen products	—		50,656	7,655	5.8	3,299	1.2	285,595	43,160	27.4
Other smart products	22,840	7.3	90,877	13,734	10.4	35,383	13.1	110,174	16,650	10.6
Consumable products	19,376	6.2	87,500	13,223	10.0	26,944	10.0	87,610	13,240	8.4
Value-added businesses <sup>(1)</sup>	19,916	6.4	73,402	11,093	8.4	10,994	4.0	124,357	18,793	12.0
Total	312,574	100.0	873,219	131,964	100.0	270,625	100.0	1,040,179	157,196	100.0

74

(1) Including sales of other products and rendering of services. See footnote (9) to the Consolidated Financial Statements and footnote (8) to the Unaudited Interim Condensed Consolidated Financial Statements for more details.

Note:

The following table presents our gross profit and gross profit margin by business line for the years ended December 31, 2016 and 2017 and the six months ended June 30, 2017 and 2018.

	F	For the year ended December 31,						months ended	l June 30,	
	2016			2017		2017	2017		2018	
	RMB	%	RMB	US\$	%	RMB	%	RMB	US\$	%
				(in thous	ands exce	pt percenta	ges)			
Gross profit and gross profit margin:										
IoT-enabled smart home products	66,603	24.4	212,578	32,126	29.8	66,457	28.6	221,389	33,457	26.7
Smart water purification systems	58,594	23.4	170,996	25,842	30.0	55,561	28.6	143,500	21,686	33.2
Smart kitchen products	—	_	15,669	2,368	30.9	595	18.0	48,633	7,350	17.0
Other smart products	8,009	35.1	25,913	3,916	28.5	10,301	29.1	29,256	4,421	26.6
Consumable products	8,732	45.1	39,377	5,951	45.0	12,727	47.2	43,773	6.615	50.0
Value-added businesses	4,695	23.6	23,228	3,510	31.6	980	8.9	24,387	3,686	19.6
Total	80,030	25.6	275,183	41,587	31.5	80,164	29.6	289,549	43,758	27.8

The following table presents certain of our operating data for the periods or as of the dates indicated.

Selected Operating Data:	As of December 31, 2016 2017	As of June 30, 2018
Household users <sup>(1)</sup>	348,084 894,076	3 1,222,336
	For the Year Ended December 31, 2016 2017	For the Six Months Ended June 30, 2018
IoT products shipped <sup>(2)</sup>	382,479 1,194,655	9 1,245,564

Notes:

(1) Represents the number of households where at least one of our IoT products was connected to the internet as of the respective date, which can be used to evaluate the growth of our user base and forms a key part of our data analytics, brand building and monetization strategies. The more household users the we have, the more opportunities we will have to conduct data analytics, generate greater brand awareness and create monetization opportunities through the sale of additional complementary products and services.

(2) Represents the volume of IoT products sold within the respective time periods. Sales of IoT products represents the sales volume of our products, which we believe is reflective of end-consumer demand, which in turn is a key driver in the growth in our scale and results of operations.

# MANAGEMENT'S DISCUSSION AND ANALYSIS OF FINANCIAL CONDITION AND RESULTS OF OPERATIONS

You should read the following discussion and analysis of our financial condition and results of operations in conjunction with our consolidated financial statements and related notes included elsewhere in this prospectus. Our actual results may differ materially from those we currently anticipate as a result of many factors, including those we describe under "Risk Factors" and elsewhere in this prospectus. See "Special Note Regarding Forward-Looking Statements."

#### Overview

We have developed a unique Home OS platform consisting of an ecosystem of innovative IoT products, together with a suite of complementary consumable products and value-added businesses. This platform enables users to intelligently interact with a broad portfolio of IoT products in an intuitive and human-like manner to make daily life more convenient, efficient and enjoyable, while allowing us to capture various scenario-driven consumption events in the home environment. As of June 30, 2018, our Home OS platform had over 1.2 million household users.

We are a strategic partner of Xiaomi. Our strategic partnership with Xiaomi gives us access to Xiaomi's ecosystem users, market and data resources and related support. Meanwhile, our strong research and development capabilities and innovative products and services also enrich Xiaomi's suite of offerings, resulting in a mutually beneficial relationship between Xiaomi and us.

We generate revenues mainly from sales of our IoT products and consumable products and from our value-added businesses. We generate a significant portion of our revenues through sales of our IoT products, while we expect the revenues from value-added businesses to quickly pick up in 2018.

We have grown rapidly since our inception. Our net revenues were RMB873.2 million (US\$132.0 million) in 2017, representing an increase of 179.4% from RMB312.6 million in 2016. Our net revenues increased by 284.4% from RMB270.6 million for the six months ended June 30, 2017 to RMB1,040.2 million (US\$157.2 million) for the same period of 2018. Our net increased by 473.5% from RMB16.3 million in 2016 to RMB93.2 million (US\$14.1 million) in 2017. Our net increased by 271.5% from RMB18.9 million for the six months ended June 30, 2017 to RMB70.3 million (US\$10.6 million) for the same period of 2018.

### **Key Factors Affecting Our Results of Operations**

Key factors affecting our results of operations include the following:

### Consumption upgrade and greater adoption of IoT-enabled smart home technology in China

Our business and operating results are affected by general factors influencing China's broader consumer products and home appliances industries, including overall macroeconomic growth and increase in disposable income, overall consumption upgrade trends as well as public knowledge, acceptance and adoption of new and innovative technology such as IoT-enabled smart home technology.

In line with sustained economic growth and increases in disposable income in recent years, China has seen a clear consumption upgrade trend and expectations for higher living standards. Chinese consumers now have greater purchasing power and an increasing preference for high quality and aspirational products with innovative features and functionalities, according to the iResearch Report. In addition, Chinese consumers, particularly the young, modern, "new middle class" population, who are our key target demographic, are becoming increasingly receptive to next-generation products that incorporate AI and IoT technologies to create a modern living experience. New technologies such as voice- and motion-activated controls have also gained increasing prominence as these technologies become more mainstream and consumers become more educated about their applications. These macroeconomic and industry trends

have played and will continue to play a significant role in driving demand for our products and our results of operations. Unfavorable changes in any of these general industry conditions could negatively affect demand for our products and materially adversely affect our results of operations.

#### Increasing brand recognition and expanding user base

The uniqueness and effectiveness of our products and related benefits, together with our strategic partnership with Xiaomi, have enabled us to enjoy strong word-of-mouth and extensive media coverage, which have provided us with strong momentum in increasing our brand recognition and the expansion of our user base, which have been key contributors to the growth of our business. The number of our household users increased by 251.2% from approximately 348 thousand as of December 31, 2016 to over 1.2 million as of June 30, 2018. As we continue to gain scale and invest in our brand, we expect our brand to gain even greater recognition among consumers, which will facilitate increasing demand for our products as well as further growth in our user base and in turn, our results of operations.

# New product launches

Our introduction and sales of new products that are well received by consumers, both self-branded and Xiaomi-branded, is an important contributor to our sustainable growth. We successfully introduced 17 and 18 new product lines in 2016 and 2017, respectively, and in 2018, we have introduced additional new products such as our 21Face smart refrigerator and the Viomi dishwasher and will be launching new products such as our Eyebot smart range hood, VioV smart speaker, and smart mirror, which we expect to drive continued strong growth in our results of operations.

As we continue to grow our business and introduce additional new products to improve connectivity and synergies across our Home OS platform and further promote the IoT @ Home lifestyle experience, we expect to deliver further growth through repeat customer purchases, bundled sales, as well as additional monetization of our consumable products and value-added businesses.

#### Expansion and performance of our network of experience stores

At the heart of our factory-to-consumer, or F2C, new retail sales strategy is a network of approximately 700 Viomi offline experience stores across China, the majority of which were stand-alone stores, as of June 30, 2018. Please see "Business—Omnichannel F2C New Retail Platform—Offline" for more details. The rollout of these stores over the past several years has been an important positive driver on our results of operations by strengthening our brand awareness, increasing our overall market presence and supporting the attractive pricing of our products by eliminating unnecessary layers of middlemen as part of our F2C sales model.

Going forward and working together with our network partners, we intend to continue to roll out additional experience stores across the country and continue to invest in in-store training and enhance our in-store experience to drive the continued growth in our revenues and results of operations. We do not, however, expect the expansion of our offline experience network to have a material impact on our overall margins.

#### Product and business mix

We generate a significant portion of our revenues through the sales of our IoT products and we are continuing to introduce new products to the market. For the years ended December 31, 2016 and 2017 and the six months ended June 30, 2018, sales of our IoT products accounted for 87.4%, 81.6% and 79.6% of our net revenues, respectively. Different product categories may have different attributable gross margins due to various factors, including our pricing strategy, target customer demographics as well as raw material and production costs, among others. We may price certain flagship products, such as our smart

refrigerators, at competitive prices to facilitate initial customer acquisition and entry in the family home, which may negatively affect our gross margins in the near term.

In addition, the proportionate contributions of our various business lines to our net revenues may change over time as we continue to grow our business and increase the number of our household users. As such, our combined gross margin may be affected both by any change in revenues attributable to, and any change in the gross margin of, each business line.

# Investment in R&D, marketing and brand promotion

Our success is significantly dependent on our ability to continually bring to market products and services that are popular among consumers, particularly relative to those offered by our competitors. Accordingly, we dedicate significant resources towards research and development. For the years ended December 31, 2016 and 2017 and the six months ended June 30, 2018, research and development expenses were RMB29.9 million, RMB60.7 million (US\$9.2 million) and RMB49.0 million (US\$7.4 million), accounting for 9.6%, 7.0% and 4.7% of our net revenues, respectively. Going forward, we will further invest in our research and development efforts as we continue to introduce new and innovative products to create a unique and holistic IoT @ Home lifestyle experience for the benefit of consumers.

Similarly, attracting new users and growing the number of our household users by continuing to strengthen our brand awareness as well as educating consumers about the benefits of our Home OS platform and the IoT @ Home lifestyle experience are our key growth strategies. For the years ended December 31, 2016 and 2017 and the six months ended June 30, 2018, our selling and marketing expenses were RMB20.9 million, RMB95.3 million (US\$14.4 million) and RMB146.6 million (US\$22.2 million), accounting for 6.7%, 10.9% and 14.1% of our revenues, respectively. Going forward, we intend to continue investing significant resources in our marketing, advertising and brand promotion efforts.

### Relationship with Xiaomi

Historically, we derived a substantial majority of our revenues from our sales to Xiaomi, our strategic partner, shareholder and related party. For the years ended December 31, 2016 and 2017, revenues generated from our sales to Xiaomi represented 95.9% and 84.7% of our net revenues, respectively. For the six months ended June 30, 2017 and 2018, revenues generated from our sales to Xiaomi represented 89.9% and 62.6% of our net revenues, respectively. Xiaomi is an important customer of ours, and our strategic partnership with Xiaomi gives us access to Xiaomi's ecosystem users, market and data resources and related support. Therefore, while we expect the proportion of our revenues generated from our sales to Xiaomi to gradually decrease going forward, maintaining a mutually beneficial relationship with Xiaomi will continue to be important to our operations and future growth.

#### Seasonality

While seasonality has not been particularly prevalent in our historical results of operations due to the rapid growth of our business, we generally expect to experience higher sales in the second and fourth quarters, primarily attributable to the major shopping festivals across e-commerce platforms such as "618," "Singles' Day" and "Double Twelve." Given the impact of this seasonality, timely and effective forecasting and product supply and introductions for the peak seasons are critical to our operations.

### Key Components of Our Results of Operations

#### Net revenues

We derive our revenues from three key business lines, (i) IoT-enabled smart home products, (ii) consumable products, and (iii) value-added businesses. Our IoT-enabled smart home products include our flagship smart water purification systems, smart kitchen products and other smart products.

Consumable products include products complementary to our IoT products, such as water filters. Our value-added businesses include the sales of other related household products such as water quality meters, water filter pitchers, and stainless steel insulated water bottles, among others, as well as rendering of various services.

The following table sets forth the breakdown of our net revenues by business lines both as an absolute amount and as a proportion of net revenues for the periods indicated.

	For the ye	ear ended Decem	iber 31,			For the s	ix months ended Ju	ine 30,	
2016			2017		2017			2018	
RMB	%	RMB	US\$	%	RMB	%	RMB	US\$	%
			(in thou	sands, exce	pt for percenta	nges)			
273,282	87.4	712,317	107,648	81.6	232,687	86.0	828,212	125,163	79.6
250,442	80.1	570,784	86,259	65.4	194,005	71.7	432,443	65,353	41.6
—	_	50,656	7,655	5.8	3,299	1.2	285,595	43,160	27.4
22,840	7.3	90,877	13,734	10.4	35,383	13.1	110,174	16,650	10.6
19,376	6.2	87,500	13,223	10.0	26,944	10.0	87,610	13,240	8.4
19,916	6.4	73,402	11,093	8.4	10,994	4.0	124,357	18,793	12.0
312,574	100.0	873,219	131,964	100.0	270,625	100.0	1,040,179	157,196	100.0
	2016 RMB 273,282 250,442  22,840 19,376 19,916	2016         %           273,282         87.4           250,442         80.1	2016         RMB         %         RMB           273,282         87.4         712,317           250,442         80.1         570,784           —         —         50,656           22,840         7.3         90,877           19,376         6.2         87,500           19,916         6.4         73,402	RMB         %         RMB         USS           273,282         87.4         712,317         107,648           250,442         80.1         570,784         86,259           -         -         50,656         7,655           22,840         7.3         90,877         13,734           19,376         6.2         87,500         13,223           19,916         6.4         73,402         11,093	2016         2017           RMB         %         RMB         USS         %           273,282         87.4         712,317         107,648         81.6           250,442         80.1         570,784         86,259         65.4           -         -         50,656         7,655         5.8           22,840         7.3         90,877         13,734         10.4           19,376         6.2         87,500         13,223         10.0           19,916         6.4         73,402         11,093         8.4	2016         2017         2017           RMB         %         RMB         USS         %         RMB           (in thousands, except for percents)         (in thousands, except for percents)         2017         RMB         (in thousands, except for percents)           273,282         87.4         712,317         107,648         81.6         232,687           250,442         80.1         570,784         86,259         65.4         194,005           -         -         50,656         7,655         5.8         3,299           22,840         7.3         90,877         13,734         10.4         35,383           19,376         6.2         87,500         13,223         10.0         26,944           19,916         6.4         73,402         11,093         8.4         10,994	$\begin{array}{c c c c c c c c c c c c c c c c c c c $	2016         2017         2017           RMB         %         RMB         US\$         %         RMB         %           273,282         87.4         712,317         107,648         81.6         232,687         86.0         828,212           250,442         80.1         570,784         86,259         65.4         194,005         71.7         432,443           -         -         50,656         7,655         5.8         3,299         1.2         285,595           22,840         7.3         90,877         13,734         10.4         35,383         13.1         110,174           19,376         6.2         87,500         13,223         10.0         26,944         10.0         87,610           19,916         6.4         73,402         11,093         8.4         10,994         4.0         124,357	2016         2017         2017         2018           RMB         %         RMB         USS         %         %         %         RMB         USS         %         %         RMB         USS         %

Note:

(1) Including sales of other products and rendering of services. See footnote (9) to the Consolidated Financial Statements and footnote (8) to the Unaudited Interim Condensed Consolidated Financial Statements for more details.

The following table sets forth the breakdown of our net revenues by brand and sales channel in both absolute amount and as a proportion of our net revenues, for the periods presented.

		For the ye	ar ended Decer	nber 31,			For the si	ix months ended J	une 30,	
	2016			2017		2017			2018	
	RMB	%	RMB	US\$	%	RMB	%	RMB	US\$	%
Net revenues:										
Xiaomi-branded products	280,501	89.7	654,950	98,978	75.0	221,739	82.0	564,501	85,310	54.3
Viomi-branded products and others										
to Xiaomi <sup>(1)</sup>	19,326	6.2	84,514	12,772	9.7	21,430	7.9	87,037	13,153	8.3
via our own and other sales channels <sup>(2)</sup>	12,747	4.1	133,755	20,214	15.3	27,456	10.1	388,641	58,733	37.4
Total	312,574	100.0	873,219	131,964	100.0	270,625	100.0	1,040,179	157,196	100.0

Notes:

(1) Including mainly water purifier filters used in Xiaomi-branded water purification systems.

(2) Including our online stores, various online platforms, and offline experience stores.

### Smart water purification systems

Our smart water purification systems were the first product category we launched and sales of them have contributed a large portion of our historical revenues. While we expect the sales of smart water purification systems to continue to grow in absolute terms, as we continue to roll out new IoT products in other categories over time and generate additional revenues from our consumable products and value-

added businesses, we expect our sources of revenues to continue to diversify both in terms of product as well as business mix. As a result, we expect the proportion of revenues attributable to the sales of smart water purification systems to decrease.

### Smart kitchen products

With the goal of providing a truly holistic IoT @ Home lifestyle experience, we have continued to diversify and expand our product offerings, including our range of smart kitchen products. Smart kitchen products refer to our range of IoT products that cater to the kitchen scenario in the home environment, including refrigerators, oven steamers, dishwashers, range hoods and gas stoves. As the sales of these product categories continue to ramp up and we continue to introduce additional new products, we expect the proportion of revenues attributable to the sales of smart kitchen products to increase.

# Other smart products

In addition to our smart water purification systems and smart kitchen products, we also offer a diverse array of other IoT products as part of our Home OS platform. In the historical periods, we derived revenues under this product line from sales of our smart water kettles. In 2018, we began to introduce a portfolio of other smart appliances, including washing machines, water heaters, among others. As the sales of these categories continue to ramp up and we continue to introduce additional new products, we expect the percentage of net revenues attributable to the sales of other smart products to increase.

# Consumable products

We also generate revenues through sales of a range of consumable products complementary to our IoT products, such as water purifier filters. Sales of these consumables generate additional, recurring and ongoing revenues streams across the life cycle of the IoT products with minimal customer acquisition costs. The growth of our consumable products business will depend on the size of our IoT products' household users.

#### Value-added businesses

Revenues from the value-added businesses include revenues from the sales of other related household products such as water quality meters, water filter pitchers, and stainless steel insulated water bottles, among others, as well as service fees from rendering various services. Historically, revenues from the value-added businesses have predominantly comprised of related household product sales. As we ramp up our value-added businesses together with our ecosystem partners, we expect to generate additional revenues from, for example, service fees related to e-commerce transactions conducted through integrated platforms embedded within our IoT products.

#### Brands

In terms of brand, we historically derived a large portion of our revenues from Xiaomi-branded products, in particular, Xiaomi-branded smart water purification systems. We sell Xiaomibranded products directly to Xiaomi, who then sells these products through its retail channels to consumers. In recent years, we have made significant efforts to ramp-up sales of Viomi-branded products through new product development and the introduction of new product categories. We sell Viomi-branded products via a number of sales channels, including Xiaomi channels, our omnichannel retail network, as well as third-party online platforms.

#### Cost of revenues

Our cost of revenues primarily consists of material costs, estimated warranty costs, manufacturing and fulfillment costs, salaries and benefits for staff engaged in production activities and related expenses that

are directly attributable to the production of products. We procure a variety of raw materials and components from third-party suppliers, and outsource our manufacturing and order fulfillment activities to third parties. Our product costs fluctuate with the costs of raw materials and underlying product components as well as the prices we are able to negotiate with our contract manufacturers and raw material and component suppliers.

The following table sets forth our cost of revenues, in absolute amount and as a proportion of our total net revenues, for the periods presented.

	Fo	Fo	or the six	months ended June 30,						
	2016	2016		2017		2017			2018	
	RMB	%	RMB	US\$	%	RMB	%	RMB	US\$	%
				(in thousa	nds, exce	pt for percent	ages)			
							-			
Cost of revenues	232,544	74.4	598,036	90,377	68.5	190,461	70.4	750,630	113,438	72.2

# Gross profit and gross profit margin

Our gross profit margin is affected by changes in our product and business mix as well as our cost of revenues. Please see "—Key Factors Affecting our Results of Operations—Product and business mix" for more details. The table below sets forth our gross profit in absolute amount and gross profit margins of products and services by category for the periods indicated.

	1	For the y	ear ended Decem	ber 31,		I	or the si	x months ended J	fune 30,	
	2016		2	2017		2017		2	2018	
	RMB	%	RMB	US\$	%	RMB	%	RMB	US\$	%
				(in thousar	ids, excep	pt for percenta	ges)			
Gross profit and gross profit margin:										
IoT-enabled smart home products	66,603	24.4	212,578	32,126	29.8	66,457	28.6	221,389	33,457	26.7
Smart water purification systems	58,594	23.4	170,996	25,842	30.0	55,561	28.6	143,500	21,686	33.2
Smart kitchen products	—	—	15,669	2,368	30.9	595	18.0	48,633	7,350	17.0
Other smart products	8,009	35.1	25,913	3,916	28.5	10,301	29.1	29,256	4,421	26.6
Consumable products	8,732	45.1	39,377	5,951	45.0	12,727	47.2	43,773	6.615	50.0
Value-added businesses	4,695	23.6	23,228	3,510	31.6	980	8.9	24,387	3,686	19.6
Total	80,030	25.6	275,183	41,587	31.5	80,164	29.6	289,549	43,758	27.8

# **Operating Expenses**

Our operating expenses can be classified into three categories: general and administrative, research and development, and selling and marketing. The following table sets forth the components of our operating expenses, both in absolute amount and as a proportion of our net revenues, for the periods presented.

		For the	year ended Decemb	er 31,			For the	six months ended June	e 30,		
	2016		201	7		2017		20	18		
	RMB	%	RMB	US\$	%	RMB	%	RMB	US\$	%	
	(in thousands, except for percentages)										
Operating expenses:											
General and administrative	14,386	4.6	15,818	2,390	1.8	5,869	2.2	14,837	2,242	1.4	
Research and development	29,926	9.6	60,749	9,181	7.0	22,177	8.2	49,047	7,412	4.7	
Selling and marketing	20,929	6.7	95,296	14,401	10.9	32,422	12.0	146,589	22,153	14.1	
Total	65,241	20.9	171,863	25,972	19.7	60,468	22.4	210,473	31,807	20.2	

*General and administrative*. General and administrative expenses consist primarily of professional service fees in anticipation of this offering as well as salaries, welfare, and share-based compensation expenses for management and administrative personnel. Within the total general and administrative expenses incurred in 2016, 2017 and the six months ended June 30, 2018, RMB6.9 million, RMB3.3 million (US\$0.5 million) and RMB0.99 million (US\$0.15 million) were share-based compensation expenses, respectively, which were mainly due to the options we granted to certain of our employees.

*Research and development.* Our research and development expenses primarily consist of salaries and benefits and share-based compensation expenses for research and development personnel, materials, general expenses and depreciation expenses associated with research and development activities. We expect our research and development expenses to increase in absolute amount as we expand our team of technology and product development professionals and continue to invest in our technology infrastructure to enhance our big data analytics and smart home solutions.

Selling and marketing. Our selling and marketing expenses primarily consist of (i) advertising and market promotion expenses, (ii) shipping expenses and (iii) salaries and welfare for sales and marketing personnel. We bear the advertising and marketing expenses for our Viomi-branded products. We do not bear such expenses for Xiaomi-branded products. We have invested heavily in selling and marketing initiatives in recent periods to promote the Viomi brand and new product launches, and to attract more household users to our Home OS platform, as reflected in the increase in our selling and marketing expenses in absolute amount and as a percentage of our net revenues. While we expect our selling and marketing expenses will continue to increase in absolute amount going forward as we continue to strengthen our brand recognition and expand our user base, we expect selling and marketing expenses as a percentage of our net revenues to gradually moderate and stabilize as the Viomi brand, our respective products and the benefits of our Home OS platform become more widely known and adopted by consumers.

### Other income

Other income primarily consists of government grants received from local government authorities to encourage our technology development and innovation. These amounts are paid in the discretion of the relevant governmental authorities, and there is no assurance that we will receive such grants in future periods.

### **Results of Operations**

The following table sets forth a summary of our consolidated income for the periods presented, both in absolute amount and as a proportion of our net revenues for the periods presented. This information should be read together with our consolidated financial statements and related notes included elsewhere in this prospectus.

	Fo	For the year ended December 31,			For the six months ended June 30,					
	2016	2016		2017		2017		.7		
	RMB	%	RMB	US\$	%	RMB	%	RMB	US\$	%
				(in thousa	nds, exce	pt for percen	tages)			
Net revenues <sup>(1)</sup>	312,574	100.0	873,219	131,964	100.0	270,625	100.0	1,040,179	157,196	100.0
Cost of revenues	(232,544)	(74.4)	(598,036)	(90,377)	(68.5)	(190,461)	(70.4)	(750,630)	(113,438)	(72.2)
Gross profit	80,030	25.6	275,183	41,587	31.5	80,164	29.6	289,549	43,758	27.8
Operating expenses <sup>(2)</sup> :										
Research and development expenses <sup>(2)</sup>	(29,926)	(9.6)	(60,749)	(9,181)	(7.0)	(22,177)	(8.2)	(49,047)	(7,412)	(4.7)
Selling and marketing expenses <sup>(2)</sup>	(20,929)	(6.7)	(95,296)	(14,401)	(10.9)	(32,422)	(12.0)	(146, 589)	(22, 153)	(14.1)
General and administrative expenses <sup>(2)</sup>	(14,386)	(4.6)	(15,818)	(2,390)	(1.8)	(5,869)	(2.2)	(14,837)	(2,242)	(1.4)
Total operating expenses	(65,241)	(20.9)	(171,863)	(25,972)	(19.7)	(60,468)	(22.3)	(210,473)	(31,807)	(20.2)
Other (expenses) income	(481)	(0.2)	2,236	338	0.3	1,866	0.7	148	22	0.0
Income from operations	14,308	4.6	105,556	15,953	12.1	21,562	8.0	79,224	11,973	7.6
Interest (expenses) income	(296)	(0.1)	2,402	363	0.3	926	0.3	2,659	402	0.3
Income before income tax benefit (expenses)	14,012	4.5	107,958	16,316	12.4	22,488	8.3	81,883	12,375	7.9
Income tax benefit (expenses)	2,247	0.7	(14,718)	(2,224)	(1.7)	(3,569)	(1.3)	(11,592)	(1,753)	(1.1)
Net income	16,259	5.2	93,240	14,092	10.7	18,919	7.0	70,291	10,622	6.8

Note:

(1) Includes RMB299.8 million and RMB739.5 million (US\$111.8 million) from sales to Xiaomi for the years ended December 31, 2016 and 2017, respectively, and RMB243.2 million and RMB651.5 million (US\$98.5 million) from sales to Xiaomi for the six months ended June 30, 2017 and 2018, respectively.

(2) Share-based compensation expenses were allocated as follows:

	For the Year ended			For the six months ended			
	December 31,			June 30,			
	2016	201		2017	201		
	RMB	RMB	US\$	RMB	RMB	US\$	
			(in thou	isands)			
General and administrative expenses	6,863	3,303	499	2,244	986	149	
Research and development expenses	3,464	1,903	288	1,492	4,228	639	
Selling and marketing expenses	251	615	93	333	2,560	387	
Total	10,578	5,821	880	4,069	7,774	1,175	

### Six Months Ended June 30, 2018 Compared to Six Months Ended June 30, 2017

### Net revenues

Our net revenues increased by 284.4% from RMB270.6 million for the six months ended June 30, 2017 to RMB1,040.2 million (US\$157.2 million) for the same period of 2018, driven by significant increases in demand across all our product categories, in particular our IoT products. We continued to experience robust growth in smart water purification systems, and saw rapid growth in our smart kitchen products category, which was successfully introduced in 2017 and for which we have since continued to roll out additional new product lines. Our growth has also been supported by the continued expansion and diversification of our distribution channels, including the opening of additional Viomi offline experience stores, as well as increased cooperation with and sales to a leading e-commerce platform.

Sales of smart water purification systems continued to be the major contributor to our revenues. While sales of this product category still experienced robust growth of 122.9% from RMB194.0 million for the six months ended June 30, 2017 to RMB432.4 million (US\$65.4 million) for the same period of 2018,

its sales as a proportion of our total net revenues decreased from 71.7% for the six months ended June 30, 2017 to 41.6% for the same period of 2018, mainly as a result of the successful launch and roll-out of our smart kitchen products, together with increasing revenues from our other smart products, consumable products and other products in our value-added businesses, which all contributed to the continued diversification of our net revenues in terms of product, business as well as brand mix.

#### Cost of revenues

Our cost of revenues increased by 294.1% from RMB190.5 million for the six months ended June 30, 2017 to RMB750.6 million (US\$113.4 million) for the same period of 2018, in line with the growth of our net revenues.

#### Gross profit

Our gross profit increased by 261.2% from RMB80.2 million for the six months ended June 30, 2017 to RMB289.5 million (US\$ 43.8 million) for the same period of 2018. Our gross margin decreased from 29.6% to 27.8% for the same periods, primarily due to the shifts in our business and product mix.

We have made concerted efforts to diversify our revenue streams and product mix, as well as from time to time strategically introduce various flagship products, such as our smart refrigerators in our smart kitchen products category, which may impact our gross margins. Please see "—Key Factors Affecting our Results of Operations—Product and business mix" for more details. Different product categories may have different gross margins due to various factors, including our pricing strategy, target customer demographics as well as raw material and production costs, among others. From time to time, we may price certain flagship products, such as our smart refrigerators, at competitive prices to facilitate initial customer acquisition and entry in the family home, which may engatively affect our gross margins in the near term. In addition, the proportionate contributions of our various business lines, which tend to have different gross margins, to our net revenues may change over time as we continue to grow our business and increase our number of household users. As such, our combined gross margin may be affected both by any change in revenues attributable to, and any change in the gross margin of, each business line.

### **Operating Expenses**

Our operating expenses increased by 248.1% from RMB60.5 million for the six months ended June 30, 2017 to RMB210.5 million (US\$31.8 million) for the same period of 2018, primarily due to the rapid growth of our business and the expansion of our user base.

General and administrative. General and administrative expenses increased by 152.8% from RMB5.9 million for the six months ended June 30, 2017 to RMB14.8 million (US\$2.2 million) for the same period of 2018. This increase was primarily due to an increase of RMB5.7 million (US\$0.9 million) in professional service fees in relation to the preparation of this offering as well as an increase of RMB1.2 million (US\$0.2 million) in employment benefits, which was in turn due to headcount growth.

Research and development. Research and development expenses increased by 121.2% from RMB22.2 million for the six months ended June 30, 2017 to RMB49.0 million (US\$7.4 million) for the same period of 2018, primarily due to a RMB14.0 million (US\$2.1 million) increase in personnel-related costs, a RMB8.0 million (US\$1.2 million) increase in expenses associated with development of new products, and a RMB2.7 million) (US\$0.4 million) increase in share-based compensation.

Selling and marketing. Selling and marketing expenses increased by 352.1% from RMB32.4 million for the six months ended June 30, 2017 to RMB146.6 million (US\$22.2 million) for the same period of 2018. This increase was primarily due to a RMB52.6 million (US\$8.0 million) increase in logistics expenses and a RMB29.9 million (US\$4.5 million) increase in advertising, marketing and brand promotion expenses. The increase in logistics expenses was primarily due to the growth of our business, primarily the

increased sales of our Viomi-branded products. The increase in advertising, marketing and brand promotion costs was due to our increased marketing activities to strengthen our brand recognition and expand our user base.

#### Income tax expenses

Our income tax expenses increased from RMB3.6 million for the six months ended June 30, 2017 to RMB11.6 million (US\$1.8 million) for the same period in 2018, in line with the growth of income.

#### Net income

As a result of the foregoing, we recorded a net income of RMB70.3 million (US\$10.6 million) for the six months ended June 30, 2018, which represented an increase of 271.5% as compared to a net income of RMB18.9 million for the same period of 2017.

#### Year Ended December 31, 2017 Compared to Year Ended December 31, 2016

#### Net revenues

Our net revenues increased by 179.4% from RMB312.6 million in 2016 to RMB873.2 million (US\$132.0 million) in 2017, primarily due to a significant increase in demand for our IoT products, including our smart water purification systems, as well as our consumable products and value-added businesses, together with the successful introduction of our smart kitchen products in 2017 which increased the number of product categories we offer, and expanded distribution channels, including the rollout of additional Viomi offline experience stores.

Sales of smart water purification systems continued to be the major contributor to our revenues, representing 80.1% and 65.4% of our net revenues in 2016 and 2017, respectively, and recorded strong year-over-year revenues growth of 127.9% in 2017. However, the launch of our line of smart kitchen products in 2017, together with increasing revenues from our consumable products and value-added businesses as a result of the growth in our number of household users all contributed to the diversification of our revenues in terms of product, business, as well as brand mix.

#### Cost of revenues

Our cost of revenues increased by 157.2% from RMB232.5 million in 2016 to RMB598.0 million (US\$90.4 million) in 2017, largely as a result of our sales growth.

#### Gross profit

Our gross profit increased by 243.8% from RMB80.0 million in 2016 to RMB275.2 million (US\$41.6 million) in 2017, largely as a result of our sales growth.

Our gross margin improved from 25.6% to 31.5% for the same periods, which was primarily due to greater economies of scale and improved operating efficiency, as well as increasing contribution from consumable products, which tend to have higher gross margins.

### **Operating Expenses**

Our operating expenses increased by 163.4% from RMB65.2 million in 2016 to RMB171.9 million (US\$26.0 million) in 2017, primarily due to the rapid growth of our business and the expansion of our user base.

General and administrative. General and administrative expenses increased by 10.0% from RMB14.4 million in 2016 to RMB15.8 million (US\$2.4 million) in 2017. This increase was primarily due to a RMB2.1 million (US\$0.3 million) increase in employment benefits and training expenses and a RMB2.0 million (US\$0.3 million) increase in renovation costs, which were in turn due to the growth of our headcount and business.



Research and development. Research and development expenses increased by 103.0% from RMB29.9 million in 2016 to RMB60.7 million (US\$9.2 million) in 2017, primarily due to a RMB15.4 million (US\$2.4 million) increase in personnel-related costs and new product launch related expenses.

*Selling and marketing.* Selling and marketing expenses increased by 355.3% from RMB20.9 million in 2016 to RMB95.3 million (US\$14.4 million) in 2017. This increase was primarily due to a RMB31.6 million (US\$4.8 million) increase in advertising, marketing and brand promotion costs and a RMB17.4 million (US\$2.6 million) increase in logistics expenses. The increase in advertising, marketing and brand promotion costs was due to our increased marketing activities to strengthen our brand recognition and expand our user base. The increase in logistics expenses costs was primarily due to the growth of our business.

### Income tax benefits (expenses)

We had an income tax benefits of RMB2.2 million in 2016, and income tax expenses of RMB14.7 million (US\$2.2 million) in 2017. The tax benefit in 2016 was due to the change in valuation allowance for deferred tax assets. As of December 31, 2015, we provided full valuation allowance for the deferred tax assets because at that time we determined that it was more likely than not that the deferred tax assets would not be utilized in the near future. However, for the years ended December 31, 2016 and 2017, our VIE Foshan Viomi reported a profit, and a majority of the net operating loss of Foshan Viomi has been utilized in 2016. Therefore, the valuation allowance related to deferred tax assets of Foshan Viomi was released in 2016, which resulted in the income tax benefit.

### Net income

As a result of the foregoing, we recorded a net income of RMB93.2 million (US\$14.1 million) in 2017, which increased substantially as compared to a net income of RMB16.3 million in 2016.

### Selected Quarterly Results of Operations

The following table sets forth our unaudited consolidated quarterly results of operations for each of the six quarters from January 1, 2017 to June 30, 2018. You should read the following table in conjunction with our consolidated financial statements and the related notes included elsewhere in this prospectus. We have prepared this unaudited condensed consolidated quarterly financial data on the same basis as we have prepared our audited consolidated financial statements. The unaudited condensed consolidated financial data include all adjustments, consisting only of normal and recurring adjustments, that our management



considered necessary for a fair statement of our financial position and results of operation for the quarters presented.

For the three months ended						
March 31, 2017	June 30, 2017	September 30, 2017	December 31, 2017	March 31, 2018	June 30, 2018	
2017	201/	(Unau	dited)	2010	2010	
		(In RMB t	housands)			
123.531	119.638	180,163	316.132	231,795	419,743	
10,388	17,068	28,504	77,795	99,054	289,587	
133,919	136,706	208,667	393,927	330,849	709,330	
—	(8)	(251)	(1,037)	(1,285)	(4,105)	
(95,390)	(95,063)	(141,213)	(265,074)	(231,744)	(513,496)	
(95,390)	(95,071)	(141,464)	(266,111)	(233,029)	(517,601)	
38,529	41,635	67,203	127,816	97,820	191,729	
(7,553)	(14,624)	(12,808)	(25,764)	(20,985)	(28,062)	
(18,005)	(14,417)	(20,786)	(42,088)	(39,853)	(106,736)	
(2,852)	(3,017)	(2,862)	(7,087)	(4,652)	(10,185)	
(28,410)	(32,058)	(36,456)	(74,939)	(65,490)	(144,983)	
550	1,316	249	121	156	(8)	
10,669	10,893	30,996	52,998	32,486	46,738	
322	604	765	711	1,490	1,169	
10,991	11,497	31,761	53,709	33,976	47,907	
(1,868)	(1,701)	(4,439)	(6,710)	(4,552)	(7,040)	
9,123	9,796	27,322	46,999	29,424	40,867	
	2017 123,531 10,388 133,919 (95,390) (95,390) 38,529 (7,553) (18,005) (2,852) (2,852) (28,410) 550 10,669 322 10,991 (1,868)	$\begin{array}{c ccccccccccccccccccccccccccccccccccc$	$\begin{array}{c ccccccccccccccccccccccccccccccccccc$	$\begin{array}{c c c c c c c c c c c c c c c c c c c $	$\begin{array}{c c c c c c c c c c c c c c c c c c c $	

(1) Share-based compensation expenses were allocated as follows:

	For the three months ended							
	March 31, 2017	June 30, 2017	September 30, 2017	December 31, 2017	March 31, 2018	June 30, 2018		
			(Unaudited) (In RMB thousands)					
Research and development expenses	1,178	1,066	637	422	494	492		
Selling and marketing expenses	928	564	356	55	1,066	3,162		
General and administrative expenses	92	241	251	31	623	1,937		

87

# Quarterly trends

Our overall results of operations fluctuate from quarter to quarter as a result of a variety of factors, including seasonable factors and the launch of new products, among others.

We generally experience higher sales volume and revenues in the second and fourth quarter of each year primarily due to the promotional events of popular e-commerce platforms in China. Our net revenues are also affected by our product strategy, particularly our product launch timeline. Our net revenues tend to increase as we continue to introduce new products and product categories to the market. We have invested heavily in selling and marketing expenses in recent periods to promote our Viomi brand and new product launches and to attract more household users to our Home OS platform. While we expect selling and marketing expenses to continue to increase, we expect these expenses to gradually moderate and stabilize. Therefore, our performance in prior quarterly or annual periods may not be indicative of our future results of operations.

#### Taxation

#### Cayman Islands

We are an exempted company incorporated in the Cayman Islands. The Cayman Islands currently have no income, corporation or capital gains tax and no estate duty, inheritance tax or gift tax. The Cayman Islands does not impose a withholding tax on payments of dividends to shareholders.

#### Hong Kong

Our subsidiary incorporated in Hong Kong is subject to Hong Kong profit tax. From the year of assessment 2018/2019 onwards, profits tax is imposed on corporations at the rate of 8.25% on assessable profits up to HK\$2,000,000; 16.5% on any part of assessable profits over HK\$2,000,000 and on unincorporated businesses at 7.5% on assessable profits up to HK\$2,000,000; 16.5% on any part of assessable profits over HK\$2,000,000. No Hong Kong profit tax has been levied as we did not have an assessable profit that was earned in or derived from the Hong Kong subsidiary during the periods presented. Hong Kong does not impose a withholding tax on dividends.

#### China

Generally, our PRC subsidiary, variable interest entities and their subsidiaries, which are considered PRC resident enterprises under PRC tax law, are subject to enterprise income tax on their worldwide taxable income as determined under PRC tax laws and accounting standards at a rate of 25%. However, according to the PRC Enterprise Income Tax Law, the income tax of an enterprise that has been determined to be a high and new technology enterprise can be reduced to a preferential rate of 15%. One of our VIEs, Foshan Viomi, has obtained High and New Technology Enterprise Certificate and is thus eligible to enjoy a preferential tax rate of 15%, to the extent it has taxable income under the PRC Enterprise Income Tax Law.

Dividends paid by our wholly foreign-owned subsidiary in China to our intermediary holding company in Hong Kong will be subject to a withholding tax rate of 10%, unless the relevant Hong Kong entity satisfies all the requirements under the Arrangement between Mainland China and the Hong Kong Special Administrative Region for the Avoidance of Double Taxation and Tax Evasion on Income with respect to Taxes on Income and Capital and receives approval from the relevant tax authority. If our Hong Kong subsidiary satisfies all the requirements under the tax arrangement and receives approval from the relevant tax authority. If our Hong Kong subsidiary satisfies all the requirements under the tax arrangement and receives approval from the relevant tax authority to the Hong Kong subsidiary would be subject to withholding tax at the standard rate of 5%. See "Risk Factors—Risks Related to Doing Business in China—We may rely on dividends paid by our PRC subsidiary to fund any cash and financing requirements we may have. Any limitation on the ability of our PRC subsidiary to pay dividends to us could have a material adverse effect on our ability to conduct our business and to pay dividends to holders of the ADSs and our ordinary shares."

If our holding company in the Cayman Islands or any of our subsidiaries outside of China were deemed to be a "resident enterprise" under the PRC Enterprise Income Tax Law, it would be subject to

<sup>88</sup> 

enterprise income tax on its worldwide income at a rate of 25%. See "Risk Factors—Risks Related to Doing Business in China—If we are classified as a PRC resident enterprise for PRC income tax purposes, such classification could result in unfavorable tax consequences to us and our non-PRC shareholders or ADS holders."

For the foreseeable future, we intend to use all the undistributed earnings of our variable interest entities and their subsidiaries incorporated in the PRC for our business operations and do not plan to have our PRC subsidiary distribute any dividend. Therefore, no withholding tax is expected to be incurred in the foreseeable future.

# Liquidity and Capital Resources

#### Cash flows and working capital

To date, we have financed our operations primarily through cash generated by operating activities and historical equity financing activities. As of December 31, 2016 and 2017 and June 30, 2018, we had cash and cash equivalents of RMB156.9 million, RMB280.0 million (US\$42.3 million) and RMB257.0 million (US\$38.8 million), respectively. Our cash and cash equivalents primarily consist of cash on hand, demand deposits and highly liquid investments placed with banks. We believe that our cash and cash equivalents and our anticipated cash flows from operations will be sufficient to meet our current and anticipated needs for general corporate purposes for at least the next 12 months.

Although we consolidate the results of our VIEs, we only have access to cash balances or future earnings of our VIEs through our contractual arrangements with them. See "Corporate History and Structure." For restrictions and limitations on liquidity and capital resources as a result of our corporate structure, see "—Holding Company Structure."

Substantially all of our net revenues have been, and we expect they are likely to continue to be, in the form of Renminbi. Under existing PRC foreign exchange regulations, payments of current account items, including profit distributions, interest payments, and trade- and service-related foreign exchange transactions can be made in foreign currencies without prior SAFE approval as long as certain routine procedural requirements are fulfilled. Therefore, our PRC subsidiary is allowed to pay dividends in foreign currencies to us without prior SAFE approval by following certain routine procedural requirements. However, current PRC regulations permit our PRC subsidiary to pay dividends to us only out of its accumulated profits, if any, determined in accordance with Chinese accounting standards and regulations. Our PRC subsidiary is required to set aside at least 10% of its after-tax profits after making up previous years' accumulated losses each year, if any, to fund certain reserve funds until the total amount set aside reaches 50% of its registered capital. These reserves are not distributable as cash dividends. Historically, our PRC subsidiary has not paid dividends to us, and it will not be able to pay dividends until it generates accumulated profits. Furthermore, capital account transactions, which include foreign direct investment and loans, must be approved by and/or registered with SAFE, its local branches and certain local banks.

The restricted net assets of our PRC subsidiary and VIEs amounted to RMB12.5 million, RMB18.8 million (US\$2.8 million) and RMB18.8 million (US\$2.8 million) as of December 31, 2016 and 2017 and June 30, 2018, respectively. The unrestricted portion, or amounts otherwise available for transfer in the form of dividends, loans or advances amounted to RMB34.1 million, RMB121.3 million (US\$18.3 million) and RMB201.1 million (US\$30.4 million) as of December 31, 2016 and 2017 and June 30, 2018, respectively.

As a Cayman Islands exempted company and offshore holding company, we are permitted under PRC laws and regulations to provide funding to our wholly foreign-owned subsidiaries in China only through loans or capital contributions, subject to the approval of government authorities and limits on the amount of capital contributions and loans. In addition, our wholly foreign-owned subsidiaries in China may provide Renminbi funding to their respective subsidiaries through capital contributions and entrusted loans, and to

our consolidated variable interest entities only through entrusted loans. See "Risk Factors—Risks Related to Our Corporate Structure—PRC regulation of loans to and direct investment in PRC entities by offshore holding companies and governmental control of currency conversion may delay or prevent us from using the proceeds of this offering to make loans or additional capital contributions to our PRC subsidiary, which could materially and adversely affect our liquidity and our ability to fund and expand our business" and "Use of Proceeds."

The following table sets forth a summary of our cash flows for the periods presented:

	For the yea	For the year ended December 31,			For the six months ended June 30,			
	2016	2016 2017		2017		3		
	RMB	RMB	US\$	RMB	RMB	US\$		
			(in thou	sands)				
Summary Consolidated Cash Flow Data:								
Net cash provided by (used in) operating activities	15,499	123,906	18,725	7,737	(17,880)	(2,700)		
Net cash (used in) provided by investing activities	(1,609)	(1,234)	(186)	(245)	25,336	3,828		
Net cash provided by (used in) financing activities	12,999	2,671	404	—	(34,195)	(5,168)		
Effect of exchange rate changes on cash and cash equivalents	2,913	(2,321)	(351)	(947)	3,739	565		
Net increase (decrease) in cash and cash equivalents	29,802	123,022	18,592	6,545	(23,000)	(3,475)		
Cash and cash equivalents at beginning of the year/period	127,128	156,930	23,715	156,930	279,952	42,307		
Cash and cash equivalents at end of the year/period	156,930	279,952	42,307	163,475	256,952	38,832		

### **Operating activities**

Net cash used in operating activities was RMB17.9 million (US\$2.7 million) for the six months ended June 30, 2018. The difference between net cash used in operating activities and our net income of RMB70.3 million (US\$10.6 million) was primarily due to the effect of changes in working capital of RMB94.3 million (US\$14.3 million), which in turn was attributable to a RMB209.3 million (US\$16 million) increase in accounts and notes receivables, a RMB115.7 million (US\$17.5 million) increase in inventories and a RMB47.6 million) (US\$7.2 million) increase in advances to suppliers, partially offset by a RMB206.4 (US\$31.2 million) million increase in accounts payables. The increase in accounts and notes receivable, inventories, advances to suppliers and accounts payables were all due to the rapid growth of our business.

The major cause of our negative cash flow in operating activities for the six months ended June 30, 2018 was due to the significant increase in sales to and respective accounts and notes receivable from a certain leading e-commerce platform. Sales to this customer generally experience a seasonal high towards the end of the second quarter as a result of popular online promotional events around that time. As a result, the significant increase in sales to this customer led to a significant increase of RMB122.8 million (US\$18.6 million) in our accounts and notes receivable from this customer as of June 30, 2018.

Net cash provided by operating activities was RMB123.9 million (US\$18.7 million) in 2017. The difference between net cash provided by operating activities and our net income of RMB93.2 million (US\$14.1 million) was mainly due to RMB5.8 million (US\$0.9 million) in share-based compensation, as

well as the effect of changes in working capital of RMB23.9 million (US\$3.6 million). The changes in working capital were mainly due to a RMB218.6 million (US\$3.0 million) increase in accounts payable, a RMB43.1 million (US\$6.5 million) increase in accrued expenses and other liabilities, and a RMB19.3 million (US\$2.9 million) increase in advances from customers, partially offset by a RMB204.5 million (US\$3.0 million) increase in accounts receivable from a related party, a RMB26.6 million (US\$4.0 million) increase in inventories and a RMB25.8 million (US\$3.9 million) increase in other receivables from related parties. The increases in accounts payable, advances from customers, and inventories were due to the rapid growth of our business. The accounts receivable from a related party represent sales receivable of smart water purifiers and accessories to Xiaomi, the increase of which reflected the growth of our sales to Xiaomi.

Net cash provided by operating activities was RMB15.5 million in 2016. The difference between net cash provided by operating activities and our net income of RMB16.3 million was mainly due to the effect of changes in working capital of RMB12.0 million, partially offset by RMB10.6 million in share-based compensation. The changes in working capital were mainly due to a RMB33.1 million increase in accounts receivable from a related party, and a RMB7.4 million increase in prepaid expenses and other current assets, partially offset by a RMB12.1 million increase in accounts payable and a RMB11.2 million increase in accounts receivable from a related party represent sales receivable of water purifiers and accessories to Xiaomi, the increase of which reflected the growth of our sales to Xiaomi.

#### Investing activities

We received RMB25.3 million (US\$3.8 million) from investing activities for the six months ended June 30, 2018, as a result of RMB31.4 million (US\$4.7 million) received from collection of loan repayment by Xiaomi, partially offset by RMB6.1 million (US\$0.9 million) used for the purchase of equipment. Net cash used in investing activities was RMB1.2 million (US\$0.2 million) and RMB1.6 million in 2017 and 2016, respectively, all for the purchase of equipment.

#### Financing activities

Net cash used in financing activities was RMB34.2 million (US\$5.2 million) for the six months ended June 30, 2018, mainly a result of loan repayment to Xiaomi of RMB31.9 million (US\$4.8 million).

Net cash provided by financing activities was RMB2.7 million (US\$0.4 million) in 2017 that the Company received from Red Better with the understanding that RMB2.5 million will be repaid to TianJin Jinxing in the PRC.

Net cash provided by financing activities was RMB13.0 million in 2016, which was attributable to proceeds from our issuance of series A preferred shares to investors.

### Working capital turnover

### Inventory

Our inventory consists of finished products and raw materials. As of December 31, 2016 and 2017 and June 30, 2018, our inventory was RMB24.2 million, RMB50.7 million (US\$7.7 million) and RMB166.3 million (US\$25.1 million), respectively. The increase reflected the growth in our sales. Our inventory turnover days was 23 days and 26 days for the year ended December 31, 2017 and the six months ended June 30, 2018, respectively. Inventory turnover days for a given period are equal to average of the balances of inventories, net of allowance for doubtful accounts, at the beginning and the end of the period divided by cost of revenues during the period and multiplied by the number of days during the period.

### Accounts and notes receivable

Our accounts and notes receivable represent primarily accounts receivable from Xiaomi as well as accounts and notes receivable from third parties. As of December 31, 2016 and 2017 and June 30, 2018, our accounts and notes receivable, net of allowance for doubtful accounts, were RMB45.0 million, RMB253.9 million (US\$38.4 million) and RMB463.2 million (US\$70.0 million), respectively. Our total accounts and notes receivable as of June 30, 2018 included RMB249.5 million (US\$37.7 million) from Xiaomi and RMB122.8 million (US\$18.6 million) from an e-commerce platform. The increase reflected a significant growth in our business and revenues. Our accounts and notes receivable turnover days was 68 days and 63 days for the year ended December 31, 2017 and the six months ended June 30, 2018, respectively. Accounts and notes receivable turnover days for a given period are equal to average of the balances of accounts and notes receivable, net of allowance for doubtful accounts, at the beginning and the end of the period divided by net revenues during the period and multiplied by the number of days during the period.

### Accounts payable

Our accounts payable represent primarily accounts payable to contract manufacturers. As of December 31, 2016 and 2017 and June 30, 2018, our accounts payable were RMB73.0 million, RMB291.6 million (US\$44.1 million) and RMB498.1 million (US\$75.3 million), respectively. The increase reflected the growth of our sales. Our accounts payable turnover days was 112 days and 95 days for the year ended December 31, 2017 and the six months ended June 30, 2018, respectively. Accounts payable turnover days for a given period are equal to average of the balances of accounts payable, net of allowance for doubtful accounts, at the beginning and the end of the period divided by cost of revenues during the period and multiplied by the number of days during the period.

# **Contractual Obligations**

The following table sets forth our contractual obligations as of June 30, 2018.

	For the year ended December 31,					
	Total		2019 RMB thous	2020	2021 and after	
Operating lease commitments $^{(1)}$	8,325	1,294	2,413	1,981	2,637	
	· ·		· · · ·	· ·	,	

Note:

#### (1) Operating lease commitments consist of the commitments under the lease agreements for our office premises.

We entered into an agreement with a third party on May 28, 2018, pursuant to which we and the third party agreed to set up a company primarily engaged in manufacturing of certain of our existing products. Under the agreement, our committed investment amount as of June 30, 2018 was RMB6.0 million. Other than those shown above, we did not have any significant capital and other commitments, long-term obligations or guarantees as of June 30, 2018.

# **Off-Balance Sheet Commitments and Arrangements**

We have not entered into any financial guarantees or other commitments to guarantee the payment obligations of any third parties. In addition, we have not entered into any derivative contracts that are indexed to our shares and classified as shareholder's equity or that are not reflected in our consolidated financial statements. Furthermore, we do not have any retained or contingent interest in assets transferred to an unconsolidated entity that serves as credit, liquidity or market risk support to such entity. We do not have any variable interest in any unconsolidated entity that provides financing, liquidity, market risk or credit support to us or engages in leasing, hedging or product development services with us.

### Holding Company Structure

Viomi Technology Co., Ltd is a holding company with no material operations of its own. We conduct our operations primarily through our VIEs and their subsidiaries in China. As a result, Viomi Technology Co., Ltd's ability to pay dividends depends upon dividends paid by our PRC and Hong Kong subsidiaries, our VIEs and their subsidiaries in China. If our existing subsidiaries or controlled entities or any newly formed ones incur debt on their own behalf in the future, the instruments governing their debt may restrict their ability to pay dividends to us. In addition, our wholly foreign-owned subsidiary in China is permitted to pay dividends to us only out of its retained earnings, if any, as determined in accordance with PRC accounting standards and regulations. Under PRC law, each of our subsidiary, our VIEs and their subsidiaries in China is required to set aside at least 10% of its after-tax profits each year, if any, to fund certain statutory reserve funds until such reserve funds reach 50% of its registered capital. In addition, our wholly foreign-owned subsidiary in China and staff bonus and welfare funds at its discretion, and each of our variable interest entities and their subsidiaries may allocate a portion of its after-tax profits based on PRC accounting standards to a discretionary surplus fund at its discretion. The statutory reserve funds and the discretionary funds are not distributable as cash dividends. Remittance of dividends by a wholly foreign-owned company out of China is subject to examination by the banks designated by the SAFE. Our PRC subsidiary has not paid dividends and will not be able to pay dividends until it generates accumulated profits and sets aside statutory reserve funds as required by PRC law.

#### Inflation

Since our inception, inflation in China has not materially affected our results of operations. According to the National Bureau of Statistics of China, the year-over-year percent changes in the consumer price index for December 2016 and December 2017 were increases of 2.1% and 1.8%, respectively. Although we have not been materially affected by inflation, we may be affected if China experiences higher rates of inflation in the future.

#### Quantitative and Qualitative Disclosures about Market Risk

### Foreign Exchange Risk

Substantially all of our net revenues and expenses are denominated in Renminbi. Our exposure to foreign exchange risk primarily relates to cash and cash equivalents denominated in U.S. dollars. We do not believe that we currently have any significant direct foreign exchange risk and have not used any derivative financial instruments to hedge exposure to such risk. Although our exposure to foreign exchange risks should be limited in general, the value of your investment in our ADSs will be affected by the exchange rate between the U.S. dollar and Renminbi because the value of our business is effectively denominated in Renminbi, while our ADSs will be traded in U.S. dollars.

The conversion of Renminbi into foreign currencies, including U.S. dollars, is based on rates set by the People's Bank of China. The PRC government allowed the Renminbi to appreciate by more than 20% against the U.S. dollar between July 2005 and July 2008. Between July 2008 and June 2010, this appreciation halted and the exchange rate between the Renminbi and the U.S. dollar remained within a narrow band. Since June 2010, Renminbi has fluctuated against the U.S. dollar, at certain times significantly and unpredictably. With the development of the foreign exchange market progressing towards interest rate liberalization and Renminbi internationalization and economic uncertainties in both China and the world, the PRC government may in the future announce further changes to the exchange rate system and we cannot assure you that the Renminibi will not appreciate or depreciate significantly in value against the U.S. dollar in the future. It is difficult to predict how market forces or PRC or U.S. government policy may impact the exchange rate between the Renminibi and the U.S. dollar in the future.

To the extent that we need to convert U.S. dollars into Renminbi for our operations, appreciation of the Renminbi against the U.S. dollar would have an adverse effect on the Renminbi amount we receive from the conversion. Conversely, if we decide to convert Renminbi into U.S. dollars for the purpose of making payments for dividends on our ordinary shares or ADSs or for other business purposes, appreciation of the U.S. dollar against the Renminbi would have a negative effect on the U.S. dollar amounts available to us.

We estimate that we will receive net proceeds of approximately US\$ million from this offering [if the underwriters do not exercise their option to purchase additional ADSs,] after deducting underwriting discounts and commissions and the estimated offering expenses payable by us, based on the initial offering price of US\$ per ADS. Assuming that we convert the full amount of the net proceeds from this offering into Renminbi, a 10% appreciation of the U.S. dollar against the Renminbi, based on the exchange rate of RMB6.6171 for US\$1.00 as of June 29, 2018 to a rate of Renminbi to US\$1.00, would result in an increase of RMB against the Renminbi, based on the exchange rate of RMB6.6171 for US\$1.00 as of June 29, 2018 to a rate of Renminbi to US\$1.00, would result a decrease of RMB proceeds from this offering.

### Interest Rate Risk

Interest-earning instruments carry a degree of interest rate risk. We have not been exposed to material risks due to changes in interest rates, and we have not used any derivative financial instruments to manage our interest risk exposure.

# **Internal Control Over Financial Reporting**

Prior to this offering, we have been a private company with limited accounting personnel and other resources with which we address our internal control over financial reporting. In connection with the audits of our consolidated financial statements as of and for the years ended December 31, 2016 and 2017 and the review of the consolidated financial statements as of and for the six months ended June 30, 2018, we and our independent registered public accounting firm identified three material weaknesses in our internal control over financial reporting. As defined in the standards established by the U.S. Public Company Accounting Oversight Board, a "material weakness" is a deficiency, or combination of deficiencies, in internal control over financial reporting, such that there is a reasonable possibility that a material misstatement of the annual or interim financial statements will not be prevented or detected on a timely basis.

The material weaknesses identified related to (i) our lack of sufficient resources regarding financial reporting and accounting personnel with understanding of U.S. GAAP, in particular, to address complex U.S. GAAP technical accounting issues, related disclosures in accordance with U.S. GAAP and financial reporting requirements set forth by the SEC, (ii) lack of comprehensive U.S. GAAP accounting policies and financial reporting procedures and (iii) lack of an effective control procedure to track and estimate warranty provision relating to our products sold to ensure accuracy. To remedy identified material weaknesses, we have implemented, and plan to continue to implement, several measures, including:

hiring additional competent and qualified accounting and reporting personnel with appropriate knowledge and experience of U.S. GAAP and SEC financial reporting requirements;

- establishing an ongoing program to provide sufficient and additional appropriate training to our accounting staff, especially trainings related to U.S. GAAP and SEC financial reporting requirements;
- formulating internal accounting and internal control guidance on U.S. GAAP and SEC financial reporting requirements; and
- allocating additional resources to formalize the manual tracking process of warranty services and establishing a review procedure over estimation of warranty provision.

However, we cannot assure you that we will remediate our material weaknesses in a timely manner. See "Risk Factors—Risks Related to Our Business and Industry—In connection with the audit of our consolidated financial statements included in this prospectus, we and our independent registered public accounting firm identified three material weaknesses in our internal control over financial reporting. If we fail to develop and maintain an effective system of internal control over financial reporting, we may be unable to accurately report our financial results or prevent fraud."

As a company with less than US\$1.07 billion in revenues for fiscal year of 2017, we qualify as an "emerging growth company" pursuant to the JOBS Act. An emerging growth company may take advantage of specified reduced reporting and other requirements that are otherwise applicable generally to public companies. These provisions include exemption from the auditor attestation requirement under Section 404 of the Sarbanes-Oxley Act of 2002 in the assessment of the emerging growth company's internal control over financial reporting.

# **Critical Accounting Policies, Judgments and Estimates**

An accounting policy is considered critical if it requires an accounting estimate to be made based on assumptions about matters that are highly uncertain at the time such estimate is made, and if different accounting estimates that reasonably could have been used, or changes in the accounting estimates that are reasonably likely to occur periodically, could materially impact the consolidated financial statements.

We prepare our financial statements in conformity with U.S. GAAP, which requires us to make judgments, estimates and assumptions. We continually evaluate these estimates and assumptions based on the most recently available information, our own historical experiences and various other assumptions that we believe to be reasonable under the circumstances. Since the use of estimates is an integral component of the financial reporting process, actual results could differ from our expectations as a result of changes in our estimates. Some of our accounting policies require a higher degree of judgment than others in their application and require us to make significant accounting estimates.

The following descriptions of critical accounting policies, judgments and estimates should be read in conjunction with our consolidated financial statements and accompanying notes and other disclosures included in this prospectus. When reviewing our financial statements, you should consider (i) our selection of critical accounting policies, (ii) the judgments and other uncertainties affecting the application of such policies and (iii) the sensitivity of reported results to changes in conditions and assumptions.

#### Revenue recognition

In May 2014, the FASB issued ASU No. 2014-09, "Revenue from Contracts with Customers (Topic 606)" ("ASU 2014-09") and subsequently, the FASB issued several amendments which amend certain aspects of the guidance in ASC 2014-09 (ASU No. 2014-09 and the related amendments are collectively referred to as "ASC 606"). According to ASC 606, revenue is recognized when control of the promised good or service is transferred to the customers, in an amount that reflects the consideration we expect to be entitled to in exchange for those goods or services. We will enter into contracts that can include various combinations of products and services, which are generally capable of being distinct and accounted for as separate performance obligations. Revenue is recognized net of allowances for returns,

and any taxes collected from customers, which are subsequently remitted to governmental authorities. We adopted ASC 606 for all periods presented.

Our revenue is primary derived from (i) sales of IoT-enabled smart home products including the flagship smart water purification systems, smart kitchen products, and other smart products, (ii) sales of consumable products complementary to our IoT-enabled smart home products, such as water purifier filters, (iii) sales of other related household products such as water quality meters, water filter pitchers, stainless steel insulated water bottles, among others, as well as rendering of various services.

We conduct our business through various contractual arrangements, including:

- Cooperation with Xiaomi. Under the business cooperation agreement entered between us and Xiaomi, we are responsible for design, research, development, production and delivery
  of certain types of water purifiers and affiliated products using the brand name of "Xiaomi," or Xiaomi-branded products, and Xiaomi is then responsible for commercial distributions
  and terminal sales of the products supplied by us.
- Sales via our own and other sales channels, including our own online stores, other online platforms, and Viomi offline experience stores operated by our network partners. Under the cooperation agreements with our network partners we on-sell products to the stores, who are responsible for the subsequent sales to end customers. For our business cooperation with a leading third-party e-commerce platform entered into in 2018, please refer to "—Contract with a leading e-commerce platform". We also conduct online direct sales to end customers via several online platforms, including both self-owned and other online platforms.

#### Cooperation with Xiaomi

For the periods presented, we generated a majority of our revenues from sales of certain types of Xiaomi-branded water purifiers and related products.

The sales arrangement includes two installment payments. The first installment is priced to recover the costs incurred by us in developing, producing and shipping the products to this customer and is due from the customer to us upon acceptance by the customer after delivery. We are also entitled to receive a potential second installment payment calculated as 50 percent of the future gross profits from sales made by this customer. Accordingly, we determine the sales price as the fixed first installment payment plus the variable second installment payment to the extent that it is probable that revenue reversal will not occur when settling with the customer subsequently. We estimate the variable consideration using the expected value method. In assessing the variable second installment payment, we take into consideration the historical experience with that customer, that customer's sales price of the same or similar products as at the report date as well as the recent market trend.

Revenue from Xiaomi is recognized upon acceptance by this customer after delivery, which is considered at the time the control of the products is transferred to Xiaomi. Revenue from Xiaomi does not meet the criteria to be recognized over time since (i) even if the products use "Xiaomi" brand, it does not require significant rework to make them suitable to be sold to other customers, (ii) under the cooperation agreement, we do not have the right of payment for the work performed to date.

### Sales through our own and other sales channels

We recognize revenue for each of the distinct performance obligations identified in accordance with the applicable revenue recognition method relevant for that obligation. Revenue relating to the sales of products is recognized upon acceptance by the customer after delivery, and revenue relating to the installation services is recognized when the service is rendered.

Certain products including Viomi-branded water purifiers require installation before being ready for use. For such products sold through our online stores, other online platforms, and Viomi offline experience stores operated by our network partners, the end customers have the right without expiry date, to ask us to provide installation service. No separate installation service fee is charged to end customers. The installation service is considered being distinct and accounted for as a separate performance obligation in addition to the sales of products after considering that the products and installation services are not inputs into a combined item the end customer has contracted to receive and we can fulfill our promise to transfer each of the products or services separately and do not provide any significant integration, modification, or customization services. However, customers do not always exercise their rights to ask us to provide installation services as the installation services. We estimated breakage amount in the contract liabilities related to installation services. We estimate the breakage portion based on historical customers' requests for provision of installation services after the customers' acceptance of products and recognize estimated breakage as revenue in proportion to the pattern of rights exercised by end customers. The assessment of estimated breakage would be updated on a quarterly basis. Changes in estimated breakage should be accounted for by adjusting contract liabilities to reflect the remaining rights expected to be exercised.

Judgment is required to determine standalone selling price for each distinct performance obligation and we then allocate the arrangement consideration to the separate accounting of each distinct performance obligation based on its relevant standalone selling price. The standalone selling price of the products is determined based on adjusted market assessment approach by estimating the price the customer is willing to pay for the product without installation services. For the standalone selling price of the installation services, We determine it by referring to actual costs charged by the third-party vendors which are engaged by us for provision of installation services, plus an estimated profit margin of 5% based on consideration of both company specific and relevant market factors.

# Sales returns and sales incentives (except for those being discussed in "-Contract with a leading e-commerce platform")

Except for product quality issues, we do not allow sales returns from Xiaomi or sales through our offline sales channels. Pursuant to consumer protection law, our customers have an unconditional right to return the products purchased through online platforms within 7 days. We base our estimates of sales returns on historical results, taking into consideration the type of customers, the type of transactions and the specifics of each arrangement.

We may provide sales incentives in the forms of discounts or cash to customers through online platforms in a bundle transaction and revenue is recognized on a net basis after such sales incentives are allocated based on the relevant standalone selling prices for respective products. In addition, we may also provide sales rebates to certain third-party distribution partners based on purchase volume, which are accounted for as variable consideration. We estimate these amounts based on the expected amount to be provided to our network partners considering the contracted rebate rates and estimated sales volume based on historical experience, and reduce revenues recognized.

#### Warranty

We offer product warranty pursuant to standard product quality required by consumer protection law. The warranty period is calculated starting from the date when products are sold to the end customers. We have the obligation, at the customer's sole discretion, to either repair or replace the defective product. The customers cannot separately purchase the warranty and the warranty doesn't provide the customer with additional service other than assurance that the product will function as expected. Therefore, these warranties are accounted for in accordance with ASC 460 Guarantees. At the time revenue is recognized, an estimate of warranty expenses is recorded. The reserves established are regularly monitored based upon

historical experience and any actual claims charged against the reserve. Warranty reserves are recorded as cost of revenues.

### Contract with a leading e-commerce platform

In 2018, we entered into a cooperation contract with a leading e-commerce platform. Pursuant to the contract, the e-commerce platform purchases Viomi-branded products from us and resells the products to end customers through its platform. Upon the acceptance of our products, the e-commerce platform has legal title and physical possession of the products and it would bear the inventory risk of loss due to physical damage before the products are transferred and accepted by the end customers. The e-commerce platform is then responsible for delivering the specified products to end customers and has ability to direct the use of the products and obtain the remaining benefits from the products by reselling the products. The e-commerce platform also has flexibility in determining the retail sales price within a relatively broad price range set by us for substantial majority of the products purchased. Based on these indicators, we determined the e-commerce platform (as opposed to the end customers) as our customer according to ASC 606-10-55-39, and we recognize revenues equal to the sales price to this e-commerce platform when control of the inventory is transferred.

As stipulated in the contract, slow-moving goods are those unsold products after they are in possession by the e-commerce platform for more than 30 days or 60 days, depending on the category of product. For those goods that are slow-moving after they are controlled by the e-commerce platform for more than 60 days, we shall coordinate with the e-commerce platform to sell the slow-moving products to end customers through promotions within 30 days, and we shall bear all losses caused by such discounted sales, otherwise, the e-commerce platform can return such slow-moving products to us. For those goods that are slow-moving after they are controlled by the e-commerce platform for more than 30 days, the e-commerce platform can return such slow-moving products to us. Based on our history of cooperation with the e-commerce platform and the pattern in which the e-commerce platform has dealt with slow-moving goods, we estimate that slow-moving goods will be returned to us instead of being sold through discounted sales by the e-commerce platform. Under ASC 606, a right of return is not a separate performance obligation, but it affects the estimated transaction price for transferred goods. Revenues are only recognized for those products that are not expected to be returned. The estimate of expected returns should be calculated in the same way as other variable consideration. Based on historical information and other relevant evidence such as expected sales and inventory level of the e-commerce platform we assess the minimum level of sales, for which it is probable there will be no significant reversal of cumulative revenues, and recognizes those sales as revenues. We would update our estimate of expected returns at each period east. If it becomes impaired.

Further, we might pay, or are expected to pay, a few types of consideration to this e-commerce platform, mainly including gross margin guarantee and advertising and promotion fees, in the form of cash or directly reducing amounts owed to us by this e-commerce platform. We evaluate each type of incentives or fees to be paid in accordance with ASC 606. Considering the fact that we neither receive any service from the e-commerce platform nor can elect to engage another vendor to provide similar advertising services on a standalone basis that is distinct from the contract we have with this e-commerce platform, we reduce the transaction price for the sale of products by the amount of various types of consideration payable to this e-commerce platform.

#### Fair value of ordinary shares

In determining the grant date fair value of our ordinary shares for purposes of recording share-based compensation expenses in connection with restricted shares owned by our founder, restricted shared owned by our founder on behalf of certain management and share options under the 2015 Share Incentive



Plan, as well as the re-measurement date fair value for restricted shares owned by the founder which have been classified as liability awards, we, with the assistance of AVISTA Valuation Advisory Limited, evaluated the use of three generally accepted valuation approaches: market, cost and income approaches to estimate the enterprise value of our company and income approach (discounted cash flow, or DCF method) was relied on for value determination with market approach (guideline companies method, or GCM) taken as reference.

DCF method of the income approach involves applying appropriate weighted average cost of capital, or WACC, to discount the future cash flows forecast, based on our best estimates as of the valuation date, to present value. The WACC was determined based on a consideration of the factors including risk-free rate, comparative industry risk, equity risk premium, company size and non-systematic risk factors.

GCM under the market approach was adopted as reference of the equity valuation for our company. GCM employs trading multiples method of selected public comparable companies including trailing and leading enterprise value/revenues multiples.

In deriving the equity value of each class of shares, we applied the Option Pricing Method. The Option Pricing Method treats different classes of shares as call options on the total equity value, with exercise prices based on the liquidation preference or redemption amount of the relevant classes of shares. Under this method, the ordinary share has value only if the fund available for distribution to shareholders exceeds the value of liquidation preference or redemption amounts at the time of a liquidity event, assuming the enterprise has funds available to pay for liquidation preference or redemption. Given the nature of the different classes of shares, the modeling of different classes of capital as call options on company's enterprise value is analyzed and the values of different classes of shares were derived accordingly.

We also applied a discount for lack of marketability, or DLOM, which was quantified by the Black-Scholes option pricing model. Under this option-pricing method, which assumed that the put option is struck at the average price of the stock before the privately held shares can be sold, the cost of the put option was considered as a basis to determine the DLOM.

The determination of the equity value requires complex and subjective judgments to be made regarding prospects of the industry and the products at the valuation date, our projected financial and operating results, our unique business risks and the liquidity of our shares.

We have therefore estimated, with assistance from AVISTA Valuation Advisory Limited, the fair value of our ordinary shares at certain dates for the periods presented to determine the fair value of our ordinary shares as of the grant date of share-based compensation awards related to restricted shares owned by our founder on behalf of certain management and share options under the 2015 Share Incentive Plan as one of the inputs into determining the fair value of the awards as of the grant date.

The following table sets forth the fair values of our ordinary shares estimated from July 1, 2016 to the date of this prospectus:

Date of valuation	Fair Value Per Share (US\$)	Discount of Lack of Marketability (DLOM)	Discount Rate
July 1 and 2, 2016	0.51	30%	18.3%
January 1, 2017	0.76	30%	17.2%
April 1, 2017	0.81	30%	17.0%
July 1, 2017	1.21	20%	15.6%
December 24, 2017	1.59	20%	15.5%
December 31, 2017	1.60	20%	15.5%
January 2, 2018	1.61	20%	15.5%
March 21, 2018	3.17	10%	14.8%
March 31, 2018	3.19	10%	14.8%
April 1, 2018	3.15	10%	14.8%

The increase in the fair value of our ordinary shares from US\$0.51 per share as of July 1, 2016 to US\$1.60 per share as of December 31, 2017 was primarily attributable to continuous organic growth of our business and more certainty over the timing of our initial public offering.

The determined fair value of our ordinary shares increased from US\$1.60 per share as of December 31, 2017 to \$3.15 per share as of April 1, 2018. We believe the increase in the fair value of our ordinary shares was primarily attributable to the following factors:

- Two types of our products won the 2018 iF Product Design Award which contributed to a further increase of our products' market recognition and thus increase in sales;
- As we progressed towards an initial public offering, the lead time to an expected liquidity event decreased, resulting in a decrease of DLOM from 20% as of December 31, 2017 to 10% as of April 1, 2018;
- We adjusted our financial forecast to reflect the anticipated higher revenue growth rate, in particular the impact for the several series of new products launched in March 2018, and better financial performance in the future due to the abovementioned developments; and
- As a result of milestone events described above and the continuous growth of our business, the discount rate decreased from 15.5% as of December 31, 2017 to 14.8% as of April 1, 2018.

### Share-based compensation

Share-based compensation expenses arise from share based awards, mainly including restricted shares held by our management and share options for the purchase of ordinary shares. We account for share-based awards granted to our management in accordance with ASC 718 Stock Compensation.

Before the reorganization, pursuant to certain equity interest investment entered into by and between the founder and Xiaomi dated as of June 6, 2014, the restricted shares held by our management were subject to a repurchase feature under which Xiaomi shall purchase the interest held by our management at the original investment amount if our management voluntarily terminate their employment with Foshan Viomi. The restricted shares should be classified as equity classified awards as the underlying shares of the awards are ordinary shares of Foshan Viomi and the awards do not contain any of the characteristics of liability awards described in ASC718. The restricted shares are accounted for as share-based compensation based on the grant date fair value over the vesting period.

After the reorganization completed in July 2015, the repurchase feature remains, however, it became our Company's right, and not the obligation, to repurchase. With respect to the remaining unvested interest granted to the founder on behalf of certain key management founders, the underlying shares

changed from ordinary shares of Foshan Viomi to Class A Ordinary Shares of the Company. These shares remain to be equity classified awards as they do not contain any characteristics of a liability award and were continually accounted for as share-based compensation based on the grant date fair value over the remaining vesting period. With respect to the remaining unvested interest granted to the Founder, the underlying shares changed from ordinary shares of Foshan Viomi to redeemable class B ordinary shares of the Company, which are redeemable convertible shares. These awards have been reclassified as liability classified awards as the underlying class B ordinary shares are redeemable at a fixed price plus 6% interest per year at the option of the holder if there is no qualified IPO after a certain period of time. According to ASC718, such awards effectively consist of: (1) a liability component representing the company's obligation to pay the redemption price if the holder chooses to redeem, and (2) an equity component representing the fair value of the upside potential of the class B ordinary shares, measured using an option pricing model. At the time of the modification, the Company compared the fair value of the original award is recorgized over the remaining vesting period. The inability component is recorded as a liability measured at the redemption price, subsequently accreted at 6% per year to reflect the increase in redemption price over time according to the terms of the class B ordinary shares are converted to class A ordinary shares at which time, the redemption feature would expire.

For share options for the purchase of ordinary shares granted to our employees determined to be equity classified awards, the related share-based compensation expenses are recognized in our consolidated financial statements based on the grant date fair values which are calculated using the binomial option pricing model. The determination of the fair value is affected by the share price as well as assumptions regarding a number of complex and subjective variables, including the expected share price volatility, actual and projected employee share option exercise behavior, risk-free interest rates and expected dividends. The fair value of our ordinary shares is assessed using the income approach/discounted cash flow method, with a discount for lack of marketability, given that the shares underlying the awards were not publicly traded at the time of grant. Share-based compensation expenses are recorded net of estimated forfeitures using graded-vesting method during the service period requirement, such that expenses are recorded only for those share-based awards that are expected to ultimately vest.

#### Share options

On September 17, 2015, our board of directors approved the establishment of 2015 Share Incentive Plan, the purpose of which is to provide an incentive for employees contributing to us. The 2015 Share Incentive Plan is valid and effective for 10 years from the grant date. The maximum number of shares that may be issued pursuant to all awards (including incentive share options) under 2015 Share Incentive Plan is 12,727,272 shares.

In 2016 and 2017, we granted 1,860,000 and 2,700,000 share options to our employees pursuant to the 2015 Share Incentive Plan.

In June 2018, our board of directors and shareholders approved the 2018 Share Incentive Plan, pursuant to which the maximum aggregate number of shares issuable was initially 17,672,728. No share options were granted under the 2018 Share Incentive Plan for the six months ended June 30, 2018.

During the six months ended June 30, 2017 and 2018, we granted 1,060,000 and 3,980,000 share options to our employees pursuant to the 2015 Share Incentive Plan.

We calculated the estimated fair value of the options on the respective grant dates using the binomial option pricing model with assistance from AVISTA Valuation Advisory Limited. Assumptions used to

determine the fair value of share options granted during 2016 and 2017 and the six months ended June 30, 2017 and 2018 are summarized in the following table:

			For the six mont	hs ended June 30,
	2016	2017	2017	2018
Risk-free interest rate	2.86%	3.06% - 3.89%	3.06% ~ 3.29%	3.75% ~ 3.92%
Expected volatility	50.14% - 50.15%	47.02% - 49.44%	48.36% ~ 49.44%	46.39% ~ 46.99%
Expected life of option (years)	10	10	10	10
Expected dividend yield	—	—	—	—
Fair value per ordinary share	US\$0.51	US\$0.76 - US\$1.59	US\$0.76~0.81	US\$1.61 ~ 3.19

Risk-free interest rate. Risk-free interest rate was estimated based on the yield to maturity of China Government Bond with a maturity period close to the contractual term of the options.

Expected life of option (years). Expected life of option (years) represents the expected years to vest the options.

*Volatility.* The volatility of the underlying ordinary shares during the life of the options was estimated based on the historical stock price volatility of comparable listed companies over a period comparable to the contractual term of the options.

Dividend yield. The dividend yield was estimated by us based on its expected dividend policy over the contractual term of the options.

#### Redeemable convertible preferred shares

Pursuant to a shares purchase agreement, we issued certain class B ordinary shares to Mr. Chen and Xiaomi during the reorganization, and we also issued a total of 18,181,818 shares (with par value of US\$0.0001) of series A preferred shares.

We classified the series A preferred shares and class B ordinary shares as mezzanine equity in the consolidated balance sheets because they were redeemable at the holders' option any time after a certain date and were contingently redeemable upon the occurrence of certain liquidation events outside of our control. The series A preferred shares and class B ordinary shares are recorded initially at fair value, net of issuance costs.

Prior to the reorganization, the 40% initial equity interests of Foshan Viomi held by the founder for himself has liquidation preference, and the 40% initial equity interests of Foshan Viomi held by Tianjin Jinxing has liquidation preference and also becomes redeemable in the event of a breach of contract by Foshan Viomi.

Upon completion of the reorganization, both Mr. Chen and Tianjin Jinxing's equity interests in Foshan Viomi were exchanged into 67,636,364 class B ordinary shares of us, respectively. After the reorganization, the most significant change in the provision is the addition of redemption clause which allows the holders of the class B ordinary shares to redeem the class B ordinary shares if there is no IPO after the fifth anniversary of the completion of the series A preferred share financing. This transaction was considered as an extinguishment of the previous equity interests and therefore, the class B ordinary shares are measured at their fair value on the extinguishment date.

We recognize changes in the redemption value ratable over the redemption period. Increases in the carrying amount of the redeemable preferred shares are recorded by charges against retained earnings, or

in the absence of retained earnings, by charges as reduction of additional paid-in capital until additional paid-in capital is reduced to zero. Once additional paid-in capital is reduced to zero, the redemption value measurement adjustment is recognized as an increase in accumulated deficit.

### **Recent Accounting Pronouncements**

In February 2016, the FASB issued ASU No. 2016-02, "Leases (Topic 842)"("ASU 2016-02"), which requires lessees to recognize assets and liabilities for all leases with lease terms of more than 12 months on the balance sheet. Under the new guidance, the recognition, measurement, and presentation of expenses and cash flows arising from a lease by a lessee will depend on its classification as a finance or operating lease. The ASU 2016-02 is effective for annual and interim periods beginning after December 15, 2018 and early adoption is permitted on a modified retrospective basis. We are in the process of evaluating the impact of adopting this guidance.

In June 2016, the FASB issued ASU No. 2016-13 (ASU 2016-13), "Financial Instruments—Credit Losses", which introduces new guidance for credit losses on instruments within its scope. The new guidance introduces an approach based on expected losses to estimate credit losses on certain types of financial instruments, including, but not limited to, trade and other receivables, held-tomaturity debt securities, loans and net investments in leases. The new guidance also modifies the impairment model for available-for-sale debt securities and requires the entities to determine whether all or a portion of the unrealized loss on an available-for-sale debt security is a credit loss. The standard also indicates that entities may not use the length of time a security has been in an unrealized loss position as a factor in concluding whether a credit loss exists. The ASU 2016-13 is effective for public companies for fiscal years beginning after December 15, 2019, and interim periods within those fiscal years. Early adoption is permitted for all entities for fiscal years beginning after December 15, 2018, including interim periods within those fiscal years. We are in the process of evaluating the impact of adopting this guidance.

### INDUSTRY

The information presented in this section have been derived from an industry report commissioned by us and prepared by iResearch, an independent research firm, regarding our industry and our market position in China. We refer to this report as the "iResearch Report."

### **Overview of IoT Consumption Scenarios**

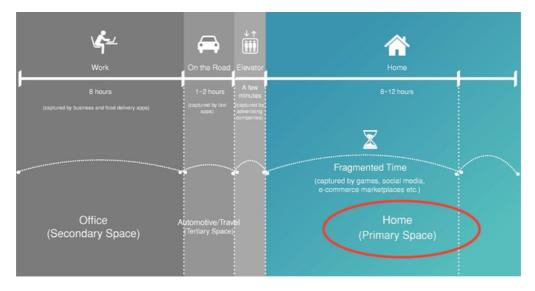
The IoT is an interconnected network of devices, or "things," that can communicate with one another through the internet. IoT consumer products are the next-generation consumer products that are connected through the internet and equipped with advanced features of receiving, processing, analyzing and transmitting data using a mobile app or other network devices.

Consumer-related applications of the IoT span across a variety of scenarios, including the home, office, automobile and on-the-go wearable devices, among others.

#### The IoT-enabled smart home scenario

Consumption scenarios in people's daily lives can be broadly categorized into time spent at home, at work, outdoors and travelling. Consumers tend to spend the most time at home in a day, making it the most convenient and natural consumption scenario, or the consumer's "primary space." People spend an average of 8 to 12 hours at home each day, which makes it a large and attractive scenario for monetization. Accordingly, gaining entry into the family home, for example through IoT-enabled smart home products, and being able to capture the various consumption scenarios that arise in the home environment provides huge monetization potential.

The diagram below illustrates different scenarios in a person's daily life.



Source: iResearch Report

### Overview of IoT-enabled smart home products

IoT-enabled smart home products can be divided into four categories: smart white goods, smart brown goods, smart small appliances and other smart products:

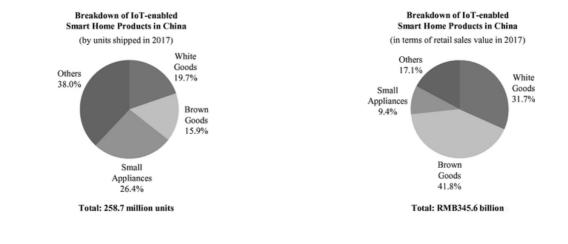
Source: iResearch Report

- Smart white goods. Smart large electrical goods, traditionally white in color, including smart refrigerators, smart washing machines, smart air conditioners, smart range hoods, smart stoves, smart sterilizers, smart dish-washing machines, smart ovens, smart microwaves, etc. White goods are also called major appliances.
- Smart brown goods. Smart consumer electronics equipment generally for entertainment, and mainly includes televisions.
- Smart small appliances. Smart portable or semi-portable machines, generally used on table-tops, counter-tops or other platforms, to accomplish a household task, including smart
  water purifiers, smart water heaters, smart rice cookers, smart mixers, smart electric kettles, smart air purifiers, smart vacuum cleaners, smart electric fans, etc.
- Other smart products. Includes various IoT products such as smart door locks, smart cameras, smart gateways, smart sockets, smart security devices, smart windows, smart shading systems, etc.

Of the Company's key IoT-enabled smart home product lines, smart water purifiers and smart kettles can be classified as smart small appliances. Smart kitchen products and other smart products (excluding smart kettles) can be classified as smart white goods. These IoT products are an integral part of an IoT-enabled smart home platform and our Home OS platform.

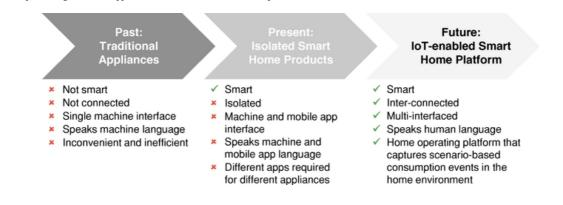
Demand for IoT-enabled smart home products in China is growing rapidly. According to the iResearch Report, the market for IoT-enabled smart home products in China, a subset of the broader home appliances market, reached RMB345.6 billion (US\$52.2 billion) in terms of retail sales in 2017, having grown at a CAGR of 26.5% from 2013. Please see "Business—The Market Opportunity" for more details. Key players in the IoT-enabled smart home products market in China include Viomi, Midea, Haier and Gree, among others.

The following charts set forth a breakdown by product category of China's IoT-enabled smart home products market, in terms of units shipped as well as retail sales value in 2017.



## Development Stages of the IoT-enabled Smart Home Industry

The evolution of home appliances and IoT-enabled smart home products can be broadly divided into three developmental stages. The diagram below summarizes the key characteristics of the past, present and future development stages of home appliances and IoT-enabled smart home products:



#### Source: iResearch Report

#### Past: traditional appliances

Historically, traditional appliances performed a singular function, and were not intelligent or connected. Nevertheless, household appliances and electronics have generally been regarded as essential daily use items in the home environment given their importance to everyday lives.

#### Present: isolated smart home products

The past few years have seen a rapid increase in the use of connected home appliances that allow consumers to control and operate them remotely through mobile apps. For instance, an IoT water heater can be switched to the appropriate settings when consumers are on their way home from work, so they can enjoy warm water as soon as they walk in the door, but without having to keep water hot when there is no one there that needs it. While these home devices are connected to the internet, they are generally isolated from one another, requiring the consumer to download a number of different mobile apps to operate them. Instead of interacting with one unified ecosystem of interconnected home appliances through an integrated platform, the user must separately interact with each device, leading to growing demand for a more efficient solution.

#### Future: IoT-enabled smart home platform

The next stage of development is a seamless interconnected ecosystem of IoT-enabled smart home products. Within this ecosystem, home appliances can communicate with one another to optimize the user experience. A household's water purifier, for instance, will be able to identify water hardness level and send this information to the washing machine so that settings can be automatically adjusted accordingly. In addition, consumers will be able to access and control devices through multiple interfaces, at anywhere and anytime.

Advances in AI-powered voice-, facial- and gesture-recognition technologies will enable the IoT products companies to develop more human and intuitive user interfaces, enabling consumers to interact with appliances in an increasingly human-like manner. By transforming how consumers interact with their home appliances, AI and IoT-driven technologies could trigger shifts in consumer and consumption behavior that could create huge market opportunities.

As IoT-enabled smart home products become interconnected and more human-like, such an ecosystem can become the primary channel for communication within the home environment, which can facilitate scenario-based consumption scenarios. An IoT-enabled smart home platform can enable consumers to make purchase decisions as soon as the need arises from within the comfort of their own homes, for example, through integrated e-commerce platforms embedded within the respective IoT products. Predictive features can also anticipate when certain household supplies are running low and allow consumers to make the necessary purchases directly, eliminating the need to step out of the house or access other e-commerce marketplaces on their computer or mobile phones. Going forward, IoT-enabled smart home platforms have the potential to become the most convenient way to satisfy consumption needs in the home environment.

### Comparison of US and China's IoT-enabled Smart Home Markets

The IoT-enabled smart home products market in the United States is built around an open IoT operating system that is provided by internet and technology giants through their smart speaker technology or smart home kits. Smart home products players make their devices compatible with these operating systems and are generally focused on developing IoT-enabled smart home products in specific verticals.

In contrast, the IoT-enabled smart home market in China is more vertically and horizontally integrated. There are several key factors that make China's IoT-enabled smart home unique and attractive:

- Well-developed hardware manufacturing value chain. China has historically been a key manufacturing base for appliances and consumer electronics. Hence, Chinese IoT products companies are able to enjoy certain advantages in terms of procurement and manufacturing efficiency.
- Consumer receptiveness to innovative technology and smart products. Chinese consumers have shown significant receptiveness towards adopting new and innovative technology and
  smart products, as can be seen by the rapid adoption and penetration of smart phones and smart televisions in recent years. As consumers become more educated about the benefits of
  the IoT-enabled home, adoption and penetration are expected to quickly escalate. For example, penetration of IoT-enabled white goods products is expected to increase from
  approximately 24.0% in 2017 to 55.8% by 2022.
- Highly efficient logistics and mobile-payment infrastructure. China has one of the most established and efficient logistics and mobile-payment infrastructures in the world. Such infrastructure provides ease of access to new and innovative IoT-enabled smart home products for consumers and also effectively enables scenario-based purchase decisions in the home environment.

### Our Mission

IoT @ Home: Redefining the future home.

### Overview

We have developed a unique Home OS platform, consisting of an ecosystem of innovative IoT products, together with a suite of complementary consumable products and value-added businesses. This platform enables consumers to intelligently interact with a broad portfolio of IoT products in an intuitive and human-like manner to make daily life more convenient, efficient and enjoyable, while allowing us to capture various scenario-driven consumption events in the home environment.

Powered by advanced AI, proprietary software and data analytics systems, our Home OS platform generates extensive and deep consumer behavior data and insights, enabling us to continue to enhance our products and offer additional bespoke value-added businesses over time. As of June 30, 2018, our Home OS platform had over 1.2 million household users.

Xiaomi is our strategic partner and shareholder. Our strategic partnership with Xiaomi gives us access to Xiaomi's ecosystem users, market and data resources and related support. Meanwhile, our strong research and development capabilities and innovative products and services also enrich Xiaomi's suite of offerings, resulting in a mutually beneficial relationship between Xiaomi and us.

#### **Our Business Model**

We operate a highly scalable business model based on the three key pillars: 1) our IoT-enabled smart home products; 2) complementary consumable products and value-added businesses ecosystem; and 3) a factory-to-consumer, or F2C, new retail sales strategy.

#### IoT-enabled smart home products

We generate a significant portion of our revenues through sales of our IoT products. Aimed at China's young, modern, "new middle-class" consumers, our portfolio of innovative AI-powered, IoT products, which are equipped with cloud-based internet connectivity, advanced software and interface features, form the core of our Home OS platform. From our inception up to June 30, 2018, we had successfully brought to market an extensive range of over 40 IoT product lines, including our flagship line of smart water purification systems, smart kitchen products and other smart products. These products engage users across a wide spectrum of essential daily activities and create new consumption scenarios for the home environment. We strive to offer our core products at attractive price points to facilitate initial customer acquisition and entry into the family home. We think of customers' initial purchases of our products as the start of our relationship with them rather than the end, as that first purchase drives broad home-wide adoption of our products and long-term customer loyalty. The inherent connected nature, synergies, and network effects within our Home OS platform are demonstrated by the fact that as of June 30, 2018, approximately 12.5% of our household users owned at least two of our IoT products.

#### Consumable products and value-added businesses ecosystem

In addition to our IoT products, we offer a suite of complementary consumable products and value-added businesses. Consumable products, such as water purifier filters, are complementary to our IoT products and generate recurring and ongoing revenue streams for us beyond the initial sales of the IoT products with minimal customer acquisition costs. Our value-added businesses consist of sales of other products such as water quality meters and water filter pitchers, provision of installation services, and services related to our e-commerce platform embedded within various of our IoT products.

We believe home is the most important and natural consumption environment. Hence, in addition to facilitating sales of our IoT products, our Home OS platform, together with our vibrant partner ecosystem, is also set up to capture scenario-driven consumption events in the home environment, enabling users to purchase products and services as and when the need arises within the comfort of their home. For example, users can easily and directly purchase products, including our consumable products as well as other fast-moving consumer goods, supplied by us or our ecosystem partners, through platforms and interfaces integrated and embedded within various of our IoT products. This unique aspect of our business model allows us to capture users' consumption events and purchasing behavior across the entire life cycle of our core products and differentiates us from hardware-focused peers.

### F2C new retail

At the heart of our omnichannel F2C new retail experience is our network of approximately 700 Viomi offline experience stores across China, the majority of which were stand-alone stores, as of June 30, 2018. These stores, operated by our third-party network partners, enable consumers to physically test our Home OS platform and the IoT @ Home lifestyle experience firsthand. After experiencing our products in this home lifestyle environment, consumers can then purchase the products they like by either directly placing orders with the store or scanning the QR code, after which the selected products will be delivered to them directly. We also sell our products directly to customers through our online platforms as well as through other platforms at prices consistent with the network of Viomi offline experience stores, subject to occasional sales promotions offered through different sales channels.

Our efficient omnichannel F2C new retail strategy enhances our brand awareness and cuts out unnecessary layers of middlemen, preserving profitability for us, supports attractive pricing of our products, and also promotes bundled product sales.

### The Market Opportunity

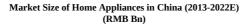
#### The addressable market

Our addressable market consists of China's broader home appliances industry, which is large and relatively mature, though still growing at a steady pace. According to the iResearch Report, China's home appliances market reached approximately RMB800.5 billion (US\$121.0 billion) in terms of retail sales in 2017, having grown at a CAGR of 6.2% from 2013 to 2017, and is estimated to grow at a CAGR of 7.8% from 2017 to 2022 to reach RMB1,167.9 billion (US\$176.5 billion) by 2022. In particular, the white goods market, our current key focus market, reached approximately RMB457.0 billion (US\$69.1 billion) in terms of retail sales in 2017, having grown at a CAGR of 6.0% from 2013 to 2017, and is estimated to grow at a CAGR of 11.3% from 2017 to 2022, the fastest projected growth among all home appliances categories, to reach RMB781.4 billion (US\$118.1 billion) by 2022.

The iResearch Report identifies key growth drivers for China's overall home appliances market and white goods market as growth in disposable income and overall consumption upgrade trends as well as replacement demand. In 2008 and 2009, the Chinese government implemented several stimulus projects, including "home appliances for rural areas," "appliance trade-in rebates," and "energy saving rebates." These initiatives drove strong home appliances sales from 2009 to 2011. Given that the useful life for home appliances, in particular for white goods, is approximately 10 to 12 years, there is expected to be substantial replacement demand for these products from 2018 to 2023.



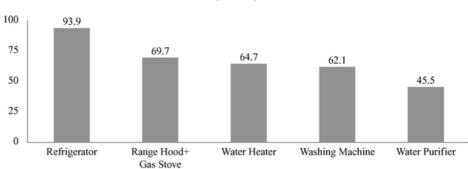
The following chart sets forth the size of China's home appliances market in terms of retail sales, broken down by major product categories.





#### Source: iResearch Report

The following chart breaks down the size and addressable market of some of the key home appliances categories in China in terms of retail sales in 2017.



### Market Size of Key Home Appliances Categories in China (2017) (RMB Bn)

### Source iResearch Report

### The Internet-of-Things

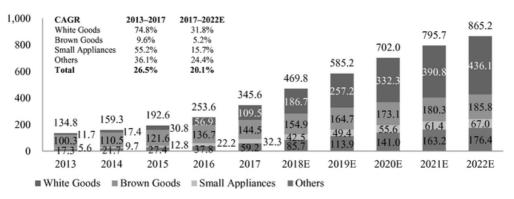
The IoT is the interconnected network of devices, or "things," that can communicate with one another seamlessly through the internet. Enabled by the proliferation of mobile technology and advancements in AI, IoT-enabled smart home products are rapidly gaining popularity in China. IoT-enabled smart home products refer to next-generation home appliances and consumer electronics that are powered by AI and the internet and equipped with advanced features for receiving, processing, analyzing and transmitting data. These products can provide consumers with various benefits in the home environment, including increased convenience and improved quality of life.

Demand for IoT-enabled smart home products is growing rapidly. According to the iResearch Report, the market for IoT-enabled smart home products in China, a subset of the broader home appliances

market, reached RMB345.6 billion (US\$52.2 billion) in terms of retail sales in 2017, having grown at a CAGR of 26.5% from 2013. Despite this recent rapid growth, there is still expected to be significant room for growth in the market. According to the iResearch Report, the market is estimated to continue its robust growth at a CAGR of 20.1% to reach RMB865.2 billion by 2022 in terms of retail sales. Penetration of IoT-enabled smart home products, excluding others, is expected to increase from approximately 35.8% in 2017 to 59.0% by 2022. Penetration of IoT-enabled white goods products is expected to increase from approximately 24.0% in 2017 to 55.8% by 2022.

The following chart and table set forth the size of China's IoT-enabled smart home products market in terms of retail sales and the penetration rates within the broader home appliances market, respectively.

#### Market Size of IoT-enabled Smart Home Products in China (2013-2022E) (RMB Bn)



#### Penetration Rate of IoT-enabled Smart Home Products in China (2013-2022E)

<u>%</u>	2013	2014	2015	2016	2017	2018E	2019E	2020E	2021E	2022E
Brown Goods	72.9	75.6	77.4	87.6	88.7	91.3	93.9	96.1	98.0	99.1
Small Appliances	4.3	7.0	9.4	14.2	17.9	22.6	25.8	28.6	31.2	33.6
White Goods	3.2	4.6	8.2	14.7	24.0	34.9	42.3	49.6	53.9	55.8
Total	18.7	20.9	24.8	30.9	35.8	43.1	48.4	53.7	57.2	59.0

Source: iResearch Report

Of the Company's key IoT-enabled smart home product lines, smart water purifiers and smart kettles can be classified as smart small appliances. Smart kitchen products and other smart products (excluding smart kettles) can be classified as smart white goods.

#### Key industry trends

According to the iResearch Report, there are powerful industry and consumer trends driving the increased adoption of IoT-enabled smart home products in China, including:

Aspiration-driven consumption upgrade: In line with sustained economic growth and increases in disposable income, China has seen a clear consumption upgrade trend and
expectations for higher living standards. Chinese consumers now have greater purchasing power and an increasing preference for high quality, aspirational products with innovative
features and functionalities.



- Increased receptiveness towards and adoption of AI and IoT technology: Chinese consumers, particularly the young, modern, "new middle class" consumers, are becoming
  increasingly receptive to next generation products that incorporate AI and IoT technologies to create a modern living experience. New technologies such as voice- and motionactivated controls have also gained increasing prominence as these technologies become more mainstream and consumers become more educated about their applications.
- Product innovation and technological developments: Continued advancements in product innovation have provided consumers products with greater functionalities and practical use
  in the home environment. In addition, technological developments and increasing competition have led to continued declines in the prices of microchips, sensors, network
  infrastructure and bandwidth, which in combination have reduced the cost of smart home products, making them more affordable and accessible.
- Busier lifestyles and demand for convenience: With increased urbanization, a more connected world and a highly competitive job environment, Chinese consumer lifestyles are more
  hectic than ever. Accordingly, Chinese consumers are seeking new ways to make their lives more convenient and enjoyable, especially in the home and family environment, and are
  more willing to pay for solutions that help them realize these benefits.

### What consumers are looking for

Consumers are always looking for ways to improve their productivity and quality of life and to complete tasks more effectively and efficiently in a more affordable manner. Driven by powerful industry trends as well as shifts in consumption and usage preferences, according to the iResearch Report, modern consumers are looking for the following key characteristics in the next generation of IoT-enabled smart home products and smart home solutions:

- A smart home solution as a way to make their lives more convenient, efficient and enjoyable.
- A platform that seamlessly works with a broad range of IoT products to create a truly holistic IoT @ Home lifestyle experience.
- A multi-interfaced platform that they can interact with across a number of devices.
- An intuitive, easy-to-use solution that is also affordable and easy to acquire.
- A highly flexible, intelligent and dynamic solution that adapts to their behavior and makes relevant recommendations.
- A future-proof platform that can be upgraded to incorporate new functionality.

### Limitations of existing and legacy products

.

Existing and legacy products, including traditional home appliances and first generation smart home products, generally have several aspects that limit their effectiveness and attractiveness:

- Isolated devices: Many smart home products currently on the market, while performing a single function well, are isolated from and unable to communicate with other devices. Users
  are required to manage multiple, disconnected products, which can be time consuming and unattractive for a user seeking a holistic smart home solution.
- Lack intelligence: Many legacy products can only respond to direct commands and are unable to act independently on the user's behalf based on the user's activity and behavior. Similarly, because existing and legacy devices have generally not been able to communicate with each other, consumers lack the ability to leverage AI to create a bespoke experience.

- Not future-proof: Since most legacy products are not cloud-based, they cannot receive updates of new software, and risk quickly becoming obsolete. These offerings generally require physical hardware and software replacements once new features, devices or technologies are introduced, resulting in additional hassle and costs for consumers.
- *Overly complex and expensive:* Some products, while having a multitude of features and a degree of connectivity, can be difficult for the users to understand or use intuitively. This eliminates at first instance one of the key attractions of smart home devices, which is to make users' lives easier and more efficient. These types of devices can also be expensive, which creates high barriers to entry for widespread adoption.

### **Our Value Proposition**

We believe that China's RMB800+ billion home appliances market is ripe for disruption, providing huge upside potential for our business. Our Home OS platform aims to redefine, transform and greatly enhance user experience in the home environment through the solutions we provide. Our solutions offer consumers the following value propositions:

- Intuitive easy-to-use experience: We have designed our Home OS platform and user interfaces to be intuitive, simple and easy to use. Users can communicate with our IoT products in an interactive, human-like manner, using techniques such as speech and gestures, or remotely through mobile devices.
- Multi-interfaced, connected platform: Our Home OS platform provides consumers with multiple points of interaction across a number of devices, removing restrictions on relying on
  a single point of control. The connectivity among our products means some of them can communicate with our other smart home appliances and share information to go beyond their
  singular functions, further enhancing user experience and creating powerful network effects, which promote repeat and bundled purchases.
- Intelligent and dynamic system: Leveraging upon our proprietary software and data analytics systems, our products grow smarter over time. The insights into user behavior we gain as consumers use our products allows us to further enhance our products and services, thereby providing better solutions and attracting more users over time, creating a sustainable virtuous cycle.
- *Essential daily use:* Our products and services are relevant to everyone in their daily lives. This means that the solutions our Home OS platform provides can form an important function in making people's everyday lives more convenient, efficient and enjoyable.
- *Scenario-driven consumption events:* Our Home OS platform enables users to directly engage in consumption events through our devices—as and when the need arises and within the specific scenario in which the need arises—without consumers having to engage another service provider.
- Accessible and affordable: Our technologically advanced, high quality products are priced at attractive price points, providing a cost-effective and value-for-money entry point for our target market of young, modern, "new middle-class" consumers seeking the smart home experience.

Some common examples of how users can engage with our Home OS platform and the related benefits include:

• *A user forgets to change the filter in her water purification system.* Our water purification systems automatically sense when the filters will soon need changing, and advise the user to order a replacement, which can be done directly through voice commands.

- A user opens her refrigerator and sees a need to replenish supplies. Our integrated and embedded e-commerce platform within the refrigerator allows the user to seamlessly order the needed products at the point of interaction—the refrigerator.
- A user wishes to cook a dish, but lacks the know-how. Our oven steamer advises on recipes and ingredients and can automatically cook to order certain food products by scanning the product's barcode.
- A user wants to do her laundry, but is out of detergent. Our washing machine advises on the correct cycles and quantity of washing products required, and takes voice commands to directly order related products as needed.
- A user has just finished work, and would like to start the defrosting process. The user can remotely control his or her smart refrigerator at home via our mobile app to start the defrosting process by raising the temperature in the independent temperature-controlled compartment.

### **Our Track Record**

We have experienced significant growth since our inception, largely driven by increasing brand recognition, new product launches, strong product sales, and increasing receptiveness towards and adoption of smart home AI and IoT technology in China. Our number of household users increased by 251.2% from about 348 thousand as of December 31, 2016, to over 1.2 million as of June 30, 2018, with the number of IoT products shipped increasing by 212.3% from approximately 382 thousand units in 2016 to approximately 1.2 million units in 2017. Our net revenues increased by 179.4% from RMB312.6 million in 2016 to RMB873.2 million (US\$132.0 million) in 2017. Our net revenues increased by 284.4% from RMB270.6 million for the six months ended June 30, 2017 to RMB1,040.2 million (US\$157.2 million) for the same period of 2018. Our net increased by 473.5% from RMB16.3 million in 2016 to RMB93.2 million (US\$14.1 million) in 2017. Our net increased by 271.5% from RMB18.9 million for the six months ended June 30, 2017 to RMB70.3 million (US\$10.6 million) for the same period of 2018.

#### **Our Competitive Strengths**

We believe the following competitive strengths contribute to our success and differentiate us from our competitors:

#### Multi-interfaced, connected and synergistic Home OS platform

Our unique Home OS platform consists of an ecosystem of innovative AI-powered, IoT products, together with a suite of complementary consumable products and value-added businesses. This platform provides consumers with multiple points of interaction across a number of devices, removing the limitations of relying on a single point of control. The connectivity among our various products means that they can interact with each other and share information to go beyond their singular functions, further enhancing the user experience and creating powerful network effects and promoting bundled purchases. The integrated and embedded value-added e-commerce platform within our IoT products further facilitates scenario-driven consumption events, including purchases of consumable products such as replaceable filters as well as other household fast-moving consumer goods. This adds further synergies across the entire ecosystem and generates additional, recurring and ongoing revenues streams for us beyond the initial sales of our IoT products, with minimal customer acquisition costs. Our value-added businesses also include sales of other related products such as water quality meters and water filter pitchers, and provision of installation services.

The appeal to consumers of the inherent connected nature, synergies and network effects within our Home OS platform is demonstrated by the fact that as of June 30, 2018, approximately 12.5% of our household users owned at least two of our IoT products.

### Aspirational brand with a rapidly growing user base

Viomi has been built as an aspirational, "next generation" brand with attractive value propositions that aims to bring the full suite of AI capabilities and IoT experience to the home environment. Our strategic partnership with Xiaomi also allows us to effectively access and leverage Xiaomi's established, entrenched and growing user base.

Despite our relatively short operating history, the success of our unique Home OS platform and the positive consumer experience it delivers have allowed us to rapidly develop a large and growing user base. Our number of household users increased by 251.2% from approximately 348 thousand household users as of December 31, 2016, to over 1.2 million household users as of June 30, 2018, with the number of IoT products shipped increasing by 212.3% from approximately 382 thousand units in 2016 to approximately 1.2 million units in 2017. As a testament to the rapid penetration of our brand, during the 618 Shopping Festival in 2018, our iLive smart refrigerator ranked first among refrigerator models and we ranked among the top ten refrigerator brands in terms of online sales, according to All View Cloud, a retail data research firm in China.

### Unique and highly scalable business model

Our business model allows us to enjoy a high customer lifetime value. We see a consumer's point of purchase and the entry of our products into their home as the start of our relationship rather than the end. Consumers who have made their first hardware purchase are incentivized to make additional purchases to benefit from the synergies and connectivity among our IoT products. More users on our platform then generate more data for our software analytics, enhance our software and algorithms, and lead to better user experiences, which in turn attracts more users to our platform— a powerful virtuous cycle. In addition, leveraging these customer relationships, we are also able to generate additional, recurring and ongoing revenues streams from sales of consumable products, together with various value-added businesses across the life cycle of the IoT products with minimal customer acquisition costs.

Further, our omnichannel F2C new retail model cuts out inefficient layers of middle-men and caters to the buying behavior of the modern consumer, providing access to consumers in a costeffective manner and also facilitating the rapid expansion of our coverage network.

#### Powerful data analytics capabilities

We have developed advanced proprietary software and data analytics capabilities to derive actionable insights from the large amounts of data we collect from our IoT products. We believe that the home is the most important and natural consumption environment. Our IoT products also generate vast quantities of user data in this environment with huge monetization potential.

We have built a large database of usage and behavior data through our IoT products and value-added businesses. By analyzing this data, we are able to gain deep customer insights, enhance our software, make our products smarter, provide bespoke marketing and promotional initiatives, and discover additional customer acquisition opportunities. Our products are powered by cloud-based software that can be updated based on what we learn from data and other customer feedback, making our products smarter over time. We also leverage predictive customer analytics to understand what and when consumers want to buy based on past behavior, and we can remind our users of their purchasing needs, which facilitate the use and monetization of our consumable products and value-added businesses.

### Proven research and development capabilities with commitment to innovation

Our R&D team comprised 124 hardware engineers and 104 software engineers and designers as of June 30, 2018. We have developed or adopted several key technology innovations that have enabled the development of our Home OS platform, including AI-based voice-, facial- and gesture-recognition

technology, connectivity and control technology, and hardware technologies including sophisticated sensor technology. From our inception to June 30, 2018, we had successfully brought to market an extensive range of over 40 IoT products lines, including our flagship line of smart water purification systems, smart kitchen products and other smart home products, with a strong product pipeline of upcoming product launches.

As a testament to our innovation capabilities, as of the date of this prospectus, we have over 680 patents registered with the State Intellectual Property Office of China and over 500 pending patent applications in China. Globally, we have over 30 patents registered and over 70 pending patent applications in various overseas countries and jurisdictions, as of the date of this prospectus.

#### Visionary and professional management team

Our visionary and professional management team is led by our founder and CEO Mr. Xiaoping Chen and supported by our strategic partner Xiaomi.

Mr. Xiaoping Chen founded our Company with a vision of revolutionizing the home lifestyle experience with AI technologies and IoT platforms. He is a former senior executive at Midea and has over 20 years of experience in China's home appliances industry with deep understanding and knowhow across all core functions, ranging from product development to operations and from supply chain management to sales and marketing as well as finance. Our entrepreneurial spirit, hardware expertise and experience, together with Xiaomi's internet DNA, have been important factors that have contributed to our success, and we believe set us apart from traditional home appliances brands and consumer internet companies.

### Our Strategies

We intend to achieve our mission and strengthen our market position through successful execution of the key elements of our growth strategy, which include:

#### Continue to introduce new and innovative products

Our success is built upon our ability to deliver a broad portfolio of innovative IoT products at attractive price points, which form the foundation of our Home OS platform. Going forward, we intend to explore additional application scenarios for our products across the home environment, and we will continue to introduce new and innovative devices as we relentlessly pursue our goal of creating a unique and holistic IoT @ Home lifestyle experience for the benefit of consumers. In 2018, we successfully introduced new IoT products such as our 21Face smart refrigerator and the Viomi dishwasher, and we will be launching new products such as our Eyebot smart range hood, VioV smart speaker, and smart mirror, among others.

As we continue to grow our business and introduce additional new products to improve connectivity and synergies across our Home OS platform and further promote the IoT @ Home lifestyle experience, we expect to deliver further growth through repeat customer purchases and bundled sales, as well as additional monetization of our consumable products and value-added businesses. Going forward, we intend to promote an open and compatible system through partnerships with other smart home products and technologies.

#### Enhance our technology, software and data insights

The advanced proprietary software and data analytics systems that drive our Home OS platform are essential parts of our value proposition, and we will continue to invest significant resources to continue to enhance our technology, software and data insights. We plan to further develop our AI technology, potentially together with partners, to enable increasingly human-like interaction between users and our IoT products through voice-, facial- and gesture-recognition. In addition, we will consistently upgrade and improve our software capabilities and introduce innovative new features to enhance the user experience.

As the household user base continues to grow, our data collection and analytics capabilities will continue to strengthen, which will enable us to introduce products, services and functionalities that best address each household's profile and preferences, and provide optimal solutions for users' scenario-driven consumption needs within the home environment.

#### Strengthen our brand recognition and expand our user base

The Viomi brand has been designed to communicate innovation, functionality, quality and value. The uniqueness and effectiveness of our products and related benefits, together with our strategic partnership with Xiaomi, have enabled us to enjoy strong word-of-mouth and extensive media coverage, which has provided us with strong momentum when launching new products and expanding our market presence. We will continue to invest in increasing the awareness of our Viomi brand as well as in educating consumers about the benefits of our overall Home OS platform and the IoT @ Home lifestyle experience through a unique and informative in-store retail experience, together with progressive and bespoke marketing initiatives as well as various traditional and social media campaigns.

### Enrich our value-added businesses ecosystem

We will continue to invest in the seamless integration of our value-added businesses ecosystem into our Home OS platform to enhance user experience and capture a larger share of scenariobased consumption needs in the home environment. We intend to leverage our advanced proprietary software and data analytics capabilities to improve the user experience through smarter and more customized services. We will continue to expand our service offerings by bringing in more readily accessible ecosystem partners including online grocers, daily-life service platforms, fast-food chains, and third-party e-commerce platforms. Having a robust value-added businesses ecosystem is a key component of our Home OS platform, and it will enable us to differentiate our offerings, continue to grow our user base and create additional monetization opportunities.

#### Expand and enhance our sales channels

Our omnichannel F2C new retail sales strategy is an important pillar of our business model. We are committed to providing our customers a convenient, efficient and enjoyable shopping experience across our omnichannel network. We plan to expand our sales channels and customer service points, as well as the network of Viomi offline experiences stores, together with our network partners across China. We will continue to invest in in-store training and enhance our in-store experience, which will enable customers to test first-hand our Home OS platform and the IoT @ Home lifestyle experience we offer, and see the connectivity and synergistic benefits of our Home OS platform.

Xiaomi will continue to serve as an important partner for us. We will continue to strengthen our mutually beneficial relationship with Xiaomi to sell products through their large and entrenched user base and sales network.

#### Invest along our product value chain

We may selectively pursue strategic investments or acquisitions that complement our business, represent a strategic fit and are consistent with our overall growth strategy. These investments could include acquisitions along our product value chain, including suitable upstream companies that manufacture critical components of our products. These types of acquisitions could expand our technologies and know-how, which would allow us to add new features and functionalities to our Home OS platform and accelerate our pace of innovation. They may also provide us with greater control over our supply chain in terms of ensuring the continuity of supply for critical components, optimal quality control, on-time delivery and fulfillment, and help us achieve potential cost savings.

# Our Home OS Platform

Our unique Home OS platform consists of an ecosystem of innovative IoT products together with a suite of complementary consumable products and value-added businesses.

Powered by our advanced software, innovative AI technology and powerful data analytics capabilities, our Home OS platform generates extensive and deep consumer behavior data and insights, which enable us to continue enhancing our products and offering additional bespoke value-added businesses over time. As of June 30, 2018, our Home OS platform had over 1.2 million household users.

We generate a significant portion of our net revenues through sales of our IoT products, which form the core of our Home OS platform. From our inception up to June 30, 2018, we had successfully brought to market an extensive range of over 40 IoT product lines, that engage users across a wide spectrum of essential daily usage activities. We also sell a range of consumable products complementary to our IoT products, such as water filters for our water purifiers and air filters for our refrigerators, which provide us with regular and recurring revenues streams across the life cycle of the IoT product. In addition, we have various value-added businesses, including sales of related household products as well as offering various installation services and e-commerce services through a platform embedded within various of our IoT products.

The table below sets forth the revenue contribution of our key business lines:

	For the year ended December 31,					For the six months ended June 30,					
	2016			2017	2017						
	RMB	%	RMB	US\$	%	RMB	%	RMB	US\$	%	
	(in thousands, except for percentages)										
Net revenues:											
IoT-enabled smart home products	273,282	87.4	712,317	107,648	81.6	232,687	86.0	828,212	125,163	79.6	
Smart water purification systems	250,442	80.1	570,784	86,259	65.4	194,005	71.7	432,443	65,353	41.6	
Smart kitchen products	—	—	50,656	7,655	5.8	3,299	1.2	285,595	43,160	27.4	
Other smart products	22,840	7.3	90,877	13,734	10.4	35,383	13.1	110,174	16,650	10.6	
Consumable products	19,376	6.2	87,500	13,223	10.0	26,944	10.0	87,610	13,240	8.4	
Value-added businesses <sup>(1)</sup>	19,916	6.4	73,402	11,093	8.4	10,994	4.0	124,357	18,793	12.0	
Total	312,574	100.0	873,219	131,964	100.0	270,625	100.0	1,040,179	157,196	100.0	

Note:

(1) Including sales of other products and rendering of services. See footnote (9) to the Consolidated Financial Statements for more details.

### **Our IoT products**

The IoT products we offer can be divided into smart water purification systems, smart kitchen products and other smart products.

#### Smart water purification systems

We offer comprehensive water purification solutions, including home-wide water purification and hot water distribution, sharing and exchange of water quality data, and seamless integration and interaction with other water-consuming smart home products, such as water heaters, washing machines, and dishwashers. The core of our water purification solutions is our self-branded and Xiaomi-branded smart

water purifiers, which are complemented by our easy-to-install replaceable water filter consumable products. Some of our key smart water purification system product lines include:



VI Super Water Purifier



X series Instant Boiling Water Purifiers



Mi Water Purifier

V1 Super Water Purifier. Our V1 water purifier features reverse osmosis (RO) technology, which applies pressure through a RO membrane to separate purified water from tap water. It employs a four-step RO filtration process, and is equipped with a high flow RO filter and an optimized water purification path that improves filtration efficiency. V1 went on sale in June 2016.

With its built-in precision sensors, V1 can monitor in real time the water purification process, and the parameters of the water including water quality, pressure, temperature, and volume. V1 then analyzes this information using AI technology and automatically adjusts various aspects of its operation, such as the waste water ratio, intelligent pulse cleaning, and system water pressure to maintain ideal working conditions.

V1 is equipped with a dynamic water pressure sensor that monitors the pressure against the surface of the water filter so that V1 can intelligently adjust the water pressure using pulse-width modulation technology, which can extend the life of the system. This innovative intelligent pulse cleaning function increases the purification effectiveness and extends the life span of the water filter. Users can also remotely monitor the water quality and purchase replacement filters with one click through our mobile app.

*X series Instant Boiling Water Purifiers.* Our X series water purifiers combine instant boiling and water purification. In addition to cutting-edge water purification technologies and functions featured on our water purifier product line, our premium X series water purifiers are also hot water dispensers with instant heating and precision temperature control functions. These products can control water temperatures with great precision. The X series water purifiers went on sale in December 2016.

*Mi Water Purifier.* Mi Water Purifier is our smart water purifier designed and manufactured for Xiaomi. It features a high flow RO filter and real-time total dissolved solid (TDS) water quality monitoring. Its RO filter is designed to accommodate multiple water channels instead of one, increasing filtration area and efficiency. The Mi Water Purifier is equipped with a special booster pump that sustains a high-flux flow. Through the mobile app connected to the Mi Water Purifier, users can monitor the TDS value and water quality status in real time. The mobile app calculates filter lifespan precisely by analyzing the water quality and frequency of use, and alerts users when filters need to be replaced. The Mi Water Purifier includes an independent automatic detection module that checks on each of its 23 core components for easy troubleshooting. The Mi Water Purifier also features a compact design and easy installation. Mi Water Purifier went on sale in July 2015.

Our smart water purifier product line also includes Mee, C1, and S1 water purifiers and hot water dispensers.



### Smart kitchen products

Our smart kitchen line of IoT products make our users' everyday activities within the kitchen more convenient and enjoyable. Our smart kitchen products include IoT-enabled smart refrigerators, oven steamers, dishwashers, range hoods and gas stoves. Some of our key smart kitchen products lines include:



21Face Smart Refrigerator. Our 21Face smart refrigerator helps users manage their home and life with food management, connected living, and information and entertainment capabilities all controlled through voice recognition, hands-free AI technology from anywhere in the kitchen. Equipped with necessary sensors and AI technology, 21Face can detect what kinds of products are being stored inside it and keep track of the stock. 21Face also serves as the control center for users' homes. It can give commands to other IoT products such as our hot water dispenser and washing machine. 21Face is also a full infotainment center. It can speak out recipes for the user's reference, stream the security camera feed so the user can recognize a visitor without leaving the kitchen, and enable the user to take calls from the kitchen. With respect to entertainment, users can stream the latest TV shows and listen to their favorite songs while cooking. 21Face is fitted with 4 microphones and speakers, guaranteeing smooth voice communication even with typical kitchen background noise. We began selling 21Face in June 2018.

21Face is seamlessly embedded with an interface through which users can access our value-added businesses, such as ordering food delivery. If it detects low stock or predicts a shortage of items stored within it, 21Face will remind users to replenish food items, and users can place orders using simple voice commands. In addition to 21Face, we also offer our iLive smart refrigerator with voice control and face recognition that offers users the IoT @ Home lifestyle experience at a more attractive price.

*Connected Oven Steamer.* Our smart two-in-one steamer machine can scan the QR code on a food package that is embedded with a recipe and cook the food automatically according to the recipe. Users can purchase food with the QR code from our ecosystem partners through 21Face or the Viomi Store app.

Users can also design their own individualized recipes, share them with friends, or download popular user-created recipes. We began selling our connected oven steamer in June 2018.

*Hurri Series Smart Range Hood.* Hurri is our smart side-suction range hood. Equipped with a powerful suction fan, blades made from special steel, and a 172 mm exhaust vent, it offers a maximum exhaust volume of almost 19 cubic meters per minute. Its 110° convertible automatically-deployed capture panel further limits the smoke to the capture area. It can act in tandom with the stove, adjusting suction power based on the flame level. When users turn the stove on, Hurri automatically turns on. Users do not need to adjust the suction power, as Hurri automatically adjusts based on the flame level. Users can control the smart hood remotely using an mobile app. An up-scale version, Hurri With Voice Control range hoods, adds more features. The maximum exhaust volume is increased to 21 cubic meters per minute. Equipped with our VioBrain system with voice recognition function, the voice control version Hurri can take voice commands from users, such as turning on and off and adjusting the suction power, freeing up the user to fully enjoy cooking. We also offer the Free Series smart range hood, which is our European style smart range hood. We began selling our Hurri Series and Free Series range hoods in June 2017.

*Power Series Gas Stoves.* Our Power series smart gas stoves are equipped with special nozzles that develop a very powerful flame suitable for Chinese-style stir fry cooking. Using our mobile app, users can monitor the status of the stove while away from home. The battery usage display ensures that users can replace the battery before experiencing ignition failures. We began selling the Power series in July 2017.

*Viomi Dishwasher*. Our Viomi dishwasher employs 3D water jet technology and two-layer high-pressure water jet arms, giving it deep cleaning capability. Its PTC hot air drying system dries the dishes quickly and kills 99.99% of bacteria. If it is not used for two consecutive days, our smart dishwasher will remind the user to remove the bacteria by using the hot air system. We began selling our dishwasher in October 2017.

#### Other smart products

In addition to our smart water purification system and our smart kitchen lineup, we also offer a diverse array of IoT products that complements our Home OS platform and addresses users' needs across different home scenarios. Some of our key other smart products lines include:



W9X Voice Control Washing Machine



Smart Water Heater (16L Voice Control Version)

W9X Voice Control Washing Machine. When using our smart washing machine, users no longer need to navigate through a bewildering washing cycle selection menu. Instead, they can simply use short sentence voice commands like "wash this bedsheet for me" or "pick a mode." The high-capacity detergent compartment can store up to one-month's usage, and precisely dispense detergent and softener based on an analysis of the load, fabric, and water quality. Our W9X washing machine is seamlessly embedded with

an interface through which users can access our value-added businesses. When the detergent or the softener level is low, the washing machine will remind users to replenish and can place orders after the users confirm through the embedded interface. The washing machine can be remotely controlled via the Viomi app or other Viomi smart home devices, and will notify users when the washing cycle is finished. We also offer a washer-dryer unit. We began selling our W9X washing machine in April 2018.

Smart Water Heater (16L Voice Control Version). Traditional water heaters do not perform consistently all year round because they are not tailored to water temperatures and the weather conditions of different seasons. Thanks to our AI technology and the duo control mode (water and gas two-way adjustment), our on-demand water heater can intelligently select and maintain the water temperature that is the most suitable for the season, while allowing the user to set the temperature with precision of  $\pm 1^{\circ}$ C. Our water heater is fitted with bypass channel technology to avoid sudden temperature fluctuations when the user turns the faucet on and off. In the voice control version, the smart water heater can be controlled via natural language commands. It can also be controlled by our other IoT products such as the 21Face and the VioV, demonstrating the holistic IoT @ Home lifestyle experience. In the app that is compatible with the water heater, the user can set up different profiles for family members so that each has a preferred setting. Our smart water heater is expected to go on sale in August 2018.

### Products in development

We continue to focus on new, innovative product development to address evolving user preferences and to further expand our offerings of IoT-enabled smart home products across all our product lines. Below are some products that we are expect to roll out in the near future.



*Eyebot.* Eyebot is our AI-enabled range hood that can track and recognize the volume and movement of the smoke. When users are cooking Chinese cuisines, the volume and moving patterns of the smoke vary significantly. Eyebot uses its high-definition camera with a 210° wide-angle lense. The camera captures the image of smoke and transmits the image to the processing unit. The image is then recognized and analyzed in real time using our AI technology, which can distill information regarding the smoke's volume and movement, and intelligently distinguish that information from the user's movement. Based on its analysis of the volume and movement of the smoke, the processing unit adjusts the operation of the suction fan. In addition, the hood's capture panel can be lowered to reduce its distance from the smoke, achieving maximum capture. Using a powerful suction fan, Eyebot can achieve a maximum exhaust volume of 23 cubic meters per minute. Eyebot's other features include the camera's night vision function, active noise cancellation, voice control, and reminder to turn off the stove when not active. We expect to begin selling Eyebot in October 2018.

VioV. VioV is our smart speaker with touch screen; it can control all of our other smart home products and monitor the status of the tasks they are running. For example, it can set our smart hot water dispenser to the user's desired temperature, which it identifies through facial recognition. VioV can tell the

smart robot vacuum to start cleaning at the proper time, as well as notify users when the washing machine finishes its cycle.

VioV is also capable of voice interaction, gesture control, music playback, making to-do lists, setting alarms, playing audiobooks, and providing weather, traffic and other real-time information —all hands-free. It is distinguished from other smart speakers by its touchscreen, which visually displays VioV's responses to demands as well as various content and information. It can also display prompts regarding news headlines, suggested commands, and other information. Users can ask it to play a song of a particular artist or genre and stream over Wi-Fi. We expect VioV to keep getting smarter and to have new features as we continuously upgrade the system and collect more data on users' individual preferences. We expect to begin selling VioV in August 2018.

*Smart air system.* We are developing a smart air system that will consist of our air ventilator and purifier, our aromatherapy humidifier, and air sensors. We expect to begin selling these products in 2019.

*Air ventilator and purifier.* Our two-in-one air ventilator and purifier offers the following features in a sleek form: ventilation, air purification, supplementary heating, and sterilization. It can achieve a high clean air delivery rate, resulting in a more efficient air purification process and cleaning. Through our mobile app, the air ventilator and purifier allows the users to monitor in real time the air quality at home and start and shut down the system. If connected with an air conditioner and other smart appliances, the air ventilator and purifier can control the environment of the home. The machine operates quietly so that the users get the air quality they want without unwanted noise. We expect to begin selling this product in 2019.

#### Consumable products

We offer a range of consumable products complementary to our IoT products, which provide us with regular and recurring revenue streams across the life cycle of our IoT products. Consumers can purchase such products either through our sales channels or through the e-commerce platform embedded within various of our IoT products. They feature easy installation mechanisms so that consumers can effortlessly install the products themselves.

*Water filters.* We offer replacement water filters compatible with both our self-branded and Xiaomi-branded smart water purifiers. Our water filters play a major role in the innovative design, high performance, and economic efficiency of our water purifiers. Our filters feature authentication verification through QR codes.

*Water pitcher filter.* Our water pitcher filter features seven-layer filtration that can effectively remove small particles, limescale, chlorine, lead, copper, and cadmium. Both the filter shell and the filtering materials can kill bacteria. The pitchers use a 360° water channel design that optimizes the use of the filtering materials.

*Plant-based air filter.* Our refrigerators are equipped with plant-based air filters that kill bacteria and freshen the air in the refrigerators' compartments. Traditional refrigerators are also equipped with air filters, but they are typically buried in the air channel and cannot be easily replaced. Our air filters are easily replaceable, guaranteeing constant freshness of the air.

#### Value-added businesses

Another key component of our Home OS platform is our suite of value-added businesses.

#### Services

We believe home is the most important and natural consumption environment. Together with our vibrant partner ecosystem, we offer value-added services that can capture various scenariodriven

consumption events in the home environment, such as enabling users to purchase products as and when the need arises within the comfort of their home. We achieve this through e-commerce platforms and interfaces embedded within and integrated with various of our IoT products. We work closely with our ecosystem partners, including Yiguo, Unilever, Finish, Sundiro, and Unilife, to deliver these services to our users.

A consumption scenario is a combination of specific location, timing and user that leads to a user's ultimate decision to make a purchase. A user's willingness to purchase and the considerations related to the purchase vary depending on the scenario. When there is a household need in a specific scenario, our products can address that need the moment it arises. Moreover, because our products can collect a vast amount of household behavior data, analyze that data utilizing AI technology and deep learning, and create accurate household profiles, the consumption need can be addressed before the user realizes that it exists. After the need is identified, the user can interact with our IoT products operating in that exact scenario and place the order for the product or service.

For example, when the laundry detergent is running low, our washing machine can remind the user or automatically place the order for refill. Similarly, our water purifier can detect when the water filter needs to be replaced and alert the user or automatically order replacements.

We also offer certain installation services for our products.

#### Other products

We also offer a variety of other household products to supplement our IoT products. These products include water quality meters, aromatherapy humidifiers, water filter pitchers, and stainless steel insulated water bottles.

### Software, Artificial Intelligence and Data Analytics Systems

We rely on our advanced software, innovative AI technology and powerful data analytics capability to develop, operate, and continuously enhance our Home OS platform.

#### Advanced software

We have developed advanced software to achieve interconnectivity among our IoT products and to support and expand their functionalities. Our software is equipped with public API (application programming interface) through which other parties' software and products can be connected to and integrated with ours.

All of our IoT products that are equipped with interactive screens run the Android operating system, which can operate software applications with advanced and diverse functions and serve as the platform on which all of our IoT products connect. The rest of our products have embedded systems that operate both locally and on the cloud. Our Viomi Store mobile app allows customers to quickly and efficiently discover, review, select and purchase our products. In addition, the Viomi Store serves as the control app for our products, and enables our users to manage, monitor and interact with our IoT products. Using our cloud-based software system, our products receive automatic updates, often on an overnight basis, to incorporate new functionalities and grow smarter over time based on our data analysis.

#### Artificial Intelligence

We intend to leverage ongoing advancements in artificial intelligence by incorporating them into our products and services. Our AI technology team develops and refines our proprietary, artificial intelligence-based algorithms, and leverages third-party AI components to build a more effective system. For example, for our voice recognition technologies, we have independently developed the natural language processing and semantic recognition functions (including the e-commerce component), while utilizing speech synthesis engine and Q&A components provided by iFLYTEK, an industry leader in voice recognition technologies.

### Voice, facial, gesture, and image recognition and control

Our artificial intelligence technology enables our products to utilize voice-, facial-, gesture-, and image-recognition to offer natural-language user interfaces. These capabilities allow users to communicate with and give commands to our IoT products through common speech or gestures, mimicking natural interactions among human beings. In addition to the added convenience in user interface, the user can communicate with our products in new and advanced ways. For example, when voice control is not ideal because the background noise is too strong or, on the contrary, when everyone is asleep, the user can use gestures to wake up our products and give commands.

Our products' facial-recognition capabilities replace password-based security measures, achieving convenient, natural, and smooth user interaction while safeguarding the security and integrity of user-connected smart homes. The image recognition function incorporated in some of our products helps those products to better carry out their specific tasks in an unprecedented way. For example, Eyebot, our under-development smart range hood, identifies the volume and moving patterns of the smoke using image recognition, processes the information collected, and adjusts the operation of the fans accordingly to achieve maximum efficiency and effectiveness.

We have developed VioBrain, an AI-based back-end system that operates on all of our IoT products that use AI functions. VioBrain carries out the voice-, facial-, gesture-, and imagerecognition functions on our IoT products. It intelligently employs the analysis results from our data analytics platform and pushes the most relevant and actionable information to the user. For example, it can remind the user to replace a filter based on the water quality data uploaded by our smart water purifiers. It also enables the refrigerator to remind the user to replenish food based on the user's consumption behavior and by identifying the food in storage. VioBrain forms a virtuous cycle between user interaction, big data analytics and AI-driven features. As more of our users interact with smart home products, the more data points we gather, enabling further refinement of algorithms and functionalities.

### Water quality analysis

Our smart water purifiers can monitor in real time the water purification process and parameters of water, including water quality, pressure, temperature, and volume. This information is then analyzed using our AI algorithms and the water purifier automatically adjusts various aspects of its operation, such as the waste water ratio, intelligent pulse cleaning, and system water pressure to maintain ideal working conditions.

#### Data analytics

Through users' interaction with our products, we can obtain a large amount of household data. The advanced sensors embedded in our products can capture, accumulate and upload large quantities of user and household data. Our users' behavior and sequential data is stored strictly in compliance with stringent data privacy standards and data security requirements.

Our dedicated big data analysis team has developed our own data analytics platform. We use this platform to extract the maximum value and intelligence from large amounts of data. Analyzing this data enhances our understanding of user behavior, and we are thus able to further develop our Home OS platform to better serve our customers. By providing better solutions, we believe we will attract more users over time. More users on our platform can then generate more data for our software analytics, enhance our software and algorithms, and lead to a better user experience, which in turn can attract more users to our platform, a powerful virtuous cycle. For example, we are able to draw a complete map of China's water quality levels by region and improve our water purifier's performance through this insight. We can also generate dynamic predictions of the remaining service life of the filters based on this insight.

We consider the protection of the personal privacy of each of our users to be of paramount importance. We collect only anonymous data and only with users' consent, and all sensitive data is encrypted. We use such data only for the improvement of our products and services. Furthermore, our employees' access to our internal information management system is limited to verified IP address and we restrict the scope of such access based on the duty of the employee. Our data is stored securely in both KSYUN and Alibaba Cloud.

### **Omnichannel F2C New Retail Platform**

Our Omnichannel F2C new retail platform consists of an efficient network of online retail channels and Viomi offline experience stores. This platform supports us in offering consistent pricing and a flattened distribution channel. We provide a seamless, consistent shopping experience that makes purchasing our products easy, inviting and hassle-free.

#### Online

We sell our products online primarily through online direct sales and to third-party online platforms, such as JD.com and Suning.

We sell our products directly to consumers through our official website, our Viomi Store mobile app, and our flagship stores on TMall.com and JD.com, as well as through Youpin.mi.com. Through our official website, potential customers can learn about our customer service and after-sale service programs. Our official website provides a detailed description and illustration of the innovative features and technologies of our full product line-up. Our official website also includes a QR code linked to our WeChat Viomi store, which has a logical layout that makes the purchasing experience more convenient. Our official website can also connect potential customers to their nearest offline stores for them to actually experience our IoT products in a home-like setting. Our Viomi Store mobile app allows customers to quickly and efficiently discover, review, select and purchase our products.

Below is a screenshot of our Viomi Store mobile app.



We also sell our products to third-party online platforms, including major e-commerce players such as JD.com and Suning. We believe that the sales of our products to these leading e-commerce platforms enables us to take advantage of their established customer base and brand recognition, and helps us to reach a wide group of customers in a variety of markets.

### Offline

As an integral part of our F2C new retail strategy, we have established a large network of Viomi offline experience stores operated by our third-party network partners. We provide consistent training to educate the salespersons of our network of offline experience stores as we believe that the sales of our products can be enhanced by knowledgeable salespersons who can convey the value of hardware and software integration and demonstrate the benefits of our Home OS platform. Also, we believe that having direct interaction with our targeted customers is an effective way to demonstrate the advantages of our products over those of our competitors, and that providing a high-quality sales and after-sales customer support is critical to attracting new users and retaining existing ones.

Together with our network partners, we had established a network of approximately 700 Viomi offline experience stores, the majority of which were stand-alone stores, as of June 30, 2018.

Below are pictures of a Viomi offline experience store.



### Scenario-driven presentation and bundled sales

We display our products so that consumers are able to test first-hand our Home OS platform and the IoT @ Home lifestyle experience. Customers can then place orders for products they wish to purchase either directly at those stores or by scanning the QR code, after which the selected products are delivered to them directly.

In addition, since customers in these Viomi offline experience stores can experience the full range of our products and see how they interact with each other, we believe they are more likely to engage in bundled purchases.

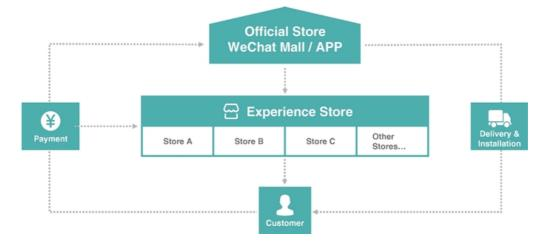
### Asset-light model and flattened distribution channel

Through our agreements with our regional network partners, we authorize them to open and operate Viomi offline experience stores within a designated area, either by directly operating those stores or through franchise operating arrangements. We have the technology infrastructure to manage our regional network partners. We control the qualification of new regional network partners, provide extensive ongoing training to them, and periodically review their performance.

Such an asset-light model is cost-efficient, and we believe the network of Viomi offline experience stores is well-suited to China's fragmented and localized customer needs. With our flattened distribution layers, we are able to support attractive pricing of our products. Utilizing this highly scalable model, we can leverage the resources of our regional network partners to achieve rapid expansion and deep penetration of our network without significant capital outlays.



Below is an illustration of our F2C sales model and flattened distribution structure.



#### Retail channel control

We conduct our offline sales mostly through the network of Viomi offline experience stores, giving us control of the presentation of our brand. This strategy allows us to present our brand in a consistent manner, including marketing, pricing and product presentation. It also enables us to reduce logistical complexities and costs as we are not subject to timing, delivery and quantity requirements set by third-party retailers, allowing our employees to instead concentrate on product development and customer service.

### **Research and Development**

We are passionate about developing new and innovative products and services.

#### Scenario-driven approach

Instead of focusing on bringing a new product to market, we start our product development process by identifying a scenario built upon a number of our IoT products that together can address the user's specific scenario-based needs. Based on this information, we identify the respective products necessary to cater to such a scenario.

### Team composition

As of June 30, 2018, our total research and development staff consisted of approximately 228 employees across multiple R&D centers and product groups teams, representing 43.3% of our total number of employees. We incurred RMB29.9 million, RMB60.7 million (US\$9.2 million) and RMB49.0 million (US\$7.4 million) in research and development expenses in 2016, 2017 and the six months ended June 30, 2018, respectively.

Our research and development team includes global and cross-industry experts in technical product hardware development, software, AI, including industry experts who previously worked at Dyson, Siemens, and Bosch.

### Hardware

Our hardware engineering team supports our product design and the design of key system components. Our industrial design team works closely with product managers and development engineers throughout the entire production cycle.

Our product development cycle consists of five phases: conceptualization, product design, technical design, tooling and pilot production, and commercial production. After a product is launched, we continuously improve our products, refine our design and uncover defects by monitoring user feedback. This feedback is both manually reviewed and automatically aggregated and analyzed, and through it we draw key insights for product improvement.

We opened a hardware innovation center in 2017, which is headed by an industry expert who previously worked with market leaders for innovation.

### Software

Our software engineering team, consisting of about 104 software engineers as of June 30, 2018, is responsible for developing our company-wide software platform to support the integration of our products and applications, the transmission, storage and processing of user data, the implementation of user-product interaction, the internal management of manufacturing and distribution, as well as our AI algorithms. We rely on our software to connect our IoT products and our cloud-based system. The key elements of our software engineering philosophy include security, reliability and extensibility.

### Artificial Intelligence

In 2016, we opened our specialized AI lab that focuses on applying AI technology to our Home OS platform. These applications include voice and gesture recognition and control, facial, image, and movement recognition, and algorithms based on big data and deep learning. We develop certain core components of our AI technologies and incorporate third-parties' solutions with respect to other components to build an effective system.

#### **Intellectual Property**

Intellectual property rights are fundamental to our business, and we devote significant time and resources to their development and protection. We rely on a combination of patent, copyright, trademark and trade secret laws, as well as confidentiality agreements, to establish and protect our proprietary rights. We generally do not rely on third-party licenses of intellectual property for use in our business.

As of the date of this prospectus, we have 686 patents registered with the State Intellectual Property Office of China, among which: (1) 69 registered patents will expire in 2024; (2) 63 registered patents will expire in 2025; (3) 307 registered patents will expire in 2026; (4) 216 registered patents will expire in 2027; (5) 5 registered patents will expire in 2028; (6) 13 registered patents will expire in 2034; (7) 9 registered patents will expire in 2035; and (8) 4 registered patents will expire in 2036.

Globally, as of the date of this prospectus, we have 32 patents registered and over 70 pending patent applications in various overseas countries and jurisdictions, including the United States, Europe, India, Korea and certain Southeast Asia countries, among which: (1) 3 registered patents will expire in 2026; (2) 8 registered patents will expire in 2027; (3) 9 registered patents will expire in 2031; (4) 3 registered patents will expire in 2032; (5) 8 registered patents will expire in 2036; and (6) 1 registered patents will expire in 2037.

As of the date of this prospectus, we have registered over 100 trademarks in China.

In addition to the protections described above, we generally control access to and use of our proprietary and other confidential information through the use of internal and external controls, such

130

as

use of confidentiality agreements with our employees and outside consultants, and our employees seconded at our contract manufacturers.

#### **Relationship with Xiaomi**

Xiaomi is our strategic partner and shareholder. Our strategic partnership with Xiaomi gives us access to Xiaomi's ecosystem users, market and data resources and related support. Meanwhile, our strong research and development capabilities and innovative products and services also enrich Xiaomi's suite of offerings, resulting in a mutually-beneficial relationship between Xiaomi and us.

Our cooperation with and sales to Xiaomi extends to a wide arrange of products, which currently include Xiaomi-branded water purification systems, water purifier filters, as well as other complimentary products such as kettles and water quality meters. Sales of these products are governed by a business cooperation agreement, pursuant to which Xiaomi is responsible for the distribution and sales of these products through its networks and sales channels. Please see the description under "Related Party Transactions—Our Relationship with Xiaomi" for a summary of the material terms of this business cooperation agreement. We recover our manufacturers and logistics cost when we deliver Xiaomi-branded products. In addition, we will also share a portion of net profits when Xiaomi is successful in selling such products to end users.

We also sell our own Viomi-branded products through Xiaomi's e-commerce platform, Youpin.mi.com, directly to consumers. We are charged with service fees proportionate to the sales amount of our products excluding refunds, or as otherwise agreed for certain products. Please see the description under "Related Party Transactions—Our Relationship with Xiaomi" for a summary of the material terms of the commission sales agreement.

In 2016 and 2017 and the six months ended June 30, 2018, we generated a majority of our net revenues from sales to Xiaomi of Xiaomi-branded smart water purifiers and affiliated products. For a detailed discussion of our risks associated with the cooperation with Xiaomi, see "Risk Factors—Risks Related to Our Business and Industry—Xiaomi is our strategic partner and our most important customer. Any deterioration of our relationship with Xiaomi could have a material adverse effect on our operating results."

### Sales and Marketing

#### Our sales team

Our sales team consists of a marketing team and a branding team. Our sales team works directly with customers across our platforms including our Viomi store mobile app, our official website, our WeChat Viomi store, and our third-party online platforms. Our sales team also works closely with third-party online platforms.

Our marketing team positions and prices our products and produces promotional materials such as informative videos and brochures. They manage the relationships with our extensive network of third-party partners, design the Viomi offline experience stores, and provide training and support to ensure the proper presentation of the functionalities of our Home OS platform in our offline expansion efforts.

Our branding team operates our participation in offline events such as the Appliance & Electronics World Expo and our product launches. They manage our public relation activities and direct our advertising and branding efforts.

### Marketing

Our marketing is focused on building our brand reputation, increasing market awareness of our Home OS platform, driving customer demand and developing a strong sales pipeline, as well as collaborating with our third-party partners across our sales channels. Examples of our marketing initiatives include:

### Branding and endorsements

Since our inception we have been emphasizing the value of customer feedback and direct communications with our users. In order to reach a wider customer base, we engage popular celebrities as brand ambassadors for our products and sponsor popular variety shows in China. For example, we hired Ms. Mi Yang, a successful actress with significant following, as our brand ambassador in 2017 to promote our water purifier. On April 11, 2017, we launched our "Viomi 11-18 Brand Day" campaign under which we offer sales and promotions during an 8-day period of each month. In 2018, we also started to sponsor the TV series *Negotiator*, and the reality show *Who's the Detective*, and the music show *Come Sing With Me*, all broadcast on the leading entertainment channel Hunan TV. In *Who's the Detective*, our connective smart home devices are deeply integrated into the plot of the show, often advancing the development of the story as an AI detective.

#### Events marketing

We organize and participate in various official offline events to promote our brand and the idea of a connected smart home. Our "Viomi 11-18 Brand Day" campaign includes not only online promotions, but also offline marketing efforts in the Viomi offline experience stores across the nation. We participated in exhibitions and forums such as the Appliance & Electronics World Expo 2018 and the 2018 "Belt and Road" Finance and Investment Forum. We successfully participated in shopping festivals across e-commerce platforms such as "618," "Singles' Day" and "Double Twelve," which are highly popular among Chinese consumers.

#### Social media

Our Viomi fans form WeChat groups where they can learn about our upcoming products, share thoughts and experiences, discover new functionalities, and make recommendations for improvements for our products and service. Our representatives regularly participate in the group discussions to respond to users' queries and to better understand users' fast-changing needs. We also maintain various official social media accounts to actively engage with users by answering their questions and concerns. As of June 30, 2018, we had a total of about 0.8 million followers on our WeChat and Viomi Store App.

#### Customer service

User experience is a key focus for our business. We strive to provide personalized support for our users, including support from live customer service representatives. If customers who shop through our online channels have any inquiries or complaints about our products or the ordering process, they can contact customer service representatives through real-time online chat or through our toll-free customer service phone number. To better serve our customers who may prefer offline interaction, our Viomi Store app also automatically shows the nearest Viomi offline experience store based on the location of the user.

#### After-sale service

The goal of our after-sale service is to create the best user experience for our customers. Our customers may return all products purchased from our official Viomi online store and other online platforms within seven days from receipt. Our customers may also have their products replaced for specific types of defects or quality issues as required under the relevant laws and regulations.

### Delivery, installation, and maintenance

We ship, install, and maintain our products purchased online through third-party service providers. We have developed relationships with third-party logistics service providers to expand the geographic coverage of our shipping capabilities. We generally are able to have our products installed at the home of the customer within 10 days after online order placement.

#### Manufacturing and Fulfillment

#### Procurement and manufacturing

We outsource the substantial majority of the manufacturing of our products to our contract manufacturers, while assembling certain key components and high-end products, such as the UV module in our water purifiers, the instant heating modules, and V series water purifiers, in our own manufacturing facility.

Our outsourcing arrangements include confidentiality agreements, supply agreements, and quality control agreements. For products we sell to Xiaomi, Xiaomi provides us with production forecasts on a rolling basis, which serve as the primary indicator for our component procurement efforts. For our self-branded products, we procure completed components based on our internal sales and production plan for the next three months at the beginning of each month on a rolling basis.

We believe that outsourcing the manufacturing of our products provides us with greater scale and flexibility at lower costs than solely relying on our own manufacturing facility. We outsource the manufacturing of our products to a number of contract manufacturers, who produce our products using design specifications and standards that we have established. We also help our contract manufacturers to design the equipment and tooling used in the production and help train their workers. We evaluate on an ongoing basis our current contract manufacturers and component suppliers, including whether or not to utilize new or alternative contract manufacturers or component suppliers.

We procure certain key raw materials and components from domestic and overseas suppliers, and then consign them to our contract manufacturers. Our suppliers generally also provide direct order fulfillment services with logistics that include delivery of parts and assembly to either our own facility for inspection or our contract manufacturers directly.

#### Inventory management

Our inventory primarily consists of finished products and raw materials. We manage our inventory with measures appropriate to the use and nature of the inventory. Our manufacturing plans are designed and implemented to accommodate our sales and maintain reasonable inventory levels. We receive aggregated and geographically-enabled inventory data feeds from our centralized distribution network, which facilitates product shipment from warehouses that are closer to the delivery destination. Through close coordination with our customers and contract manufacturers and frequent purchases of components from suppliers, we are able to carry low levels of raw materials and in-process inventories, minimizing inventory risk.

### Product quality assurance

We are committed to maintaining the highest level of quality in our products. We developed the quality assurance management software that monitors the manufacturing and quality assurance process used across our own manufacturing facility as well as our contract manufacturers. We have designed and implemented a quality management system that provides the framework for continuing improvement of our products and processes. For our new product lines, we conduct thorough examinations of product samples and each of their components at the product verification testing stage to make sure they satisfy all of our technical requirements. For our existing product lines, we also have a quality assurance team that

establishes, communicates and monitors quality standards by product category. In addition, we have quality assurance personnel seconded to the facilities of our contract manufacturers to ensure that they fully adhere to our quality standards in the production process.

We have constant access to each manufacturing facility of our contract manufacturers, and our quality control team continuously monitors the quality of incoming components, materials and finished products, as well as the manufacturing processes at our contract manufacturers' facilities. We also require our partners to maintain quality control over their logistics, production and quality inspection procedures based on ISO9001 quality standards.

#### IT Infrastructure

Our network infrastructure is designed to satisfy the requirements of our operations, to support the growth of our business and to ensure the reliability of our operations as well as the security of information on our platform. We continuously develop our platform to offer users an effortless and seamless experience across all of our products and services, while at the same time enhancing the reliability and scalability of our platform.

We have contracted with KSYUN and Alibaba Cloud Services to utilize their infrastructure, such as computing services, storage, server and bandwidth. We have a working data redundancy model with comprehensive backups of both cloud services. This redundancy supports the reliability of our network and the stable operation of our business.

### Competition

We compete with other companies in all aspects of our business, particularly companies that are in the household appliances and smart home markets. The household appliances and smart home markets have a large number of participants, including traditional appliances and consumer electronics companies as well as AI and consumer internet companies that are moving into the hardware space.

We believe the principal competitive factors impacting the market for our products include: brand recognition, value for money, user experience, breadth of product and service offerings, product functionality and quality, sales and distribution as well as supply chain management. We believe we can compete favorably on the basis of these factors. Viomi has been developed as an aspirational, "next generation" brand with attractive value propositions that aims to bring the full suite of AI capabilities and IOT experience to the home environment, while continuing to leverage Xiaomi's brand recognition for Xiaomi-branded products. We plan to continue to leverage our strong research and development capabilities and introduce new and innovative products with advanced functionalities to market. In addition, we have developed strong and diversified sales channels via our omnichannel F2C new retail sales strategy and are making investments to strengthen our supply chain management resources. However, the industry in which we compete is evolving rapidly and is becoming increasingly competitive. For additional information, see "Risk Factors—Risks Related to our Business and Industry—We operate in highly competitive markets, and the scale and resources of some of our competitors may allow them to compete more effectively than we can, which could result in a loss of our market share and a decrease in our net revenues and profitability."

# Employees

We had 527 employees as of June 30, 2018, respectively. The following table sets forth the numbers of our employees categorized by function as of June 30, 2018:

	As of June 30, 2018
Function:	
Research and development	228
Operational management	20
Sales and marketing	257
General administration	22
Total	527

We invest significant resources in the recruitment and training of our employees in support of our fast-growing business operations. We have a variety of training programs.

As required by laws and regulations in China, we participate in various employee social security plans that are organized by municipal and provincial governments, including housing, pension, medical insurance, childbirth insurance, work-related injury insurance, employment injury insurance, maternity insurance and unemployment insurance. We are required under PRC law to make contributions to employee benefit plans at specified percentages of the salaries, bonuses and certain allowances of our employees, up to a maximum amount specified by the local government from time to time.

We enter into standard confidentiality and employment agreements with our key employees. The agreements with our key personnel typically include standard non-compete covenants that prohibit the employee from competing with us, directly or indirectly, during his or her employment and for two years after the termination of his or her employment, provided that we pay compensation equal to a certain proportion of his or her pre-departure salary on a monthly basis during the restriction period.

We believe that we maintain a good working relationship with our employees, and we have not experienced any material labor disputes.

### **Properties and Facilities**

Our headquarters are located in Guangzhou, China, where we rent the office building with an aggregate floor area of approximately 1,080 square meters. Our research and development facilities and our management and operations facilities are located at our headquarters. Our manufacturing facility and office space located in Shengda Industry Park in Foshan, Guangdong Province, has an aggregate floor area of approximately 8,025 square meters.

We currently lease and occupy approximately 1,301 square meters of office space in Guangzhou, approximately 84 square meters of office space in Beijing and approximately 95 square meters of office space in Hangzhou. These leases vary in duration from one to six years.

#### Insurance

We maintain various insurance policies to safeguard against risks and unexpected events. We have purchased product liability insurance for our products, including water purifiers, gas stoves, range hoods and refrigerators, sold in the domestic market as well as those exported to the overseas market. We maintain public liability insurance for any personal injury or property loss of any third party occurred in our operating address of Foshan Viomi.

In line with general market practice, we do not maintain any business interruption insurance, which is not typical in our industry or mandatory under Chinese laws. We do not maintain key-man life insurance or

insurance policies covering damages to our IT infrastructure or information technology systems. We also do not maintain insurance policies against risks relating to the Contractual Arrangements.

### Legal Proceedings

We are currently not a party to any material legal or administrative proceedings. We may from time to time be subject to various legal or administrative claims and proceedings arising in the ordinary course of business. For instance, please refer to "Risk Factors—Risk Related to Our Business and Industry—We may encounter claims alleging our infringement of third-party intellectual properties from time to time" for information of certain such litigation. Litigation or any other legal or administrative proceeding, regardless of the outcome, is likely to result in substantial cost and diversion of our resources, including our management's time and attention.

## REGULATIONS

The majority of our business is located in PRC, and laws and regulations in PRC are most relevant to our business. This section sets forth a summary of the most significant rules and regulations that affect our business activities in China.

## Regulation on Value-Added Telecommunication Services

The Telecommunications Regulations of the PRC, promulgated by the State Council in 2000 and last amended in February 2016, provide a regulatory framework for telecommunications services providers in PRC. These regulations require telecommunications services providers to obtain operating licenses prior to the commencement of their operations. The telecommunications services are categorized into basic telecommunications services and value-added telecommunications services. According to the Catalog of Telecommunications Business, attached to the Telecommunications and last amended by the Ministry of Industry and Information Technology, in December 2015, transaction processing services provided via fixed network, mobile network and Internet fall within value-added telecommunications services.

The Administrative Measures on Internet Information Services, promulgated by the State Council in 2000 and amended in January 2011, set out guidelines on the provision of internet information services. This rule classified internet information services into commercial internet information services and non-commercial internet information services, and a commercial operator of transaction processing services must obtain an operating permit for value-added telecommunications services of internet information for the provision of online data processing and transaction processing services (the EDI License) from the appropriate telecommunications administration authorities. The Administrative Measures for Telecommunications Businesses Operating Licensing, promulgated by the Ministry of Industry and Information Technology, or the MIIT, in July 2017 and effective on September 1, 2017, provides that a commercial operator of value-added telecommunications services must first obtain a telecommunications Operating License is classified as the Cross-regional Value-added Telecommunications Operating License and the Value-added Telecommunications use and the value-added Telecommunication such as business performance of the telecommunications business in the previous year, the actual progress in network buildup, business development, turnover of staff, institutional restructuring and service quality to the issuing authorities.

Pursuant to the Provisions on the Administration of Foreign-Invested Telecom Enterprises, promulgated by the State Council in 2001 and amended in 2016, the primary foreign investor of a foreign-invested telecom enterprise operating value-added telecom services shall have a good track record of, and operation experience in, operating value-added telecom services. In addition, the establishment of a foreign-invested telecom enterprise operating value-added telecom services requires approval from the Ministry of Industry and Information Technology.

To comply with these regulations, we have adopted the VIE structure and obtained an EDI license through Foshan Viomi, one of our VIEs, which allows us to provide value-added telecommunications services through our value-added e-commerce platform.

### **Regulation on Catalogue relating to Foreign Investment**

Investment activities in the PRC by foreign investors are subject to the Catalogue for the Guidance of Foreign Investment Industry, or the Catalogue, which was promulgated and is amended from time to time by the Ministry of Commerce and the National Development and Reform Commission. Pursuant to the latest Catalogue, amended and issued on June 28, 2018, and effective on July 28, 2018, or the 2018

Catalogue, industries listed therein are divided into two categories: encouraged industries and the industries within the catalogue of special management measures, or the Negative List. The Negative List is further divided into two sub-categories: restricted industries and prohibited industries. Any industry not falling into any of the encouraged, restricted or prohibited categories is classified as a permitted industry for foreign investment. Establishment of wholly foreign-owned enterprises is generally allowed in industries outside of the Negative List. For the restricted industries within the Negative List, some are limited to equity or contractual joint ventures, while in some cases Chinese partners are required to hold the majority interests in such joint ventures. In addition, restricted category projects are subject to government approvals and certain special requirements. Foreign investors are not allowed to invest in industries in the prohibited category. Industries not listed in the Negative List are generally open to foreign investment unless specifically restricted by other PRC regulations.

In October 2016, the Ministry of Commerce issued the Interim Measures for Record-filing Administration of the Establishment and Change of Foreign-invested Enterprises, and revised in July 2017. Pursuant to FIE Record-filing Interim Measures, the establishment and change of FIE are subject to record-filing procedures, instead of prior approval requirements, provided that the establishment or change does not involve special entry administration measures. If the establishment or change of FIE matters involves the special entry administration measures, the approval of the Ministry of Commerce or its local counterparts is still required. Pursuant to the Announcement [2016] No. 22 of the National Development and Reform Commission and the Ministry of Commerce dated October 8, 2016, the special entry administration measures for foreign investment apply to restricted and prohibited categories specified in the Catalogue, and the encouraged categories are subject to certain requirements relating to equity ownership and senior management under the special entry administration measures.

Currently, our business related to the development and application of IoT technology falls within the encouraged category while our provision of e-commerce services falls within the permitted category.

## **Regulation on Product Quality and Consumer Protection**

The PRC Product Quality Law applies to all production and sale activities in China. Pursuant to this law, products offered for sale must satisfy the relevant quality and safety standards. Enterprises may not produce or sell counterfeit products in any fashion. Any producer or seller producing or selling products that do not conform to the national standards or trade standards for ensuring human health and the personal or property safety shall be ordered to stop production or sale of the products; the products illegally produced or sold shall be confiscated; a fine no less than the equivalent of, but not more than three times, the value of the products illegally produced or sold (including those already sold and those not yet sold, hereinafter the same) shall be imposed concurrently; if there are illegal proceeds, such proceeds shall be confiscated concurrently; if the circumstances are serious, the business license shall be revoked. If the case constitutes a crime, criminal liability shall be investigated. Where a defective product causes physical injury to a person or damage to another person's property, the victim may claim compensation from the manufacturer or from the seller of the product. If the seller pays compensation and it is the manufacturer that should bear the liability, the manufacturer pays compensation and it is the seller that should bear the liability, the manufacturer against the seller.

The PRC Consumer Protection Law, as amended in October 2013 and effective in March 2014, sets out the obligations of business operators and the rights and interests of the consumers. Pursuant to this law, business operators must guarantee that the commodities they sell satisfy the requirements for personal or property safety, provide consumers with authentic information about the commodities and guarantee the quality, function, usage and term of validity of the commodities. Where business operators use internet, television, telephone, mail or other means to sell their commodities, consumers have the right to return such commodities, except the following commodities within seven days from the date when the consumers receive the commodities without giving any reason:

- 1. commodities customized by the consumers;
- 2. fresh perishable commodities;
- 3. digitized commodities such as audio-video products and computer software downloaded online or opened by the consumers; and
- 4. delivered newspapers and periodicals.

Where business operators use internet, television, telephone, mail or other means to provide goods or services, or provide securities, insurance, banking or other financial services, they shall provide consumers with information in regard to themselves and the goods or services provided such as business address, contact information, quantity and quality, price or fees, term and method of performance, safety precautions, risk warnings, after-sale services, and civil liabilities. Consumers whose legitimate rights and interests are infringed while purchasing goods or receiving services via an online trading platform shall have the right to claim compensation from the vendor of the goods or the provider of the services. Failure to comply with the Consumer Protection Law may subject business operators to civil liabilities such as refunding purchase prices, exchanging commodities, repairing, remanufacturing, ceasing damages, compensation, and restoring reputation, and even subject the business operators or the responsible individuals to criminal penalties if business operators commit crimes by infringing the legitimate rights and interests of consumers. If the goods or services a business operator shall compensate feor the medical expenses, nursing expenses, transportation expenses and other reasonable fees for treatment and rehabilitation as well as the reduced income for loss of working time.

Under the Tort Law of the PRC, which became effective on July 1, 2010, producers shall bear tortious liability for damage caused to others by their defective products. If damages to other persons are caused by defective products due to the fault of a third party, such as the parties providing transportation or warehousing, the producers and the sellers of the products have the right to recover their respective losses from such third parties. If defective products are identified after they have been put into circulation, the producers or the sellers shall take remedial measures such as issuance of a warning, recall of products, etc. in a timely manner. The producers or the sellers shall be liable under tort if they fail to take remedial measures in a timely manner or have not made efforts to take remedial measures, thus causing damages. If the products are produced or sold with known defects, causing deaths or severe adverse health issues, the infringed party has the right to claim punitive damages in addition to compensatory damages.

We are subject to the above laws and regulations as an online retailer of IoT products and believe that we are currently in compliance with these regulations in all material aspects.

#### **Regulation on Intellectual Property Rights**

The PRC has adopted comprehensive legislation governing intellectual property rights, including patents, trademarks, copyrights and domain names.

#### Patents

Pursuant to the PRC Patent Law, most recently amended on December 27, 2008, and its implementation rules, most recently amended on January 9, 2010, patents in China fall into three categories: invention, utility model and design. An invention patent is granted to a new technical solution proposed in respect of a product or method or an improvement of a product or method. A utility model is granted to a new technical solution that is practicable for application and proposed in respect of the shape, structure or a combination of both of a product. A design patent is granted to the new design of a certain product in shape, pattern or a combination of both, and in color, shape and pattern combinations aesthetically suitable for industrial application. Under the PRC Patent Law, the term of patent protection starts from the date of application. Patents relating to invention are effective for twenty years, and utility

models and designs are effective for ten years from the date of application. The PRC Patent Law adopts the principle of "first-to-file" system, which provides that where more than one person files a patent application for the same invention, a patent will be granted to the person who files the application first.

Existing patents can become narrowed, invalid or unenforceable due to a variety of grounds, including lack of novelty, creativity, and deficiencies in patent application. In China, a patent must have novelty, creativity and practical applicability. Under the PRC Patent Law, novelty means that before a patent application is filed, no identical invention or utility model has been publicly disclosed in any publication in China or overseas or has been publicly used or made known to the public by any other means, whether in or outside of China, nor has any other person filed with the patent authority an application that describes an identical invention or utility model and is recorded in patent application documents or patent documents published after the filing date. Creativity means that, compared with existing technology, an invention has prominent substantial features and represents notable progress, and a utility model has substantial features and represents any progress. Practical applicability means an invention for a patent of an application promptly within 18 full months from the State Council, upon preliminary examination, finds the application conforms to the requirements of the Law, it shall publish the application promptly within 18 full months from the filing date. Upon the request of the applicant, the patent administrative department under the State Council may publish the application earlier.

Article 20 of the PRC Patent Law provides that, for an invention or utility model completed in China, any applicant (not just Chinese companies and individuals), before filing a patent application outside of China, must first submit it to the SIPO for a confidential examination. Failure to comply with this requirement will result in the denial of any Chinese patent for the relevant invention. This added requirement of confidential examination by the SIPO has raised concerns by foreign companies who conduct research and development activities in China or outsource research and development activities to service providers in China.

### Patent enforcement

Unauthorized use of patents without consent from owners of patents, forgery of the patents belonging to other persons or engagement in other patent infringement acts will subject the infringers to infringement liability. Serious offences such as forgery of patents may be subject to criminal penalties.

When a dispute arises out of infringement of the patent owner's patent right, Chinese law requires that the parties first attempt to settle the dispute through mutual consultation. However, if the dispute cannot be settled through mutual consultation, the patent owner, or an interested party who believes the patent is being infringed, may either file a civil legal suit or file an administrative complaint with the relevant patent administration authority. In the event the patent administrative department, when handling the matter, believes there is an infringement, it may order the infringing party to cease the infringement with immediate effect. If the infringing party is not satisfied with the ruling, it may, within 15 days from the date of receiving the notification of the order, initiate legal proceedings in the people's court in accordance with the Law of the People's Republic of China on Administrative Proceedings. If the infringing party neither takes legal action at the expiration of the time limit nor ceases the infringement, the patent administrative department may request the people's court for a compulsory execution of the aforementioned order. A Chinese court may issue a preliminary injunction upon the patent owner's or an interested party's request before instituting any legal proceedings or during the proceedings. Damages for infringement are calculated as the loss suffered by the patent holder arising from the infringement. If it is difficult to ascertain damages in this manner, damages may be determined by using a reasonable multiple of the license fee under a contractual license. Statutory damages may be awarded in the circumstances

where the damages cannot be determined by the above-mentioned calculation standards. The damage calculation methods shall be applied in the aforementioned order. Generally, the patent owner has the burden of proving that the patent is being infringed. However, if the owner of an invention patent for manufacturing process of a new product alleges infringement of its patent, the alleged infringer has the burden of proof.

As of the date of this prospectus, we have over 680 patents granted and over 500 patents applications pending in China, over 30 patents granted and over 70 patents pending outside China.

### Trademark law

The PRC Trademark Law and its implementation rules protect registered trademarks. The PRC Trademark Office of State Administration of Industry and Commerce is responsible for the registration and administration of trademarks throughout the PRC. The Trademark Law has adopted a "first-to-file" principle with respect to trademark registration.

In addition, pursuant to the PRC Trademark Law, counterfeit or unauthorized production of the label of another person's registered trademark, or sale of any label that is counterfeited or produced without authorization will be deemed as an infringement to the exclusive right to use a registered trademark. The infringing party will be ordered to stop the infringement immediately, a fine may be imposed and the counterfeit goods will be confiscated. The infringing party may also be held liable for the right holder's damages, which will be equal to the gains obtained by the infringing party or the losses suffered by the right holder as a result of the infringement, including reasonable expenses incurred by the right holder for stopping the infringement. If the gains or losses are difficult to determine, the court may render a judgment awarding damages of no more than RMB3 million.

As of the date of this prospectus, we have registered over 100 trademarks in China.

### Software copyright law

The Copyright Law of the People's Republic of China (Revised in 2010), or the Copyright Law, provides that Chinese citizens, legal persons, or other organizations shall, whether published or not, enjoy copyright in their works, which include, among others, works of literature, art, natural science, social science, engineering technology and computer software. The purpose of the Copyright Law aims to encourage the creation and dissemination of works that are beneficial for the construction of socialist spiritual civilization and material civilization and promote the development and prosperity of Chinese culture.

In order to further implement the Computer Software Protection Regulations promulgated by the State Council in 2001, and amended subsequently, the State Copyright Bureau issued the Computer Software Copyright Registration Procedures in 2002, which apply to software copyright registration, license contract registration and transfer contract registration.

As of the date of this prospectus, we have registered 14 pieces of software copyright in China.

#### Regulation on domain name

Internet domain name registration and related matters are primarily regulated by CNNIC Implementing Rules of Domain Name issued by China Internet Network Information Center ("CNNIC"), the domain name registrar of mainland China, which became effective on May 29, 2012, the Administrative Measures for Internet Domain Names, issued by MIIT in August 2017 and effective as of November 1, 2017, and the Measures on Domain Name Disputes Resolution issued by CNNIC, which became effective on September 1, 2014. Domain name registrations are handled through domain name service agencies established under the relevant regulations, and the applicants become domain name holders upon successful registration.

As of the date of this prospectus, we have registered 10 domain names.

### **Regulation on Manufacture and Sale of Home Appliances**

Pursuant to the Administrative Regulations for Compulsory Product Certification, promulgated by the General Administration of Qualification Supervision, Inspection and Quarantine, or the AQSIQ, in 2009, products specified by the applicable government authorities shall not be delivered, sold, imported or used in other business activities until they are certified (or referred to as the Compulsory Product Certification) and labeled with China Compulsory Certification mark. For products that are subject to Compulsory Product Certification, the state implements unified product catalogue, or the 3C Catalogue, unified compulsory requirements, standards and compliance assessment procedures in technical specification, unified certification marks and unified charging standards. Pursuant to the First Batch Compulsory Product Certification and Accreditation Administration, or the CNCA on December 3, 2001, household and similar electrical appliances, including the refrigerator, water heater, range hood, washing machine and water purifier, are required to obtain the Compulsory Product Certification in order to be delivered, sold, imported or used.

In addition, according to the Surveillance and Administrative Measures of Drinking Water Hygiene jointly promulgated by the Ministry of Health (currently, the National Health and Family Planning Commission, or NHFPC) of the PRC, and the Ministry of Construction of the PRC in 1997, and most recently amended by the Ministry of Housing and Urban-Rural Development and the National Health and Family Planning Commission in April 2016, any entities or individuals engaging in the production of the products relating to hygiene and safety of drinking water shall apply to health administration authorities for hygiene licenses.

According to the Classification Catalogue for Products Related to Drinking Water, promulgated by the Ministry of Health (currently, the National Health and Family Planning Commission, or NHFPC) and effective on September 20, 2007, and most recently amended on September 22, 2011, entities or individuals are required to obtain hygiene license from NHFPC before producing or importing any products relating to drinking water.

In July 2011, the Ministry of Health (currently, the National Health and Family Planning Commission, or NHFPC) promulgated the Notice on Adjustment of Hygiene Administrative License for Domestic Reverse Osmosis Water Purifier and Domestic Nano Filter Water Purifier, which delegates health administrative departments at the provincial level the authority to regulate domestic reverse osmosis water purifiers and domestic nano filter water purifiers. Hereafter, MOH and National Health and Family Planning Commission of the PRC promulgated Regulations on Administrative License for Hygienic Safety Products involving Drinking Water at the Provincial Level, delegating the authority of examination and approval of products related to hygiene and safety of drinking water, except for those made of new materials, technology and chemicals, to the health and family planning department at the provincial level.

Energy Label Management Rules, jointly promulgated by the NDRC and AQSIQ in 2004 and most recently amended in February 2016, provide that the products listed in the Catalogue of the People's Republic of China on the Products Affixed with Energy Efficiency Labels shall be marked with the energy-efficient labels. Manufacturers and importers of energy-using products included in such catalogue shall file a record of energy efficient labels and the relevant information with the AQSIQ and the China National Institute of Standardisation authorised by the NDRC.

According to the PRC Administration Rules of Industrial Product Production Licenses Regulations, promulgated in 2005 by the State Council and effective on September 1, 2005, no entity may produce any products in the Catalogue for Industrial Products Implementing Products Licensing System without obtaining an industrial product production license, and no entity or individual may produce, sell or use

products in the such catalogue for which the relevant industrial product production license has not been obtained.

To comply with these laws and regulations, we have obtained the certificates, licenses and labels necessary for our current products. Further, we have verified the qualifications of our manufacturing contractors for the production of the relevant products before their engagement by requiring them to provide effective licenses, such as the industrial product production license.

# **Regulation on Mobile Internet**

Pursuant to the Provisions on the Administration of Mobile Internet Applications Information Services, or the provisions on Administration of Application, promulgated by the Cyberspace Administration of China in June 2016 and effective on August 1, 2016, application information service providers shall obtain the relevant qualifications prescribed by laws and regulations, strictly implement their information security management responsibilities and carry out the duties including to establish and complete user information security protection mechanism, to establish and complete information content inspection and management mechanisms, to protect users' right to know and right to choose in the process of usage, and to record users' daily information and preserve it for 60 days. Application store services providers shall, within 30 days of the business going online and starting operations, conduct filing procedures with the local cybersecurity and information department. Furthermore, internet application store service providers and internet application information service providers shall sign service agreements to determinate both sides' rights and obligations.

As the operator of Viomi Store mobile app, we are subject to the above laws and regulations as an application information services provider and believe that we are currently in compliance with these regulations in all material aspects.

### **Regulation on Information Security**

The Standing Committee of the National People's Congress promulgated the Cyber Security Law of the PRC, or the Cyber Security Law, which became effective on June 1, 2017, to protect cyberspace security and order. Pursuant to the Cyber Security Law, any individual or organization using the network must comply with the constitution and the applicable laws, follow the public order and respect social moralities, and must not endanger cyber security, or engage in activities by making use of the network that endanger the national security, honor and interests; incite subversion of state power; overthrow the socialist system; incite secession, undermining national unity, terrorism and extremism promotion, ethnic hatred and discrimination; spread violence and disseminate pornographic information, fabricating and spreading false information that disturbs economic and social order; or infringe on the fame, privacy, intellectual property and other legitimate rights and interests of others. The Cyber Security Law sets forth various security protection obligations for network operators, which are defined as "owners and administrators of networks and network service providers," including, among others, complying with a series of requirements of tiered cyber protection systems; verifying users' real identity; localizing the personal information and important data gathered and produced by key information infrastructure operators during operations within the PRC; and providing assistance and support to government authorities where necessary for protecting national security and investigating crimes.

To comply with these laws and regulations, we have adopted security policies and measures to protect our cyber system and user information.

## **Regulation on Internet Privacy**

Pursuant to the Administrative Provisions on Mobile Internet Applications Information Services, effective on August 1, 2016, owners or operators of mobile applications that provide information services are required to be responsible for information security management; establish and improve the protective



mechanism for user information; observe the principles of legality, rightfulness and necessity; and expressly state the purpose, method and scope of, and obtain user consent to, the collection and use of users' personal information. In addition, the Cyber Security Law also requires network operators to strictly keep confidential users' personal information that they have collected and to establish and improve user information protective mechanism. On May 8, 2017, the Supreme People's Court and the Supreme People's Procuratorate released the Interpretations of the Supreme People's Court and the Supreme People's Procuratorate on Several Issues Concerning the Application of Law in the Handling of Criminal Cases Involving Infringement of Citizens' Personal Information, which clarifies several concepts regarding the crime of "infringement of citizens' personal information" stipulated by Article 253A of the Criminal Law of the People's Republic of China, including "citizen's personal information," "provision" and "unlawful acquisition." Also, it specifies the standards for determining "serious circumstances" and "particularly serious circumstances" of this crime.

To comply with these laws and regulations, we have required our users to consent to our collecting and using their personal information, and established information security systems to protect users' privacy.

# **Regulation on Employment**

The Labor Law of the PRC, effective in 1995 and most recently amended on August 27, 2009, the PRC Employment Contract Law, effective on January 1, 2008, and most recently amended on December 28, 2012, and the Implementing Regulations of the Employment Contract Law, effective on September 18, 2008, provide requirements concerning employment contracts between an employer and its employees, namely, employers must execute written labor contracts with full-time employees and regulate employee/employer rights and obligations. If an employer fails to enter into a written employment contract with an employee within one year from the date on which the employment relationship is established, the employer must rectify the situation by entering into a written employment contract with the employee twice the employee's salary for the period from the day following the lapse of one month from the date of establishment of the employment relationship to the day prior to the execution of the written employment contract. The Labor Contract Law and its implementation rules also require compensation to be paid upon certain terminations, which significantly affects the cost of reducing workforce for employeers. In addition, if an employeer intends to enforce a non-compete provision in an employment contract or non-competition agreement with an employee, it has to compensate the employee on a monthly basis during the term of the restriction period after the termination or expiry of the labor contract. Employees in most cases are also required to provide severance payment to their employees after their employment relationships are terminated.

Enterprises in China are required by PRC laws and regulations to participate in certain employee benefit plans, including social insurance funds, namely, a pension plan, a medical insurance plan, an unemployment insurance plan, a work-related injury insurance plan and a maternity insurance plan, and a housing provident fund, and contribute to the plans or funds in amounts equal to certain percentages of salaries, including bonuses and allowances, of the employees as specified by the local government from time to time at locations where they operate their businesses or where they are located. According to the Social Insurance Law, effective on July 1, 2011, an employer that fails to make social insurance contributions may be ordered to pay the required contributions within a stipulated deadline and be subject to a late fee. If the employer still fails to rectify the failure to make social insurance contributions within the stipulated deadline, it may be subject to a fine ranging from one to three times the amount overdue. In addition, social insurance contributions payable by an employee shall be paid on his or her behalf by the employer through transfer from wage deduction, and the employer shall notify each employee of details of social insurance contributions to his or her account on a monthly basis. According to the Regulations on Management of Housing Fund, effective on April 3, 1999, and most recently amended on March 24, 2002, when employing new staff or workers, the units shall undertake housing fund payment and deposit registration at the housing fund management center within 30 days from the date of the employment, and

the housing fund to be paid and deposited by an individual staff member or worker shall be withheld from his salary by the unit for which he serves. An enterprise that fails to make housing fund contributions may be ordered to rectify the noncompliance and pay the required contributions within a stipulated deadline; otherwise, an application may be made to a local court for compulsory enforcement.

#### **Regulation on Tax**

#### PRC enterprise income tax

Pursuant to the PRC Enterprise Income Tax Law, or the EIT, which was promulgated in 2007 and took effect on January 1, 2008, and most recently amended on February 24, 2017, and the Implementing Regulations of the Law of the People's Republic of China on Enterprise income Tax, effective on January 1, 2008, enterprises and other organizations receiving income are the taxpayers of enterprise income tax and shall pay enterprise income tax in accordance with the provisions of such laws and regulations. EIT imposes a uniform enterprise income tax rate of 25% on all PRC resident enterprises, including foreign-invested enterprises, they qualify for certain exceptions. The enterprise income tax is calculated based on the PRC resident enterprise's global income as determined under PRC tax laws and accounting standards. If a non-resident enterprise sets up an organization or establishment in the PRC, it will be subject to enterprise income tax for the income derived from outside the PRC but with an actual connection with such organization or establishment in the PRC.

According to EIT Law, the EIT tax rate of a high and new technology enterprise is 15%. Pursuant to the Administrative Rules for the Certification of High and New Technology Enterprises, effected on January 1, 2008, and amended on January 29, 2016, specifying the criteria and procedures for the certification of High and New Technology Enterprises, and the certificate of a high and new technology enterprise, is valid for three years.

Pursuant to Circular of the State Administration of Taxation on Printing and Distributing the Implementing Measures for Special Tax Adjustments (for Trial Implementation), effective on January 1, 2008, enterprises shall adopt a reasonable transfer pricing method when conducting transactions with their affiliates. Tax authorities have the power to assess whether related transactions conform to the principle of equity and make adjustments accordingly. Therefore, the invested enterprise should faithfully report relevant information of its related transactions. Pursuant to the Announcement of the State Administration on Issuing the Administrative Measures for Special Tax Adjustment and Investigation and Mutual Consultation Procedures, effective on May 1, 2017, an enterprise may adjust and pay taxes at its own discretion when it receives a special tax adjustment risk warning or identifies its own special tax adjustment risks, and the tax authorities may also carry out special tax investigation and adjustment in accordance with the relevant provisions in regard to enterprises that adjust and pay taxes at their own discretion.

#### PRC value added tax

In January 2012, the State Council officially launched a pilot value-added tax reform program, or the Pilot Program, applicable to businesses in selected industries. Businesses in the Pilot Program would pay value added tax, or VAT, instead of business tax. The Pilot Program initially applied only to transportation industries and "modern service industries" in Shanghai and would be expanded to eight trial regions (including Beijing and Guangdong province) and nationwide if conditions permit. According to official announcements made by competent authorities in Beijing and Guangdong province, Beijing launched the same Pilot Program on September 1, 2012, and Guangdong province launched it on November 1, 2012.

In March 2016, the MOF and the State Administration of Taxation, or the SAT, jointly issued the Circular on the Pilot Program for Overall Implementation of the Collection of Value Added Tax Instead of Business Tax, or Circular 36, which took effect on May 1, 2016. Pursuant to the Circular 36, all of the

companies operating in construction, real estate, finance, life service or other sectors which were required to pay business tax are required to pay VAT, in lieu of business tax. The VAT rate is 6%, except for rate of 11% for real estate sale, land use right transferring and providing service of transportation, postal sector, basic telecommunications, construction and real estate lease; rate of 17% for providing lease service of tangible property; and rate of zero for specific cross-bond activities. At the State Council executive meeting on March 28, 2018, China's State Council has announced the VAT rate on manufacturing is to be cut by one percent to 16% which took effect on May 1, 2018. On April 4, 2018, the Ministry of Finance and the SAT promulgated the Notice on Adjusting Value-added Tax Rates, which reduced the tax rates for sale, import and export of goods, as well as the deduction rate for taxpayer's purchaser of agricultural products.

According to the Circular of the State Administration of Taxation on Printing and Distributing the Administrative Measures for Tax Refund (Exemption) for Exported Goods (for Trial Implementation), effective on May 1, 2005, unless otherwise provided by law, for the goods as exported via an export agency, the exporter may, after the export declaration and the conclusion of financial settlement for sales, file a report to competent State Taxation Bureau for the approval of refund or exemption of VAT or consumption tax on the strength or the relevant certificates.

### PRC dividend withholding tax

Pursuant to an Arrangement Between the Mainland of China and the Hong Kong Special Administrative Region for the Avoidance of Double Taxation on Income, and other applicable PRC laws, if a Hong Kong resident enterprise is determined by the competent PRC tax authority to have satisfied the relevant conditions and requirements under such Double Tax Avoidance Arrangement and other applicable laws, the 10% withholding tax on the dividends the Hong Kong resident enterprise receives from a PRC resident enterprise may be reduced to 5%. However, based on the Circular on Certain Issues with Respect to the Enforcement of Dividend Provisions in Tax Treaties issued in 2009 by the state administration of taxation, if the relevant PRC tax authorities determine, in their discretion, that a company benefits from such reduced income tax rate due to a structure or arrangement that is primarily tax-driven, such PRC tax authorities may adjust the preferential tax treatment; and based on the Announcement on Certain Issues with Respect to the applicant do not constitute substantive business activities is one of the factors which are not entitled to the above-mentioned reduced income tax rate of 5% under the Double Tax Avoidance Arrangement.

## **Regulation on Foreign Exchange**

The principal regulations governing foreign currency exchange in China are the Foreign Exchange Administration Regulations, most recently amended on August 5, 2008. Under the Foreign Exchange Administration Regulations, payments of current account items, such as profit distributions and trade and service-related foreign exchange transactions, can be made in foreign currencies without prior approval from State Administration of Foreign Exchange, or SAFE, by complying with certain procedural requirements. However, approval from or registration with appropriate government authorities is required where RMB is to be converted into foreign currency and remitted out of China to pay capital expenses such as the repayment of foreign currency-denominated loans.

On August 29, 2008, SAFE issued the Circular on the Relevant Operating Issues Concerning the Improvement of the Administration of the Payment and Settlement of Foreign Currency Capital of Foreign-Invested Enterprises, or SAFE Circular 142, regulating the conversion by a foreign-invested enterprise of foreign currency-registered capital into RMB by restricting how the converted RMB may be used. SAFE Circular 142 provides that the RMB capital converted from foreign currency registered capital of a foreign-invested enterprise may only be used for purposes within the business scope approved by the applicable government authority and may not be used for equity investments within China. SAFE also

strengthened its oversight of the flow and use of the RMB capital converted from foreign currency registered capital of foreign-invested enterprises. The use of such RMB capital may not be changed without SAFE's approval, and such RMB capital may not in any case be used to repay RMB loans if the proceeds of such loans have not been used. On March 30, 2015, SAFE issued SAFE Circular 19, which took effective and replaced SAFE Circular 142 on June 1, 2015. Although SAFE Circular 19 allows for the use of RMB converted from the foreign currency-denominated capital for equity investments in China, the restrictions continue to apply as to foreign-invested enterprises' use of the Converted RMB for purposes beyond the business scope, for entrusted loans. SAFE promulgated the Circular of the State Administration of Foreign Exchange on Reforming and Standardizing the Foreign Exchange Settlement Management Policy of Capital Account, or Circular 16, effective on June 9, 2016, which reiterates some of the rules set forth in Circular 19, but changes the prohibition against using RMB capital converted from foreign currency-denominated registered capital of a foreign-invested company to issue RMB entrusted loans to a prohibition against using such capital to issue loans to non-affiliated enterprises. Violations of SAFE Circular 19 or Circular 16 could result in administrative penalties.

On November 19, 2012, SAFE promulgated the Circular of Further Improving and Adjusting Foreign Exchange Administration Policies on Foreign Direct Investment, which substantially amends and simplifies the current foreign exchange procedure. Pursuant to this circular, the opening of various special purpose foreign exchange accounts (e.g., pre-establishment expenses accounts, foreign exchange capital accounts and guarantee accounts), the reinvestment of lawful incomes derived by foreign investors in China (e.g. profit, proceeds of equity transfer, capital reduction, liquidation and early repatriation of investment) and purchase and remittance of foreign exchange as a result of capital reduction, liquidation, early repatriation or share transfer in a foreign-invested enterprise no longer require SAFE approval, and multiple capital accounts for the same entity may be opened in different provinces, which was not possible before. In addition, SAFE promulgated the Circular on Printing and Distributing the Provisions on Foreign Exchange Administration over Domestic Direct Investment by Foreign Investors and the Supporting Documents in May 2013, which specifies that the administration by SAFE or its local branches over direct investment by foreign investors in the PRC shall be conducted by way of registration, and banks shall process foreign exchange business relating to the direct investment in China based on the registration information provided by SAFE and its branches.

On February 13, 2015, SAFE promulgated the Circular on Further Simplifying and Improving the Policies Concerning Foreign Exchange Control on Direct Investment, or SAFE Circular 13, which took effect on June 1, 2015. SAFE Circular 13 delegates the authority to enforce the foreign exchange registration in connection with the inbound and outbound direct investment under relevant SAFE rules to certain banks and therefore further simplifies the foreign exchange registration procedures for inbound and outbound direct investment.

## Regulation on Foreign Exchange Registration of Offshore Investment by PRC Residents

On July 4, 2014, SAFE issued the Circular on Relevant Issues Concerning Foreign Exchange Control on Domestic Residents' Offshore Investment and Financing and Roundtrip Investment through Special Purpose Vehicles, or SAFE Circular 37, and its implementation guidelines, which abolished and superseded the Circular on Several Issues concerning Foreign Exchange Administration for Domestic Residents to Engage in Financing and in Return Investments via Overseas Special Purpose Companies, SAFE Circular 75. Pursuant to SAFE Circular 37 and its implementation guidelines, which abolished and superseded the Circular on Several Issues concerning Foreign Exchange Administration for Domestic Residents to Engage in Financing and in Return Investments via Overseas Special Purpose Companies, SAFE Circular 75. Pursuant to SAFE Circular 37 and its implementation guidelines, PRC residents (including PRC institutions and individuals) must register with local branches of SAFE in connection with their direct or indirect offshore investment in an overseas special purpose vehicle, or SPV, directly established or indirectly controlled by PRC residents for the purposes of offshore investment and financing with their legally owned assets or interests. Such PRC residents are also required to amend their registrations with SAFE when there is a

change to the basic information of the SPV, such as changes of a PRC resident individual shareholder, the name or operating period of the SPV, or when there is a significant change to the SPV, such as changes of the PRC individual resident's increase or decrease of its capital contribution in the SPV, or any share transfer or exchange, merger or division of the SPV. Failure to comply with the registration procedures set forth in the Circular 37 may result in restrictions being imposed on the foreign exchange activities of the relevant onshore company, including the payment of dividends and other distributions to its offshore parent or affiliate, the capital inflow from the offshore entities and settlement of foreign exchange capital, and may also subject relevant onshore company or PRC residents to penalties under PRC foreign exchange administration regulations.

Mr. Xiaoping Chen, our PRC resident shareholder, has completed required registrations with the local counterpart of SAFE in relation to our financing and restructuring to our shareholding structure.

## Regulation on Employee Share Incentive Plan of Overseas Publicly Listed Company

On December 25, 2006, the People's Bank of China promulgated the Administrative Measures for Individual Foreign Exchange. On February 15, 2012, SAFE issued the Notices on Issues concerning the Foreign Exchange Administration for Domestic Individuals Participating in Stock Incentive Plans of Overseas Publicly Listed Companies, or the Stock Option Rules, which replaced the Application Procedures of Foreign Exchange Administration for Domestic Individuals Participating in Employee Stock Ownership Plans or Stock Option Plans of Overseas Publicly Listed Companies issued by SAFE on March 28, 2007. Pursuant to the Stock Option Rules, PRC residents who are granted shares or stock options by companies listed on overseas stock exchanges according to the stock incentive plans are required to register with SAFE or its local branches, and PRC residents participating in the stock incentive plans of overseas listed companies shall retain a qualified PRC agent, which could be a PRC subsidiary of such overseas publicly listed company or another qualified institution selected by such PRC subsidiary, to conduct SAFE registration and other procedures with respect to the stock incentive plans on behalf of these participants. Such participants must also retain an overseas entrusted institution to handle matters in connection with their exercise of stock options, purchase and sale of corresponding stocks or interests, and fund transfer. In addition, the PRC agents are required to amend SAFE registration with respect to the stock incentive plan, the PRC agents or the overseas entrusted institution, or other material changes. The PRC agents shall, on behalf of the PRC residents' who have the right to exercise the employee share options, apply to SAFE or its local branches for an annual quota for the payment of foreign currencies in connection with the PRC residents' exercise of the employee share options. The foreign proceeds received by the PRC registed by the PRC residents form the sale of shares under the stock incentive plans grane

Our PRC citizen employees who have been granted share options or restricted shares, or PRC grantees, are subject to the Stock Option Rules. If we or our PRC grantees fail to comply with the Individual Foreign Exchange Rule and the Stock Option Rules, we and/or our PRC grantees may be subject to fines and other legal sanctions. We may also face regulatory uncertainties that could restrict our ability to adopt additional share incentive plans for our directors and employees under PRC law. In addition, the State Administration for Taxation has issued certain circulars concerning employee share awards. Under these circulars, our employees working in the PRC who exercise share options or hold the vested restricted shares will be subject to PRC individual income tax. Our PRC subsidiary and VIEs have obligations to file documents related to employee share options or restricted shares with relevant tax authorities and to withhold individual income taxes of those employees who exercise their share options or hold the vested restricted shares. If our employees fail to pay or we fail to withhold their income taxes

.

according to relevant laws and regulations, we may face sanctions imposed by the tax authorities or other PRC government authorities.

# **Regulation on Dividend Distributions**

The principal regulations governing distribution of dividends paid by wholly foreign-owned enterprises include:

- Company Law of the PRC (1993), as amended in 1999, 2004, 2005 and 2013;
- Foreign Investment Enterprise Law of the PRC (1986), as amended in 2000 and 2016; and
- Administrative Rules under the Foreign Investment Enterprise Law (1990), as amended in 2001 and 2014.

Under these laws and regulations, foreign-invested enterprises in China may pay dividends only out of their accumulated profits, if any, determined in accordance with PRC accounting standards and regulations. In addition, a wholly foreign-owned enterprise in China is required to set aside at least 10.0% of its after-tax profit based on PRC accounting standards each year to its general reserves until the accumulative amount of such reserves reach 50.0% of its registered capital. These reserves are not distributable as cash dividends. The foreign-invested enterprise has the discretion to allocate a portion of its after-tax profits to staff welfare and bonus funds. A PRC company is not permitted to distribute any profits until any losses from prior fiscal years have been offset. Profits retained from prior fiscal years may be distributed together with distributable profits from the current fiscal year.

## **Regulation on Overseas Listings**

On August 8, 2006, six PRC governmental and regulatory agencies, including MOFCOM and CSRC, promulgated the Rules on Acquisition of Domestic Enterprises by Foreign Investors, or the M&A Rules, a new regulation with respect to the mergers and acquisitions of domestic enterprises by foreign investors that became effective on September 8, 2006, and revised on June 22, 2009. Foreign investors should comply with the M&A Rules when they purchase equity interests of a domestic company or subscribe the increased capital of a domestic company, and thus changing the nature of the domestic company into a foreign-invested enterprise; or when the foreign investors establish a foreign-invested enterprise in mainland China, purchase the assets of a domestic company and operate the asset; or when the foreign investors purchase the asset of a domestic company, establish a foreign-invested enterprise by injecting such assets and operate the assets. The M&A Rules, among other things, purport to require that an offshore special vehicle, or a special purpose vehicle, formed for listing purposes and controlled directly or indirectly by mainland Chinese companies or individuals, shall obtain the approval of the CSRC prior to the listing and trading of such special purpose vehicle's securities on an overseas stock exchange.

However, our PRC legal counsel has further advised us uncertainties still exist as to how the M&A Rules will be interpreted and implemented, and its opinions summarized above are subject to any new laws, rules and regulations or detailed implementations and interpretations in any form relating to the M&A Rules. If CSRC or another PRC regulatory agency subsequently determines that prior CSRC approval was required for our initial public offering, we may face regulatory actions or other sanctions from CSRC or other PRC regulatory agencies.

#### MANAGEMENT

# Directors and Executive Officers

The following table sets forth information regarding our directors and executive officers as of the date of this prospectus.

Directors and Executive Officers	Age	Position/Title				
Xiaoping Chen	43	Founder, Chairman of the Board of Directors and Chief Executive Officer				
Luo Zou	36	Director and Vice President				
De Liu	45	Director				
Shun Jiang	34	Chief Financial Officer				

*Mr. Xiaoping Chen* is our founder, and has served as the chairman of our board of directors and chief executive officer since our inception. Mr. Chen founded our company in May 2014. Prior to that, he served multiple positions in Midea Group Co., Ltd from 1999 to 2014, including vice president of development department and he was in charge of the research & development center from 2013 to 2014. Mr. Chen received his MBA degree from Sun Yat-sen University, and his dual bachelor's degrees in engineering and finance from Huazhong University of Science & Technology in 1998.

*Ms. Luo Zou* has served as our director since July 2015. Ms. Zou joined our company in May 2014 as vice president, and has been in charge of human resources and administration. Prior to joining our company, Ms. Zou served as manager of human resources in Guangdong Midea Consumer Electric Appliances Co., Ltd from 2005 to 2014. Ms. Zou received her bachelor's degree in marketing from Hunan Institute of Engineering in 2005.

*Mr. De Liu* has served as our director since June 2018. Mr. Liu is a co-founder and the senior vice president (Ecosystem) of Xiaomi, a mobile Internet company, where he is responsible for Xiaomi's IoT and lifestyle products business. Mr. Liu is a leading figure in industrial design in China and has received numerous industrial design awards together with his team, including 5 Red Dot Design Awards (Germany), 18 iF Design Awards (Germany) and 10 Red Star Design Awards (Mainland, China). Mr. Liu also holds various positions, including the vice-chairman of China Industrial Design Association and a member of National Manufacturing Strategy Advisory Committee. Mr. Liu has received many honors in the business world as well. To name a few, he was awarded "Zhongguancun Top Talent" in 2015 and "Beijing Top Innovative and Entrepreneurial Leading Talent" in 2016. Mr. Liu received his bachelor's degree in industrial design and master's degree in mechanical design and theory from Beijing Institute of Technology in 1996 and 2001, respectively, and his master's degree in industrial design from the Art Center College of Design in 2010.

*Mr. Shun Jiang* started to serve as our chief financial officer in August 2018 and is responsible for our finance, strategy and investments functions. Prior to joining us in August 2018, Mr. Jiang served as an executive director in Morgan Stanley's investment banking division and worked there from July 2015 to August 2018. Prior to Morgan Stanley, Mr. Jiang served as a vice president at Deutsche Bank's corporate finance division and worked there from April 2010 to June 2015. Prior to Deutsche Bank, Mr. Jiang served as an associate at HSBC Group and worked there from October 2007 to April 2010. Mr. Jiang received his dual bachelor of commerce and bachelor of laws degrees from The University of Melbourne in 2007.

### **Board of Directors**

Our board of directors will consist of directors upon the SEC's declaration of effectiveness of our registration statement on Form F-1 of which this prospectus is a part. A director is not required to hold any shares in our company by way of qualification. A director may vote with respect to any contract, proposed contract or arrangement in which he is materially interested provided (a) such director, if his

interest in such contract or arrangement is material, has declared the nature of his interest at the earliest meeting of the board at which it is practicable for him to do so, either specifically or by way of a general notice, (b) such director has not been disqualified by the chairman of the relevant board meeting, and (c) if such contract or arrangement is a transaction with a related party, such transaction has been approved by the audit committee in accordance with the Nasdaq/NYSE rules. The directors may exercise all the powers of the company to borrow money, mortgage its undertaking, property and uncalled capital, and issue debentures or other securities whenever money is borrowed or as security for any obligation of the company or of any third party. None of our non-executive directors has a service contract with us that provides for benefits upon termination of service.

## **Committees of the Board of Directors**

We will establish three committees under the board of directors immediately upon the effectiveness of our registration statement on Form F-1, of which this prospectus is a part: an audit committee, a compensation committee and a nominating and corporate governance committee. We will adopt a charter for each of the three committees. Each committee's members and functions are described below.

 Audit Committee.
 Our audit committee will consist of , and . will be the chairman of our audit committee. We have determined that , and satisfy the "independence" requirements of [Section 303A of the Corporate Governance Rules of the New York Stock Exchange/Rule5605(c)(2) of the Listing Rules of the Nasdaq]

 and Rule 10A-3 under the Exchange Act. We have determined that qualifies as an "audit committee financial expert." The audit committee will oversee our accounting and financial reporting processes and the audits of the financial statements of our company. The audit committee will be responsible for, among other things:

- appointing the independent auditors and pre-approving all auditing and non-auditing services permitted to be performed by the independent auditors;
- reviewing with the independent auditors any audit problems or difficulties and management's response;
- discussing the annual audited financial statements with management and the independent auditors;
- reviewing the adequacy and effectiveness of our accounting and internal control policies and procedures and any steps taken to monitor and control major financial risk exposures;
- reviewing and approving all proposed related party transactions;
- meeting separately and periodically with management and the independent auditors; and
- monitoring compliance with our code of business conduct and ethics, including reviewing the adequacy and effectiveness of our procedures to ensure proper compliance.

*Compensation Committee.* Our compensation committee will consist of , and . will be the chairman of our compensation committee. We have determined that , and satisfy the "independence" requirements of [Section 303A of the Corporate Governance Rules of the New York Stock Exchange/Rule5605(c)(2) of the Listing Rules of the Nasdaq]. The compensation committee will assist the board in reviewing and approving the compensation structure, including all forms of compensation, relating to our directors and executive officers. Our chief executive officer may not be present at any committee meeting during which his compensation is deliberated. The compensation committee will be responsible for, among other things:

• reviewing and approving, or recommending to the board for its approval, the compensation for our chief executive officer and other executive officers;

reviewing and recommending to the board for determination with respect to the compensation of our non-employee directors;

- reviewing periodically and approving any incentive compensation or equity plans, programs or similar arrangements; and
- selecting compensation consultant, legal counsel or other adviser only after taking into consideration all factors relevant to that person's independence from management.

Nominating and Corporate Governance Committee. Our nominating and corporate governance committee will consist of , and . will be the chairperson of our nominating and corporate governance committee will consist of , and . will be the chairperson of our nominating and corporate governance committee will consist of [Section 303A of the Corporate Governance Rules of the New York Stock Exchange/Rule5605(c)(2) of the Listing Rules of the Nasdaq]. The nominating and corporate governance committee will assist the board of directors in selecting individuals qualified to become our directors and in determining the composition of the board and its committees. The nominating and corporate governance committee will be responsible for, among other things:

- selecting and recommending to the board nominees for election by the shareholders or appointment by the board;
- reviewing annually with the board the current composition of the board with regards to characteristics such as independence, knowledge, skills, experience and diversity;
- making recommendations on the frequency and structure of board meetings and monitoring the functioning of the committees of the board; and
- advising the board periodically with regards to significant developments in the law and practice of corporate governance as well as our compliance with applicable laws and
  regulations, and making recommendations to the board on all matters of corporate governance and on any remedial action to be taken.

#### **Duties of Directors**

Under Cayman Islands law, our directors owe fiduciary duties to our company, including a duty of loyalty, a duty to act honestly, and a duty to act in what they consider in good faith to be in our best interests. Our directors must also exercise their powers only for a proper purpose. Our directors also owe to our company a duty to act with skill and care. It was previously considered that a director need not exhibit in the performance of his duties a greater degree of skill than may reasonably be expected from a person of his knowledge and experience. However, English and Commonwealth courts have moved towards an objective standard with regard to the required skill and care and these authorities are likely to be followed in the Cayman Islands. In fulfilling their duty of care to us, our directors must ensure compliance with our memorandum and articles of association, as amended and restated from time to time. Our company has the right to seek damages if a duty owed by our directors is breached. In certain limited exceptional circumstances, a shareholder may have the right to seek damages in our name if a duty owed by our directors is breached.

Our board of directors has all the powers necessary for managing, and for directing and supervising, our business affairs. The functions and powers of our board of directors include, among others:

- convening shareholders' annual and extraordinary general meetings and reporting its work to shareholders at such meetings;
- declaring dividends and distributions;
- appointing officers and determining the term of office of the officers;
- · exercising the borrowing powers of our company and mortgaging the property of our company; and

approving the transfer of shares in our company, including the registration of such shares in our share register.

### **Terms of Directors and Officers**

Our officers are elected by and serve at the discretion of the board of directors. Our directors are not subject to a term of office and hold office until such time as they are removed from office by ordinary resolution of the shareholders or by the board. A director will be removed from office automatically if, among other things, the director (i) becomes bankrupt or makes any arrangement or composition with his creditors; (ii) dies, or is found by our company to be or becomes of unsound mind; (iii) resigns his office by notice in writing to the company, (iv) without special leave of absence from our board, is absent from three consecutive board meetings and our board of directors resolve that his office be vacated; (v) is prohibited by law from being a director; or (vi) is removed from office pursuant to any other provision of our post-listing amended and restated memorandum and articles of association, effective upon the completion of this offering.

## **Employment Agreements and Indemnification Agreements**

We have entered into employment agreements with each of our executive officers. Under these agreements, each of our executive officers is employed for a specified time period. We may terminate employment for cause, at any time, without advance notice or remuneration, for certain acts of the executive officer, such as conviction or plea of guilty to a felony or any crime involving moral turpitude, negligent or dishonest acts to our detriment, or misconduct or a failure to perform agreed duties. We may also terminate an executive officer's employment without cause upon three-month advance written notice. In such case of termination by us, we will provide severance payments to the executive officer as expressly required by applicable law of the jurisdiction where the executive officer is based. The executive officer may resign at any time with a three-month advance written notice.

Each executive officer has agreed to hold, both during and after the termination or expiry of his or her employment agreement, in strict confidence and not to use, except as required in the performance of his or her duties in connection with the employment or pursuant to applicable law, any of our confidential information or trade secrets, any confidential information or trade secrets of our clients or prospective clients, or the confidential or proprietary information of any third party received by us and for which we have confidential obligations. The executive officers have also agreed to disclose in confidence to us all inventions, designs and trade secrets which they conceive, develop or reduce to practice during the executive officer's employment with us and to assign all right, title and interest in them to us, and assist us in obtaining and enforcing patents, copyrights and other legal rights for these inventions, designs and trade secrets.

In addition, each executive officer has agreed to be bound by non-competition and non-solicitation restrictions during the term of his or her employment and typically for two years following the last date of employment. Specifically, each executive officer has agreed not to (i) approach our suppliers, clients, customers or contacts or other persons or entities introduced to the executive officer in his or her capacity as a representative of us for the purpose of doing business with such persons or entities that will harm our business relationships with these persons or entities; (ii) assume employment with or provide services to any of our competitors, or engage, whether as principal, partner, licensor or otherwise, any of our competitors, without our express consent; or (iii) seek directly or indirectly, to solicit the services of any of our employees who is employed by us on or after the date of the executive officer's termination, or in the year preceding such termination, without our express consent.

We have also entered into indemnification agreements with each of our directors and executive officers. Under these agreements, we agree to indemnify our directors and executive officers against

certain liabilities and expenses incurred by such persons in connection with claims made by reason of their being a director or officer of our company.

### **Compensation of Directors and Executive Officers**

In 2017, we paid an aggregate of approximately RMB0.4 million in cash to our executive officers, and we did not pay any compensation to our non-executive directors. We have not set aside or accrued any amount to provide pension, retirement or other similar benefits to our directors and executive officers. Our PRC subsidiary and VIEs are required by law to make contributions equal to certain percentages of each employee's salary for his or her pension insurance, medical insurance, unemployment insurance and other statutory benefits and a housing provident fund.

### 2015 Share Incentive Plan

In September 2015, our shareholders and board of directors adopted the 2015 Share Incentive Plan, which we refer to as the 2015 Plan in this prospectus, to attract and retain the best available personnel, provide additional incentives to employees, directors and consultants and promote the success of our business. The maximum aggregate number of ordinary shares that may be issued pursuant to all awards under the 2015 Plan is 12,727,272 shares. As of the date of this prospectus, awards to purchase 11,240,000 ordinary shares have been granted and are outstanding under the 2015 Plan, excluding awards that were forfeited or cancelled after the relevant grant dates.

The following paragraphs summarize the terms of the 2015 Plan.

Types of Awards. The 2015 Plan permits the awards of options and restricted shares.

*Plan Administration.* The board of directors or one or more committees designated by the board of directors or another committee, within its delegated authority, acts as the plan administrator. The plan administrator will determine the participants who are to receive awards, the type or types of awards to be granted, the number of awards to be granted, and the terms and conditions of each award grant. The plan administrator can amend outstanding awards and interpret the terms of the 2015 Plan and any award agreement.

*Award Agreement.* Awards granted under the 2015 Plan are evidenced by an award agreement that sets forth the terms and conditions for each grant. The award agreements evidencing options shall contain the terms established by the Administrator for that Award, as well as any other terms, provisions, or restrictions that the administrator may impose on the option or any ordinary shares subject to the option.

*Exercise of Awards.* The exercise price of an award will be determined by the plan administrator, which will be specified in applicable award agreement. Each option shall expire not more than 10 years after its date of grant.

*Eligibility.* We may grant awards to our officers, employees, consultants, and all members of the board of directors.

Vesting Schedule. In general, the plan administrator determines the vesting schedule, which is set forth in the relevant award agreement.

*Transfer Restrictions.* Awards may not be transferred in any manner by the recipient other than by will or the laws of descent and distribution, except as otherwise provided by the plan administrator.

*Termination.* The plan shall terminate in September 2025, provided that our board of directors may terminate the plan at any time and for any reason.

As of the date of this prospectus, no awards are granted to our directors and executive officers, excluding awards that were forfeited or cancelled after the relevant grant dates.

As of the date of this prospectus, other employees as a group held outstanding options to purchase 11,240,000 ordinary shares of our company, at a weighted average exercise price of US\$0.35 per share.

### 2018 Share Incentive Plan

In June 2018, our shareholders and board of directors adopted the 2018 Share Incentive Plan, which we refer to as the 2018 Plan in this prospectus, to attract and retain the best available personnel, provide additional incentives to employees, directors and consultants and promote the success of our business. The maximum aggregate number of shares which may be issued pursuant to all awards is 17,672,728, plus an annual increase on the first day of each of the fiscal years of the Company after the completion of this offering during the term of this Plan commencing, by (i) an amount equal to 1.0% of the total number of the then outstanding shares or (ii) such fewer number of Shares as may be determined by the Board.

The following paragraphs summarize the terms of the 2018 Plan.

Types of Awards. The Plan permits the awards of options, restricted shares and restricted share units.

*Plan Administration.* The board of directors or a committee designated by the board of directors or another committee, within its delegated authority, acts as the plan administrator. The plan administrator will determine the participants who are to receive awards, the type or types of awards to be granted, the number of awards to be granted, and the terms and conditions of each award grant. The plan administrator can amend outstanding awards and interpret the terms of the 2018 Plan and any award agreement.

*Award Agreement.* Awards granted under the 2018 Plan are evidenced by an award agreement that sets forth the terms and conditions for each grant. The award agreements evidencing awards shall contain the terms established by the Administrator for that Award, as well as any other terms, provisions, or restrictions that the administrator may impose on the option or any ordinary shares subject to the option.

Exercise of Options. The exercise price per share subject to an option will be determined by the committee, which will be specified in applicable award agreement.

*Eligibility.* We may grant awards to our employees, consultants, and directors, as determined by the committee.

Vesting Schedule. In general, the plan administrator determines the vesting schedule, which is set forth in the relevant award agreement.

*Transfer Restrictions.* Awards may not be transferred in any manner by the recipient other than by will or the laws of descent and distribution, except as otherwise provided by the plan administrator.

*Termination and Amendment of the 2018 Plan.* The 2018 Plan has a term of ten years, provided that our board of directors may terminate or amend the plan at any time and for any reason. However, no such action may adversely affect in any material way any awards previously granted unless agreed by the recipient.

No share awards has been granted under the 2018 Share Incentive Plan as of the date of this prospectus.

# PRINCIPAL AND SELLING SHAREHOLDERS

Except as specifically noted, the following table sets forth information with respect to the beneficial ownership of our shares as of the date of this prospectus by:

- each of our directors and executive officers;
- each of our principal shareholders who beneficially own 5% or more of our total outstanding shares on an as-converted basis; and
- each selling shareholder.

The calculations in the table below are based on 169,600,000 ordinary shares outstanding on an as-converted basis as of the date of this prospectus, and ordinary shares outstanding immediately after the completion of this offering, assuming the underwriters do not exercise their over-allotment option.

Beneficial ownership is determined in accordance with the rules and regulations of the SEC. In computing the number of shares beneficially owned by a person and the percentage ownership of that person, we have included shares that the person has the right to acquire within 60 days, including through the exercise of any option, warrant or other right or the conversion of any other security. These shares, however, are not included in the computation of the percentage ownership of any other person.

	Ordinary shares Beneficially Owned Prior to This Offering		[Ordinary shares Being Sold in This Offering]		Ordinary shares Beneficially Owned Immediately After This Offering	
Directors and Executive Officers*:	Number	<u>%</u>	Number		Number	
Xiaoping Chen <sup>(1)</sup>	67,636,364	39.9%				
Luo Zou	5,072,727	3.0%	1			
De Liu						
Shun Jiang	_	_				
All Directors and Executive Officers as a Group	72,709,091	42.9%	1			
Principaland SellingShareholders:						
Viomi Limited <sup>(1)</sup>	67,636,364	39.9%				
Shunwei Talent Limited <sup>(2)</sup>	35,636,364	21.0%				
Red Better Limited <sup>(3)</sup>	33,818,182	19.9%				
SCC Venture V Holdco I, Ltd. <sup>(4)</sup>	10,909,091	6.4%				

Notes:

\* Each of Mr. Xiaoping Chen, Ms. Luo Zou and Mr. Shun Jiang's business address is Wansheng Square, Rm 1302 Tower C, Xingang East Road, Haizhu District, Guangzhou, Guangdong, Guangdong, 510220, People's Republic of China. Mr. De Liu's business address is Rainbow City Office Building, 68 Qinghe Middle Street, Haidian District, Beijing 100085, People's Republic of China.

(1) Represents 67,636,364 ordinary shares held by Viomi Limited, a British Virgin Islands company. Viomi Limited is wholly owned by Mr. Xiaoping Chen. The registered address of Viomi Limited is NovaSage Incorporation (BVI) Limited of NovaSage Chambers, P.O. Box 4389, Road Town, Tortola, British Virgin Islands. All the class B ordinary shares held by Viomi Limited will be automatically converted to ordinary shares upon closing of this offering.

(2) Represents 33,818,182 ordinary shares and 1,818,182 series A preferred shares held by Shunwei Talent Limited. The registered address of Shunwei Talent Limited is Vistra Corporate Services Center, Wickhams Cay II, Road Town, Tortola, VG 1110, British Virgin Islands, Shunwei Talent Limited is wholly owned by Shunwei China Internet Fund II, L.P. The general partner of Shunwei Capital Partners II GP, L.P. The general partner of Shunwei Capital Partners II GP, L.P. is Shunwei Capital Partners II GP, L.P. is wholly owned by Mr. Jon Lei, and Gifted Ventures Limited, another British Virgin Islands company, which is wholly owned by Mr. Koh Tuck Lye. All the class B ordinary shares and

preferred shares held by Shunwei Talent Limited will be automatically converted to ordinary shares upon closing of this offering.

- (3) Represents 33,818,182 class B ordinary shares held by Red Better Limited, a British Virgin Islands liability limited company. The address of Red Better Limited is Jayla Place, Wickhams Cay 1, Road Town, Tortola, British Virgin Islands. Red Better Limited is wholly owned by Fast Pace Limited, a British Virgin Islands company wholly owned by Xiaomi Corporation. All class B ordinary shares held by Red Better Limited will be automatically converted to ordinary shares upon closing of this offering.
- (4) Represents 10,909,091 series A preferred shares held by SCC Venture V Holdco I, Ltd. The registered address of SCC Venture V Holdco I, Ltd. is Convers Trust Company (Cayman) Limited, Cricket Square, Hutchins Drive, P.O. Box 2681, Grand Cayman KY1-1111, Cayman Islands. The sole shareholder of SCC Venture V Holdco I, Ltd. is Sequoia Capital China Venture Fund V, L.P. The general partner of Sequoia Capital China Venture Fund V, L.P. is SC China Venture V Management, L.P., whose general partner is SC China Holding Limited. SC China Holding Limited is wholly owned by SNP China Enterprises Limited, which in turn is wholly owned by Mr. Neil Nanpeng Shen. All preferred shares held by SCC Venture V Holdco I, Ltd. will be automatically converted to ordinary shares upon closing of this offering.

As of the date of this prospectus, none of our ordinary shares or preferred shares are held by record holder in the United States.

We are not aware of any arrangement that may, at a subsequent date, result in a change of control of our company.

# RELATED PARTY TRANSACTIONS

## Contractual Arrangements with Our VIEs and Their Respective Shareholders

See "Corporate History and Structure."

## Shareholders Agreement and Investor Rights Agreement

See "Description of Share Capital-History of Securities Issuances."

# **Employment Agreements and Indemnification Agreements**

See "Management-Employment Agreements and Indemnification Agreements."

### Share Incentive Plans

See "Management-2015 Share Incentive Plan" And "Management-2018 Share Incentive Plan."

#### **Private Placements**

See "Description of Share Capital-History of Securities Issuances."

### Our Relationship with Xiaomi

Xiaomi is our strategic partner and shareholder.

We leverage Xiaomi's ecosystem users, market and data resources and related support to fuel our development. Our sales to Xiaomi, including Xiaomi-branded water purification systems, water purifier filters, as well as other complimentary products such as kettles and water quality meters, is governed by a business cooperation agreement, pursuant to which Xiaomi is responsible for the distribution and sales of such products through their network and sales channels. We also sell products through Xiaomi's online e-commerce channel Youpin.mi.com, and are charged of commissions pursuant to a commission sales agreement.

In 2017 and the six months ended June 30, 2018, we recorded RMB739.5 million (US\$111.8 million) and RMB651.5 million (US\$98.5 million) in revenues from Xiaomi and its affiliates primarily for the sales of Xiaomi-branded products, respectively.

### Business cooperation agreement

The current business corporation agreement entered into in 2017 with Xiaomi governs all our sales to Xiaomi. It will expire in August 2018, and will automatically extend for successive oneyear period unless objected by a party at least 30 days prior to the expiration of the then current term. This agreement can be terminated earlier by Xiaomi, among other reasons, if (i) we breach the material obligation underlying this agreement and purchase order, (ii) except as prohibited by applicable bankruptcy laws, we declare bankruptcy, or if we are unable to repay due loans, or perform contracts, or if our assets are transferred to or taken by other creditors, (iii) the products fail to meet Xiaomi's requirements, and Xiaomi determines that there is no value to remedy or the products still fail the requirement after three times' remedies, (iv) we fail to deliver the products on time without reasonable cause and Xiaomi's prior written consent, and (v) we fail to store the data to clouds designated by Xiaomi, cause disputes of violating users' personal information, or disclose user data to any third party without Xiaomi's consent.

Our cooperation with and sales to Xiaomi covers a wide range of products, which currently include Xiaomi-branded water purification systems, water purifier filters, as well as other complementary products such as kettles and water quality meters. Under the business cooperation agreement, (i) these products are exclusively designed for and can only be sold to Xiaomi, (ii) Xiaomi shall purchase these products at a



price that covers all of our costs of raw materials, outsourcing manufacture, models, logistics and paid intellectual property licensing fees, in connection with the manufacture and delivery of these products, and (iii) Xiaomi and we shall share gross profits, derived from sales of these products, the retail prices of which were set by Xiaomi and us together.

Regarding the intellectual property, Xiaomi by itself owns all industrial designs generated from the process of design, development, manufacturing and sales of the products we sell to Xiaomi. Xiaomi and we have joint ownership over all other technology properties and related intellectual properties generated from the process of design, development, manufacturing and sales of these products.

Regarding user data, we and Xiaomi shall jointly own the user data of all products we sell to Xiaomi. We can share or license user data to third parties only after we obtain Xiaomi's prior written consent. After the user data of Xiaomi-branded products reaches certain volume threshold, Xiaomi will also need to obtain our consent before making it available for use by any third party.

### Youpin commission sales agreement

We have entered into a commission sales agreement with Xiaomi for the sale of certain of our self-branded products. The commission sales agreement will expire on December 31, 2018 with no automatic renewal provision. Furthermore, this agreement may be terminated by Xiaomi with 30 days' written notice. This agreement can also be terminated earlier by Xiaomi at any time, among other reasons, if (i) our products or products information provided by us violate laws and regulations; (ii) the products will or may cause material operation risks of Xiaomi (iii) our products have or may have apparent risks of damaging users' interests; or (iv) we breach the material obligation underlying this agreement. In the past, we successfully replaced a commission sales agreement with Xiaomi for sales through the predecessor of *Youpin.mi.com* that expired on December 31, 2017 with the current Youpin commission sales agreement.

Under the commission sales agreement, we shall pay a service fee, 8% of the sales price excluding refunds to customers for product returns or as otherwise agreed by the parties with respect to specific product lines, as well as a deposit to Xiaomi. The retail prices of our products on Youpin's platform shall be no higher than the sales price from any other e-commerce merchants or our official offline sales channel, including in the event of sales or promotion. If the prices of our products on Youpin platform are higher than any other sales channels, Xiaomi has the right to delist our products or terminate our cooperation with its full discretion. The deposit collected or service fee will also be forfeited in such event. Xiaomi may also delist our products in following events: (i) the sales amount of our product has been lower than the projection for a consecutive season; (ii) Xiaomi receives over ten complaints based on after-sale or customer services quality issues; (iii) we cause losses to users or Xiaomi due to material faults in quality, logistics, after-sale or other reasons, or involved in misleading propaganda; (iv) the prices of our products are higher than other channels and we fail to adjust promptly upon Xiaomi's notice; or (v) the reputation of our products fail to meet the agreed standard.

We shall use and arrange logistics services by ourselves with the warehousing and logistics services designated by Xiaomi, and record relevant shipment information into Youpin's platform within 24 hours upon shipment.

Regarding the intellectual property, we are not allowed to use any intellectual properties of Xiaomi without its written consent. However, we may display the QR code of "Youpin" on our products according to Xiaomi's requirements. We may be obligated to pay Xiaomi damages of no less than RMB100,000 upon any breach in the usage of "Youpin" and its related trademarks and logos.



# Transaction with Xiaomi

For the six months ended June 30, 2018, we recorded RMB651.5 million (US\$98.5 million) in revenues from Xiaomi primarily for the sales of Xiaomi branded products. As of June 30, 2018, the amount due from Xiaomi was RMB333.7 million (US\$50.4 million).

In 2017, we recorded RMB739.5 million (US\$111.8 million) in revenues from Xiaomi primarily for the sales of Xiaomi-branded products. As of December 31, 2017, the amount due from Xiaomi was RMB273.7 million (US\$41.4 million), which was all collected in the first quarter of 2018.

In 2016, we recorded RMB299.8 million in revenues from Xiaomi primarily for the sales of Xiaomi-branded products. As of December 31, 2016, the amount due from Xiaomi was RMB45.5 million, which was all collected in the first quarter of 2017.

We provided an interest-bearing loan of US\$5.0 million to Xiaomi in 2016, which was repaid in March 2018. We also recorded RMB0.3 million, RMB0.5 million and RMB0.1 million in interest income from this loan in 2016, 2017 and the six months ended June 30, 2018, respectively. We borrowed an interest-bearing loan of RMB31.9 million from Xiaomi, which was also repaid in March 2018. We also incurred RMB1.8 million, RMB1.8 million and RMB0.4 million of interest expense for this loan in 2016, 2017 and the six months ended June 30, 2018, respectively.

We purchased RMB1.3 million, RMB1.7 million (US\$0.3 million) and RMB8.4 million (US\$1.3 million) of products from Xiaomi in 2016, 2017 and the six months ended June 30, 2018, respectively. We also paid RMB0.2 million, RMB3.3 million (US\$0.5 million) and RMB2.8 million (US\$0.4 million) in commission fees to Xiaomi in 2016, 2017 and the six months ended June 30, 2018, respectively, which was incurred by selling our own self-branded products on Youpin.mi.com.

## DESCRIPTION OF SHARE CAPITAL

We are a Cayman Islands company and our affairs are governed by our memorandum and articles of association, the Companies Law (2018 Revision) of the Cayman Islands, which we refer to as the Companies Law below, and the common law of the Cayman Islands.

As of the date of this prospectus, our authorized share capital is US\$50,000 divided into 500,000,000 shares, comprising of (i) 346,545,454 class A ordinary shares with a par value of US\$0.0001 each, of which 16,145,454 shares are issued and outstanding, (ii) 135,272,728 class B ordinary shares with a par value US\$0.0001 each, of which 16,145,454 shares are issued and outstanding, (iii) 135,272,728 class B ordinary shares with a par value US\$0.0001 each, of which 135,272,728 shares are issued and outstanding, and (iii) 18,181,818 series A preferred shares with a par value of US\$0.0001 each, all of which are issued and outstanding. All of our issued and outstanding shares are fully paid.

Immediately upon the completion of this offering, all of the class A ordinary shares, class B ordinary shares, and preferred shares that are issued and outstanding will be converted to ordinary shares on a one-for-one basis, and our authorized share capital will consist of ordinary shares with a par value of US\$0.0001 each.

#### **Our Post-Offering Memorandum and Articles of Association**

Our shareholders have adopted an amended and restated memorandum and articles of association, which will become effective and replace our current amended and restated memorandum and articles of association in its entirety immediately prior to the completion of this offering. The following are summaries of material provisions of the post-offering memorandum and articles of association and of the Companies Law, insofar as they relate to the material terms of our ordinary shares.

*Objects of Our Company.* Under our post-offering memorandum and articles of association, the objects of our company are unrestricted and we have the full power and authority to carry out any object not prohibited by the Cayman Islands law.

Ordinary shares. Our ordinary shares are issued in registered form and are issued when registered in our register of shareholders. We may not issue shares to bearer. Our shareholders who are nonresidents of the Cayman Islands may freely hold and vote their shares.

*Dividends.* The holders of our ordinary shares are entitled to such dividends as may be declared by our board of directors. Our post-offering memorandum and articles of association provide that dividends may be declared and paid out of our profits, realized or unrealized, or from any reserve set aside from profits which our board of directors determine is no longer needed. Dividends may also be declared and paid out of share premium account or any other fund or account which can be authorized for this purpose in accordance with the Companies Law. Under the laws of the Cayman Islands, our company may pay a dividend out of either profit or share premium account, provided that in no circumstances may a dividend be paid if this would result in our company being unable to pay its debts as they fall due in the ordinary course of business.

*Voting Rights.* Voting at any shareholders' meeting is by show of hands unless a poll is demanded. A poll may be demanded by the chairman of such meeting or any one or more shareholders who together hold not less than 10% of the votes attaching to the total ordinary shares which are present in person or by proxy at the meeting.

An ordinary resolution to be passed at a meeting by the shareholders requires the affirmative vote of a simple majority of the votes attaching to the ordinary shares cast at a meeting, while a special resolution requires the affirmative vote of no less than two-thirds of the votes cast attaching to the outstanding ordinary shares at a meeting. A special resolution will be required for important matters such as a change of name or making changes to our post-offering memorandum and articles of association. Holders of the ordinary shares may, among other things, divide or combine their shares by ordinary resolution.

*General Meetings of Shareholders.* As a Cayman Islands exempted company, we are not obliged by the Companies Law to call shareholders' annual general meetings. Our post-offering memorandum and articles of association provide that we may (but are not obliged to) in each year hold a general meeting as our annual general meeting in which case we shall specify the meeting as such in the notices calling it, and the annual general meeting shall be held at such time and place as may be determined by our directors.

Shareholders' general meetings may be convened by a majority of our board of directors. Advance notice of at least seven days is required for the convening of our annual general shareholders' meeting (if any) and any other general meeting of our shareholders. A quorum required for any general meeting of shareholders consists of at least one shareholder present or by proxy, representing not less than one-third of all votes attaching to all of our shares in issue and entitled to vote.

The Companies Law provides shareholders with only limited rights to requisition a general meeting, and does not provide shareholders with any right to put any proposal before a general meeting. However, these rights may be provided in a company's articles of association. Our post-offering memorandum and articles of association provide that upon the requisition of shareholders representing in aggregate not less than one-third of the votes attaching to the outstanding shares of our company entitled to vote at general meetings, our board will convene an extraordinary general meeting and put the resolutions so requisitioned to a vote at such meeting. However, our post-offering memorandum and articles of association do not provide our shareholders with any right to put any proposals before annual general meetings or extraordinary general meetings not called by such shareholders.

*Transfer of Ordinary shares.* Subject to the restrictions set out in our post-offering memorandum and articles of association as set out below, any of our shareholders may transfer all or any of his or her ordinary shares by an instrument of transfer in the usual or common form or any other form approved by our board of directors.

Our board of directors may, in its absolute discretion, decline to register any transfer of any ordinary share which is not fully paid up or on which we have a lien. Our board of directors may also decline to register any transfer of any ordinary share unless:

- the instrument of transfer is lodged with us, accompanied by the certificate for the ordinary shares to which it relates and such other evidence as our board of directors may reasonably require to show the right of the transfer to make the transfer;
- the instrument of transfer is in respect of only one class of ordinary shares;
- the instrument of transfer is properly stamped, if required;
- in the case of a transfer to joint holders, the number of joint holders to whom the ordinary share is to be transferred does not exceed four; and
- a fee of such maximum sum as [the New York Stock Exchange/ Nasdaq] may determine to be payable or such lesser sum as our directors may from time to time require is paid to us in respect thereof.

If our directors refuse to register a transfer they shall, within three months after the date on which the instrument of transfer was lodged, send to each of the transferor and the transferee notice of such refusal.

The registration of transfers may, after compliance with any notice required of [the New York Stock Exchange/ Nasdaq], be suspended and the register closed at such times and for such periods as our board of directors may from time to time determine, provided, however, that the registration of transfers shall not be suspended nor the register closed for more than 30 days in any year as our board may determine.

*Liquidation.* On the winding up of our company, if the assets available for distribution amongst our shareholders shall be more than sufficient to repay the whole of the share capital at the commencement of the winding up, the surplus shall be distributed amongst our shareholders in proportion to the par value of

the shares held by them at the commencement of the winding up, subject to a deduction from those shares in respect of which there are monies due, of all monies payable to our company for unpaid calls or otherwise. If our assets available for distribution are insufficient to repay all of the paid-up capital, the assets will be distributed so that the losses are borne by our shareholders in proportion to the par value of the shares held by them.

*Calls on Shares and Forfeiture of Shares.* Our board of directors may from time to time make calls upon shareholders for any amounts unpaid on their shares in a notice served to such shareholders at least 14 days prior to the specified time and place of payment. The shares that have been called upon and remain unpaid are subject to forfeiture.

Redemption, Repurchase and Surrender of Shares. We may issue shares on terms that such shares are subject to redemption, at our option or at the option of the holders of these shares, on such terms and in such manner as may be determined by our board of directors. Our Company may also repurchase any of our shares on such terms and in such manner as have been approved by our board of directors or by an ordinary resolution of our shareholders. Under the Companies Law, the redemption or repurchase of any share may be paid out of our Company's profits or out of the proceeds of a new issue of shares made for the purpose of such redemption or repurchase, or out of capital (including share premium account and capital redemption reserve) if our company can, immediately following such payment, pay its debts as they fall due in the ordinary course of business. In addition, under the Companies Law no such share may be redeemed or repurchase (a) unless it is fully paid up, (b) if such redemption or repurchase would result in there being no shares outstanding or (c) if the company has commenced liquidation. In addition, our company may accept the surrender of any fully paid share for no consideration.

Variations of Rights of Shares. If at any time, our share capital is divided into different classes or series of shares, the rights attached to any class or series of shares (unless otherwise provided by the terms of issue of the shares of that class or series), whether or not our company is being wound-up, may be varied with the consent in writing of all the holders of the issued shares of that class or series or with the sanction of a resolution passed by a majority of the votes cast at a separate meeting of the holders of the shares of the class or series. The rights conferred upon the holders of the shares of any class issued shall not, unless otherwise expressly provided by the terms of issue of the shares of that class, be deemed to be varied by the creation or issue of further shares ranking *pari passu* with such existing class of shares.

Issuance of Additional Shares. Our post-offering memorandum of association authorizes our board of directors to issue additional ordinary shares from time to time as our board of directors shall determine, to the extent of available authorized but unissued shares.

Our post-offering memorandum of association also authorizes our board of directors to establish from time to time one or more series of preference shares and to determine, with respect to any series of preference shares, the terms and rights of that series, including:

- the designation of the series;
- the number of shares of the series;
- the dividend rights, dividend rates, conversion rights, voting rights; and
- the rights and terms of redemption and liquidation preferences.

Our board of directors may issue preference shares without action by our shareholders to the extent authorized but unissued. Issuance of these shares may dilute the voting power of holders of ordinary shares.

Inspection of Books and Records. Holders of our ordinary shares will have no general right under Cayman Islands law to inspect or obtain copies of our list of shareholders or our corporate records.

However, we will provide our shareholders with annual audited financial statements. See "Where You Can Find Additional Information."

Anti-Takeover Provisions. Some provisions of our post-offering memorandum and articles of association may discourage, delay or prevent a change of control of our company or management that shareholders may consider favorable, including provisions that:

- authorize our board of directors to issue preference shares in one or more series and to designate the price, rights, preferences, privileges and restrictions of such preference shares without any further vote or action by our shareholders; and
- limit the ability of shareholders to requisition and convene general meetings of shareholders.

However, under Cayman Islands law, our directors may only exercise the rights and powers granted to them under our post-offering memorandum and articles of association for a proper purpose and for what they believe in good faith to be in the best interests of our company.

*Exempted Company.* We are an exempted company with limited liability under the Companies Law. The Companies Law distinguishes between ordinary resident companies and exempted companies. Any company that is registered in the Cayman Islands but conducts business mainly outside of the Cayman Islands may apply to be registered as an exempted company. The requirements for an exempted company are essentially the same as for an ordinary company except that an exempted company:

- does not have to file an annual return of its shareholders with the Registrar of Companies;
- is not required to open its register of members for inspection;
- does not have to hold an annual general meeting;
- may issue negotiable or bearer shares or shares with no par value;
- may obtain an undertaking against the imposition of any future taxation (such undertakings are usually given for 20 years in the first instance);
- may register by way of continuation in another jurisdiction and be deregistered in the Cayman Islands;
- may register as a limited duration company; and
- may register as a segregated portfolio company.

"Limited liability" means that the liability of each shareholder is limited to the amount unpaid by the shareholder on the shares of the company (except in exceptional circumstances, such as involving fraud, the establishment of an agency relationship or an illegal or improper purpose or other circumstances in which a court may be prepared to pierce or lift the corporate veil).

## **Differences in Corporate Law**

The Companies Law is derived, to a large extent, from the older Companies Acts of England but does not follow recent English statutory enactments and accordingly there are significant differences between the Companies Law and the current Companies Act of England. In addition, the Companies Law differs from laws applicable to U.S. corporations and their shareholders. Set forth below is a summary of certain significant differences between the provisions of the Companies Law applicable to us and the laws applicable to companies incorporated in the United States and their shareholders.

*Mergers and Similar Arrangements.* The Companies Law permits mergers and consolidations between Cayman Islands companies and between Cayman Islands companies and non-Cayman Islands companies. For these purposes, (i) "merger" means the merging of two or more constituent companies and the vesting

of their undertaking, property and liabilities in one of such companies as the surviving company, and (ii) a "consolidation" means the combination of two or more constituent companies into a consolidated company and the vesting of the undertaking, property and liabilities of such companies to the consolidated company. In order to effect such a merger or consolidation, the directors of each constituent company must approve a written plan of merger or consolidation, which must then be authorized by (a) a special resolution of the shareholders of each constituent company, and (b) such other authorization, if any, as may be specified in such constituent company's articles of association. The written plan of merger or consolidation must be filed with the Registrar of Companies of the Cayman Islands together with a declaration as to the solvency of the consolidated or surviving company, all ist of the assets and liabilities of each constituent company and an undertaking that a copy of the certificate of merger or consolidation will be given to the members and creditors of each constituent company and that notification of the merger or consolidation will be given to the members and creditors of each constituent company and that notification of the merger or consolidation will be given to the members and creditors of each constituent company and that notification of the merger or consolidation will be given to the members and creditors of each constituent company and that notification of the merger or consolidation will be published in the Cayman Islands Gazette. Court approval is not required for a merger or consolidation which is effected in compliance with these statutory procedures.

A merger between a Cayman parent company and its Cayman subsidiary or subsidiaries does not require authorization by a resolution of shareholders of that Cayman subsidiary if a copy of the plan of merger is given to every member of that Cayman subsidiary to be merged unless that member agrees otherwise. For this purpose a company is a "parent" of a subsidiary if it holds issued shares that together represent at least ninety percent (90%) of the votes at a general meeting of the subsidiary.

The consent of each holder of a fixed or floating security interest over a constituent company is required unless this requirement is waived by a court in the Cayman Islands.

Save in certain limited circumstances, a shareholder of a Cayman constituent company who dissents from the merger or consolidation is entitled to payment of the fair value of his shares (which, if not agreed between the parties, will be determined by the Cayman Islands court) upon dissenting to the merger or consolidation, provided the dissenting shareholder complies strictly with the procedures set out in the Companies Law. The exercise of dissenter rights will preclude the exercise by the dissenting shareholder of any other rights to which he or she might otherwise be entitled by virtue of holding shares, save for the right to seek relief on the grounds that the merger or consolidation is void or unlawful.

Separate from the statutory provisions relating to mergers and consolidations, the Companies Law also contains statutory provisions that facilitate the reconstruction and amalgamation of companies by way of schemes of arrangement, provided that the arrangement is approved by a majority in number of each class of shareholders and creditors with whom the arrangement is to be made, and who must in addition represent three-fourths in value of each such class of shareholders or creditors, as the case may be, that are present and voting either in person or by proxy at a meeting, or meetings, convened for that purpose. The convening of the meetings and subsequently the arrangement must be sanctioned by the Grand Court of the Cayman Islands. While a dissenting shareholder has the right to express to the court the view that the transaction ought not to be approved, the court can be expected to approve the arrangement if it determines that:

- the statutory provisions as to the required majority vote have been met;
- the shareholders have been fairly represented at the meeting in question and the statutory majority are acting bona fide without coercion of the minority to promote interests adverse to
  those of the class;
- the arrangement is such that may be reasonably approved by an intelligent and honest man of that class acting in respect of his interest; and
- the arrangement is not one that would more properly be sanctioned under some other provision of the Companies Law.

The Companies Law also contains a statutory power of compulsory acquisition which may facilitate the "squeeze out" of dissentient minority shareholder upon a tender offer. When a tender offer is made and accepted by holders of 90.0% of the shares affected within four months, the offeror may, within a two-month period commencing on the expiration of such four month period, require the holders of the remaining shares to transfer such shares to the offeror on the terms of the offer. An objection can be made to the Grand Court of the Cayman Islands but this is unlikely to succeed in the case of an offer which has been so approved unless there is evidence of fraud, bad faith or collusion.

If an arrangement and reconstruction is thus approved, or if a tender offer is made and accepted, a dissenting shareholder would have no rights comparable to appraisal rights, which would otherwise ordinarily be available to dissenting shareholders of Delaware corporations, providing rights to receive payment in cash for the judicially determined value of the shares.

Shareholders' Suits. In principle, we will normally be the proper plaintiff to sue for a wrong done to us as a company, and as a general rule a derivative action may not be brought by a minority shareholder. However, based on English authorities, which would in all likelihood be of persuasive authority in the Cayman Islands, the Cayman Islands court can be expected to follow and apply the common law principles (namely the rule in Foss v. Harbottle and the exceptions thereto) so that a non-controlling shareholder may be permitted to commence a class action against or derivative actions in the name of the company to challenge actions where:

- a company acts or proposes to act illegally or ultra vires;
- the act complained of, although not ultra vires, could only be effected duly if authorized by more than a simple majority vote that has not been obtained; and
- those who control the company are perpetrating a "fraud on the minority."

Indemnification of Directors and Executive Officers and Limitation of Liability. Cayman Islands law does not limit the extent to which a company's memorandum and articles of association may provide for indemnification of officers and directors, except to the extent any such provision may be held by the Cayman Islands courts to be contrary to public policy, such as to provide indemnification against civil fraud or the consequences of committing a crime. Our post-offering memorandum and articles of association provide that that we shall indemnify our officers and directors against all actions, proceedings, costs, charges, expenses, losses, damages or liabilities incurred or sustained by such directors or officer, other than by reason of such person's dishonesty, willful default or fraud, in or about the conduct of our company's business or affairs (including as a result of any mistake of judgment) or in the execution or discharge of his duties, powers, authorities or discretions, including without prejudice to the generality of the foregoing, any costs, expenses, losses or liabilities incurred by such director or officer in defending (whether successfully or otherwise) any civil proceedings concerning our company or its affairs in any court whether in the Cayman Islands or elsewhere. This standard of conduct is generally the same as permitted under the Delaware Corporation Law for a Delaware corporation.

In addition, we have entered into indemnification agreements with our directors and executive officers that provide such persons with additional indemnification beyond that provided in our post-offering memorandum and articles of association.

Insofar as indemnification for liabilities arising under the Securities Act may be permitted to our directors, officers or persons controlling us under the foregoing provisions, we have been informed that in the opinion of the SEC, such indemnification is against public policy as expressed in the Securities Act and is therefore unenforceable.

*Directors' Fiduciary Duties.* Under Delaware corporate law, a director of a Delaware corporation has a fiduciary duty to the corporation and its shareholders. This duty has two components: the duty of care and the duty of loyalty. The duty of care requires that a director act in good faith, with the care that an

ordinarily prudent person would exercise under similar circumstances. Under this duty, a director must inform himself of, and disclose to shareholders, all material information reasonably available regarding a significant transaction. The duty of loyalty requires that a director acts in a manner he reasonably believes to be in the best interests of the corporation. He must not use his corporate position for personal gain or advantage. This duty prohibits self-dealing by a director and mandates that the best interest of the corporation and its shareholders take precedence over any interest possessed by a director, officer or controlling shareholder and not shared by the shareholders generally. In general, actions of a director are presumed to have been made on an informed basis, in good faith and in the honest belief that the action taken was in the best interests of the corporation may be rebutted by evidence of a breach of one of the fiduciary duties. Should such evidence be presented concerning a transaction by a director, the director must prove the procedural fairness of the transaction, and that the transaction was of fair value to the corporation.

As a matter of Cayman Islands law, a director of a Cayman Islands company is in the position of a fiduciary with respect to the company and therefore it is considered that he owes the following duties to the company—a duty to act bona fide in the best interests of the company, a duty not to make a profit based on his position as director (unless the company permits him to do so), a duty not to put himself in a position where the interests of the company conflict with his personal interest or his duty to a third party, and a duty to exercise powers for the purpose for which such powers were intended. A director of a Cayman Islands company ad uty to act with skill and care. It was previously considered that a director need not exhibit in the performance of his duties a greater degree of skill than may reasonably be expected from a person of his knowledge and experience. However, English and Commonwealth courts have moved towards an objective standard with regard to the required skill and care and these authorities are likely to be followed in the Cayman Islands.

Shareholder Action by Written Consent. Under the Delaware General Corporation Law, a corporation may eliminate the right of shareholders to act by written consent by amendment to its certificate of incorporation. Cayman Islands law and our post-offering memorandum and articles of association provide that our shareholders may approve corporate matters by way of a unanimous written resolution signed by or on behalf of each shareholder who would have been entitled to vote on such matter at a general meeting without a meeting being held.

*Shareholder Proposals.* Under the Delaware General Corporation Law, a shareholder has the right to put any proposal before the annual meeting of shareholders, provided it complies with the notice provisions in the governing documents. A special meeting may be called by the board of directors or any other person authorized to do so in the governing documents, but shareholders may be precluded from calling special meetings.

The Companies Law provides shareholders with only limited rights to requisition a general meeting, and does not provide shareholders with any right to put any proposal before a general meeting. However, these rights may be provided in a company's articles of association. Our post-offering memorandum and articles of association allow our shareholders holding in aggregate not less than one-third of all votes attaching to the outstanding shares of our company entitled to vote at general meetings to requisition an extraordinary general meeting of our shareholders, in which case our board is obliged to convene an extraordinary general meeting and to put the resolutions so requisitioned to a vote at such meeting. Other than this right to requisition a shareholders' meeting, our post-offering memorandum and articles of association do not provide our shareholders with any other right to put proposals before annual general meetings or extraordinary general meetings. As an exempted Cayman Islands company, we are not obliged by law to call shareholders' annual general meetings.

*Cumulative Voting.* Under the Delaware General Corporation Law, cumulative voting for elections of directors is not permitted unless the corporation's certificate of incorporation specifically provides for it. Cumulative voting potentially facilitates the representation of minority shareholders on a board of



directors since it permits the minority shareholder to cast all the votes to which the shareholder is entitled on a single director, which increases the shareholder's voting power with respect to electing such director. There are no prohibitions in relation to cumulative voting under the laws of the Cayman Islands but our post-offering memorandum and articles of association do not provide for cumulative voting. As a result, our shareholders are not afforded any less protections or rights on this issue than shareholders of a Delaware corporation.

*Removal of Directors.* Under the Delaware General Corporation Law, a director of a corporation with a classified board may be removed only for cause with the approval of a majority of the outstanding shares entitled to vote, unless the certificate of incorporation provides otherwise. Under our post-offering memorandum and articles of association, directors may be removed with or without cause, by an ordinary resolution of our shareholders.

Transactions with Interested Shareholders. The Delaware General Corporation Law contains a business combination statute applicable to Delaware corporations whereby, unless the corporation has specifically elected not to be governed by such statute by amendment to its certificate of incorporation, it is prohibited from engaging in certain business combinations with an "interested shareholder" for three years following the date that such person becomes an interested shareholder. An interested shareholder generally is a person or a group who or which owns or owned 15% or more of the target's outstanding voting share within the past three years. This has the effect of limiting the ability of a potential acquirer to make a two-tiered bid for the target in which all shareholders would not be treated equally. The statute does not apply if, among other things, prior to the date on which shareholder becomes an interested shareholder. This encourages any potential acquirer of a Delaware corporation to negotiate the terms of any acquisition transaction with the target's board of directors.

*Cayman Islands law has no comparable statute.* As a result, we cannot avail ourselves of the types of protections afforded by the Delaware business combination statute. However, although Cayman Islands law does not regulate transactions between a company and its significant shareholders, it does provide that such transactions must be entered into bona fide in the best interests of the company and not with the effect of constituting a fraud on the minority shareholders.

*Dissolution; Winding up.* Under the Delaware General Corporation Law, unless the board of directors approves the proposal to dissolve, dissolution must be approved by shareholders holding 100% of the total voting power of the corporation. Only if the dissolution is initiated by the board of directors may it be approved by a simple majority of the corporation's outstanding shares. Delaware law allows a Delaware corporation to include in its certificate of incorporation a supermajority voting requirement in connection with dissolutions initiated by the board.

Under Cayman Islands law, a company may be wound up by either an order of the courts of the Cayman Islands or, if the company is unable to pay its debts as they fall due, by an ordinary resolution of its members. The court has authority to order winding up in a number of specified circumstances including where it is, in the opinion of the court, just and equitable to do so. Under the Companies Law and our post-offering memorandum and articles of association, our company may be dissolved, liquidated or wound up by a special resolution of our shareholders.

Variation of Rights of Shares. Under the Delaware General Corporation Law, a corporation may vary the rights of a class of shares with the approval of a majority of the outstanding shares of such class, unless the certificate of incorporation provides otherwise. Under Cayman Islands law and our post-offering memorandum and articles of association, if our share capital is divided into more than one class of shares, we may vary the rights attached to any class with the unanimous written consent of the holders of a

majority of the issued shares of that class or with the sanction of a special resolution passed at a general meeting of the holders of the shares of that class.

Amendment of Governing Documents. Under the Delaware General Corporation Law, a corporation's governing documents may be amended with the approval of a majority of the outstanding shares entitled to vote, unless the certificate of incorporation provides otherwise. Under the Companies Law and our post-offering memorandum and articles of association, our memorandum and articles of association may only be amended by a special resolution of our shareholders.

*Rights of Non-resident or Foreign Shareholders.* There are no limitations imposed by our post-offering memorandum and articles of association on the rights of non-resident or foreign shareholders to hold or exercise voting rights on our shares. In addition, there are no provisions in our post-offering memorandum and articles of association governing the ownership threshold above which shareholder ownership must be disclosed.

## History of Securities Issuances

The following is a summary of our securities issuances in the past three years.

#### Ordinary shares

In July 2015, we issued a total of 33,818,182 class A ordinary shares to Viomi Limited, and a total of 135,272,728 class B ordinary shares to Viomi Limited and Shunwei Talent Limited in exchange of their equity interests in Foshan Viomi and Beijing Viomi.

#### Preferred shares

On July 21, 2015, we issued an aggregate of 18,181,818 series A preferred shares to SCC Venture V Holdco I, Ltd., Shunwei Ecosystem Fund, L.P., Shunwei Talent Limited, Morningside China TMT Special Opportunity Fund, L.P., and Morningside China TMT Fund III Co-Investment, L.P. for an aggregate consideration of US\$20.0 million.

### Option grants

We have granted options to purchase our ordinary shares to certain of our directors, executive officers and employees.

As of the date of this prospectus, the aggregate number of our ordinary shares underlying our outstanding options is 11,240,000. See "Management—2015 Share Incentive Plan."

### Shareholders agreement and registration rights

We entered into a shareholders agreement on July 21, 2015 with our shareholders, which consist of holders of ordinary shares and preferred shares. The shareholders agreement provides for certain special rights, including right of first refusal, co-sale rights, preemptive rights and contains provisions governing the board of directors and other corporate governance matters. Those corporate governance provisions, as well as special rights, except the registration rights, will automatically terminate upon the completion of a qualified initial public offering.

Registration rights granted to shareholders

We have granted certain registration rights to our shareholders under the shareholders agreement. Set forth below is a description of the registration rights.

Demand Registration Rights. At any time after the earlier of (i) July 21, 2021 or (ii) one year following the closing of an initial public offering, holders of at least 25% of the class B ordinary shares and preferred shares (or ordinary shares issued on the conversion of class B ordinary shares and preferred shares) then outstanding has the right to demand that we file a registration statement covering at least 20% (or any lesser percentage if the anticipated gross proceeds to us from such proposed offering would exceed US\$5.0 million) of the registrable securities. We have the right to defer filing of a registration statement for a period of not more than 90 days (except for a registration statement on Form F-3, which shall be 60 days) after the receipt of the request of the initiating holders if we furnish to the holders requesting registration a certificate signed by our president or chief executive officer stating that in the good faith judgment of our board of directors, it would be materially detrimental to us and our shareholders for such registration statement to be filed at such time. However, we cannot exercise the deferral right more than once in any 12-month period. We are obligated to effect no more than two demand registrations, other than demand registration to be effected pursuant to registration statement on Form F-3, for which an unlimited number of demand registration shall be permitted.

*Piggyback Registration Rights.* If we propose to file a registration statement for a public offering of our securities, we must offer our shareholders an opportunity to include in the registration all or any part of the registrable securities held by such holders. If the managing underwriters of any underwritten offering determine in good faith that marketing factors require a limitation of the number of shares to be underwritten, the managing underwriters may exclude shares from the registration and the underwriting, and the number of shares that may be included in the registration and underwriting shall be allocated first, to us, second to each of the holders requesting inclusion of their registrable securities on a pro rate basis, and third to holders of other securities of us.

*Form F-3 Registration Rights.* Our shareholders may request us in writing to file an unlimited number of registration statements on Form F-3 so long as such registration offerings are in excess of US\$500,000. We shall effect the registration of the securities on Form F-3 as soon as practicable, except in certain circumstances.

*Expenses of Registration.* We will bear all registration expenses, other than selling expenses, underwriting discounts and commissions, and fees for special counsel of the holders participating in such registration, incurred in connection with any demand, piggyback or Form F-3 registration.

*Termination of Registration Rights.* Our shareholders' registration rights will terminate on the earlier of (i) the date that is the fifth anniversary of the closing of an initial public offering, (ii) upon our termination, liquidation, dissolution, and liquidation event and (iii) with respect to any shareholder, when the registrable securities proposed to be sold by such shareholder may then be sold without registration in any 90-day period pursuant to Rule 144 under the Securities Act.

# DESCRIPTION OF AMERICAN DEPOSITARY SHARES

### **American Depositary Shares**

Deutsche Bank Trust Company Americas, as depositary, will register and deliver the ADSs. Each ADS will represent ownership of Bank AG, Hong Kong Branch, as custodian for the depositary. Each ADS will also represent ownership of any other securities, cash or other property which may be held by the depositary. The depositary's corporate trust office at which the ADSs will be administered is located at 60 Wall Street, New York, NY 10005, USA. The principal executive office of the depositary is located at 60 Wall Street, New York, NY 10005, USA.

The Direct Registration System, or DRS, is a system administered by The Depository Trust Company, or DTC, pursuant to which the depositary may register the ownership of uncertificated ADSs, which ownership shall be evidenced by periodic statements issued by the depositary to the ADS holders entitled thereto.

We will not treat ADS holders as our shareholders and accordingly, you, as an ADS holder, will not have shareholder rights. Cayman Islands law governs shareholder rights. The depositary will be the holder of the Class A ordinary shares underlying your ADSs. As a holder of ADSs, you will have ADS holder rights. A deposit agreement among us, the depositary and you, as an ADS holder, and the beneficial owners of ADSs sets out ADS holder rights as well as the rights and obligations of the depositary. The laws of the State of New York govern the deposit agreement and the ADSs. See "—*Jurisdiction and Arbitration*."

The following is a summary of the material provisions of the deposit agreement. For more complete information, you should read the entire deposit agreement and the form of American Depositary Receipt. For directions on how to obtain copies of those documents, see "Where You Can Find Additional Information."

### Holding the ADSs

## How will you hold your ADSs?

You may hold ADSs either (1) directly (a) by having an American Depositary Receipt, or ADR, which is a certificate evidencing a specific number of ADSs, registered in your name, or (b) by holding ADSs in DRS, or (2) indirectly through your broker or other financial institution. If you hold ADSs directly, you are an ADS holder. This description assumes you hold your ADSs directly. ADSs will be issued through DRS, unless you specifically request certificated ADRs. If you hold the ADSs indirectly, you must rely on the procedures of your broker or other financial institution to assert the rights of ADS holders described in this section. You should consult with your broker or financial institution to find out what those procedures are.

### Dividends and Other Distributions

### How will you receive dividends and other distributions on the shares?

The depositary has agreed to pay to you the cash dividends or other distributions it or the custodian receives on Class A ordinary shares or other deposited securities, after deducting its fees and expenses. You will receive these distributions in proportion to the number of Class A ordinary shares your ADSs represent as of the record date (which will be as close as practicable to the record date for our Class A ordinary shares) set by the depositary with respect to the ADSs.

Cash. The depositary will convert or cause to be converted any cash dividend or other cash distribution we pay on the Class A ordinary shares or any net proceeds from the sale of
any Class A ordinary shares, rights, securities or other entitlements under the terms of the deposit agreement into U.S. dollars if it can do so on a practicable basis, and can transfer the
U.S. dollars to the United States and will distribute promptly the amount thus received. If the depositary shall determine in its

judgment that such conversions or transfers are not practical or lawful or if any government approval or license is needed and cannot be obtained at a reasonable cost within a reasonable period or otherwise sought, the deposit agreement allows the depositary to distribute the foreign currency only to those ADS holders to whom it is possible to do so. It will hold or cause the custodian to hold the foreign currency it cannot convert for the account of the ADS holders who have not been paid and such funds will be held for the respective accounts of the ADS holders. It will not invest the foreign currency and it will not be liable for any interest for the respective accounts of the ADS holders.

- Before making a distribution, any taxes or other governmental charges, together with fees and expenses of the depositary, that must be paid, will be deducted. See "Taxation." It will distribute only whole U.S. dollars and cents and will round down fractional cents to the nearest whole cent. *If the exchange rates fluctuate during a time when the depositary cannot convert the foreign currency, you may lose some or all of the value of the distribution*.
- Shares. For any Class A ordinary shares we distribute as a dividend or free distribution, either (1) the depositary will distribute additional ADSs representing such Class A ordinary shares or (2) existing ADSs as of the applicable record date will represent rights and interests in the additional Class A ordinary shares distributed, to the extent reasonably practicable and permissible under law, in either case, net of applicable fees, charges and expenses incurred by the depositary and taxes and/or other governmental charges. The depositary will only distribute whole ADSs. It will try to sell Class A ordinary shares which would require it to deliver a fractional ADS and distribute the net proceeds in the same way as it does with cash. The depositary may sell a portion of the distributed Class A ordinary shares sufficient to pay its fees and expenses, and any taxes and governmental charges, in connection with that distribution.
- Elective Distributions in Cash or Shares. If we offer holders of our Class A ordinary shares the option to receive dividends in either cash or shares, the depositary, after consultation with us and having received timely notice as described in the deposit agreement of such elective distribution by us, has discretion to determine to what extent such elective distribution will be made available to you as a holder of the ADSs. We must timely first instruct the depositary to make such elective distribution available to you and furnish it with satisfactory evidence that it is legal to do so. The depositary could decide it is not legal or reasonably practicable to make such elective distribution available to you. In such case, the depositary shall, on the basis of the same determination as is made in respect of the Class A ordinary shares for which no election is made, distribute either cash in the same way as it does in a cash distribution, or additional ADSs representing Class A ordinary shares in the same way as it does in a share distribution. The depositary is not obligated to make available to you a method to receive the elective distribution in ADSs. There can be no assurance that you will be given the opportunity to receive elective distributions on the same terms and conditions as the holders of Class A ordinary shares.
- **Rights to Purchase Additional Shares.** If we offer holders of our Class A ordinary shares any rights to subscribe for additional shares, the depositary shall, having received timely notice as described in the deposit agreement of such distribution by us, consult with us, and we must determine whether it is lawful and reasonably practicable to make these rights available to you. We must first instruct the depositary to make such rights available to you and furnish the depositary with satisfactory evidence that it is legal to do so. If the depositary decides it is not legal or reasonably practicable to make the rights available but that it is lawful and reasonably practicable to sell the rights, the depositary will endeavor to sell the rights and in a riskless principal capacity or otherwise, at such place and upon such terms (including public or private sale) as it may deem proper distribute the net proceeds in the same way as it does with cash. The depositary will allow rights that are not distributed or sold to lapse. In that case, you will receive no value for them.

If the depositary makes rights available to you, it will establish procedures to distribute such rights and enable you to exercise the rights upon your payment of applicable fees, charges and expenses incurred by the depositary and taxes and/or other governmental charges. The Depositary shall not be obliged to make available to you a method to exercise such rights to subscribe for Class A ordinary shares (rather than ADSs).

U.S. securities laws may restrict transfers and cancellation of the ADSs represented by shares purchased upon exercise of rights. For example, you may not be able to trade these ADSs freely in the United States. In this case, the depositary may deliver restricted depositary shares that have the same terms as the ADSs described in this section except for changes needed to put the necessary restrictions in place.

There can be no assurance that you will be given the opportunity to exercise rights on the same terms and conditions as the holders of Class A ordinary shares or be able to exercise such rights.

**Other Distributions.** Subject to receipt of timely notice, as described in the deposit agreement, from us with the request to make any such distribution available to you, and provided the depositary has determined such distribution is lawful and reasonably practicable and feasible and in accordance with the terms of the deposit agreement, the depositary will distribute to you anything else we distribute on deposited securities by any means it may deem practicable, upon your payment of applicable fees, charges and expenses incurred by the depositary and taxes and/or other governmental charges. If any of the conditions above are not met, the depositary will endeavor to sell, or cause to be sold, what we distributed and distribute the net proceeds in the same way as it does with cash; or, if it is unable to sell such property, the depositary may dispose of such property in any way it deems reasonably practicable under the circumstances for nominal or no consideration, such that you may have no rights to or arising from such property.

The depositary is not responsible if it decides that it is unlawful or impractical to make a distribution available to any ADS holders. We have no obligation to register ADSs, shares, rights or other securities under the Securities Act. We also have no obligation to take any other action to permit the distribution of ADSs, shares, rights or anything else to ADS holders. This means that you may not receive the distributions we make on our shares or any value for them if we and/or the depositary determines that it is illegal or not practicable for us or the depositary to make them available to you.

## Deposit, Withdrawal and Cancellation

#### How are ADSs issued?

The depositary will deliver ADSs if you or your broker deposit Class A ordinary shares or evidence of rights to receive Class A ordinary shares with the custodian. Upon payment of its fees and expenses and of any taxes or charges, such as stamp taxes or stock transfer taxes or fees, the depositary will register the appropriate number of ADSs in the names you request and will deliver the ADSs to or upon the order of the person or persons entitled thereto.

Except for Class A ordinary shares deposited by us in connection with this offering, no shares will be accepted for deposit during a period of 180 days after the date of this prospectus. The 180 day lock-up period is subject to adjustment under certain circumstances as described in the section entitled "Shares Eligible for Future Sales—Lock-up Agreements."

#### How do ADS holders cancel an American Depositary Share?

You may turn in your ADSs at the depositary's corporate trust office or by providing appropriate instructions to your broker. Upon payment of its fees and expenses and of any taxes or charges, such as stamp taxes or stock transfer taxes or fees, the depositary will deliver the Class A ordinary shares and any other deposited securities underlying the ADSs to you or a person you designate at the office of the

custodian. Or, at your request, risk and expense, the depositary will deliver the deposited securities at its corporate trust office, to the extent permitted by law.

#### How do ADS holders interchange between Certificated ADSs and Uncertificated ADSs?

You may surrender your ADR to the depositary for the purpose of exchanging your ADR for uncertificated ADSs. The depositary will cancel that ADR and will send you a statement confirming that you are the owner of uncertificated ADSs. Alternatively, upon receipt by the depositary of a proper instruction from a holder of uncertificated ADSs requesting the exchange of uncertificated ADSs for certificated ADSs, the depositary will execute and deliver to you an ADR evidencing those ADSs.

#### Voting Rights

## How do you vote?

You may instruct the depositary to vote the Class A ordinary shares or other deposited securities underlying your ADSs at any meeting at which you are entitled to vote pursuant to any applicable law, the provisions of our memorandum and articles of association, and the provisions of or governing the deposited securities. *Otherwise, you could exercise your right to vote directly if you withdraw the Class A ordinary shares. However, you may not know about the meeting sufficiently enough in advance to withdraw the Class A ordinary shares.* 

If we ask for your instructions and upon timely notice from us by regular, ordinary mail delivery, or by electronic transmission, as described in the deposit agreement, the depositary will notify you of the upcoming meeting at which you are entitled to vote pursuant to any applicable law, the provisions of our memorandum and articles of association, and the provisions of or governing the deposited securities, and arrange to deliver our voting materials to you. The materials will include or reproduce (a) such notice of meeting or solicitation of consents or proxies; (b) a statement that the ADS holders at the close of business on the ADS record date will be entitled, subject to any applicable law, the provisions of our memorandum and articles of association, and the provisions of or governing the deposited securities, to instruct the depositary as to the exercise of the voting rights, if any, pertaining to the Class A ordinary shares or other deposited securities represented by usch holder's ADS; and (c) a brief statement as to the manner in which such instructions may be given or deemed given in accordance with the second to last sentence of this paragraph if no instruction is received, to the depositary to give a discretionary proxy to a person designated by us. Voting instructions may be given only in respect of a number of ADSs representing an integral number of Class A ordinary shares or other deposited securities. For instructions to be valid, the depositary must receive them in writing on or before the date specified. The depositary will roy, as far as practical, subject to applicable law and the provisions of our memorandum and articles of association, to vote or to have its agents vote the Class A ordinary shares or other deposited securities (in person or by proxy) as you instruct. The depositary will only vote or attempt to vote as you instruct. If we timely requested the depositary to solicit your instructions but no instructions are received by the depositary from an owner with respect to any of the

We cannot assure you that you will receive the voting materials in time to ensure that you can instruct the depositary to vote the Class A ordinary shares underlying your ADSs. In addition, there can be no assurance that ADS holders and beneficial owners generally, or any holder or beneficial owner in

particular, will be given the opportunity to vote or cause the custodian to vote on the same terms and conditions as the holders of our Class A ordinary shares.

The depositary and its agents are not responsible for failing to carry out voting instructions or for the manner of carrying out voting instructions. This means that you may not be able to exercise your right to vote and you may have no recourse if the Class A ordinary shares underlying your ADSs are not voted as you requested.

In order to give you a reasonable opportunity to instruct the depositary as to the exercise of voting rights relating to deposited securities, if we request the depositary to act, we will give the depositary notice of any such meeting and details concerning the matters to be voted at least 30 business days in advance of the meeting date.

#### **Compliance with Regulations**

## Information Requests

Each ADS holder and beneficial owner shall (a) provide such information as we or the depositary may request pursuant to law, including, without limitation, relevant Cayman Islands law, any applicable law of the United States of America, our memorandum and articles of association, any resolutions of our Board of Directors adopted pursuant to such memorandum and articles of association, the requirements of any markets or exchanges upon which the Class A ordinary shares, ADSs or ADRs are listed or traded, or to any requirements of any electronic book-entry system by which the ADSs or ADRs may be transferred, regarding the capacity in which they own or owned ADRs, the identity of any other persons then or previously interested in such ADRs and the nature of such interest, and any other applicable matters, and (b) be bound by and subject to applicable provisions of the laws of Cayman Islands, our memorandum and articles of association, and the requirements of any markets or exchanges upon which the ADSs or Class A ordinary shares are listed or traded, or pursuant to any requirements of any electronic book-entry system by which the ADSs, ADRs or Class A ordinary shares may be transferred, to the same extent as if such ADS holder or beneficial owner held Class A ordinary shares directly, in each case irrespective of whether or not they are ADS holders or beneficial owners at the time such request is made.

### **Disclosure of Interests**

Each ADS holder and beneficial owner shall comply with our requests pursuant to Cayman Islands law, the rules and requirements of the [New York Stock Exchange][NASDAQ Global Market] and any other stock exchange on which the Class A ordinary shares are, or will be, registered, traded or listed or our memorandum and articles of association, which requests are made to provide information, inter alia, as to the capacity in which such ADS holder or beneficial owner owns ADS and regarding the identity of any other person interested in such ADS and the nature of such interest and various other matters, whether or not they are ADS holders or beneficial owners at the time of such requests.

# Fees and Expenses

As an ADS holder, you will be required to pay the following service fees to the depositary bank and certain taxes and governmental charges (in addition to any applicable fees, expenses, taxes and other governmental charges payable on the deposited securities represented by any of your ADSs):

<ul> <li>Service</li> <li>To any person to which ADSs are issued or to any person to which a distribution is made in respect of ADS distributions pursuant to stock dividends or other free distributions of stock, bonus distributions, stock splits or other distributions (except where converted to cash)</li> </ul>	<u>Fees</u> Up to US\$0.05 per ADS issued
Cancellation of ADSs, including the case of termination of the deposit agreement	Up to US\$0.05 per ADS cancelled
Distribution of cash dividends	Up to US\$0.05 per ADS held
<ul> <li>Distribution of cash entitlements (other than cash dividends) and/or cash proceeds from the sale of rights, securities and other entitlements</li> </ul>	Up to US\$0.05 per ADS held
Distribution of ADSs pursuant to exercise of rights.	Up to US\$0.05 per ADS held
Distribution of securities other than ADSs or rights to purchase additional ADSs	Up to US\$0.05 per ADS held
Depositary services	Up to US\$0.05 per ADS held on the applicable record date(s) established by the depositary bank

As an ADS holder, you will also be responsible to pay certain fees and expenses incurred by the depositary bank and certain taxes and governmental charges (in addition to any applicable fees, expenses, taxes and other governmental charges payable on the deposited securities represented by any of your ADSs) such as:

- Fees for the transfer and registration of Class A ordinary shares charged by the registrar and transfer agent for the Class A ordinary shares in the Cayman Islands (i.e., upon deposit and withdrawal of Class A ordinary shares).
- Expenses incurred for converting foreign currency into U.S. dollars.
- Expenses for cable, telex and fax transmissions and for delivery of securities.
- Taxes and duties upon the transfer of securities, including any applicable stamp duties, any stock transfer charges or withholding taxes (i.e., when Class A ordinary shares are deposited or withdrawn from deposit).
- Fees and expenses incurred in connection with the delivery or servicing of Class A ordinary shares on deposit.
- Fees and expenses incurred in connection with complying with exchange control regulations and other regulatory requirements applicable to Class A ordinary shares, deposited securities, ADSs and ADRs.
- Any applicable fees and penalties thereon.

The depositary fees payable upon the issuance and cancellation of ADSs are typically paid to the depositary bank by the brokers (on behalf of their clients) receiving the newly issued ADSs from the depositary bank and by the brokers (on behalf of their clients) delivering the ADSs to the depositary bank for cancellation. The brokers in turn charge these fees to their clients. Depositary fees payable in connection with distributions of cash or securities to ADS holders and the depositary services fee are charged by the depositary bank to the holders of record of ADSs as of the applicable ADS record date.

The depositary fees payable for cash distributions are generally deducted from the cash being distributed or by selling a portion of distributable property to pay the fees. In the case of distributions other than cash (i.e., share dividends, rights), the depositary bank charges the applicable fee to the ADS record date holders concurrent with the distribution. In the case of ADSs registered in the name of the investor (whether certificated or uncertificated in direct registration), the depositary bank sends invoices to the applicable record date ADS holders. In the case of ADSs held in brokerage and custodian accounts (via DTC), the depositary bank generally collects its fees through the systems provided by DTC (whose nominee is the registered holder of the ADSs held in DTC) from the brokers and custodians holding ADSs in their DTC accounts. The brokers and custodians who hold their clients' ADSs in DTC accounts in turn charge their clients' accounts the amount of the fees paid to the depositary banks.

In the event of refusal to pay the depositary fees, the depositary bank may, under the terms of the deposit agreement, refuse the requested service until payment is received or may set off the amount of the depositary fees from any distribution to be made to the ADS holder.

The depositary may make payments to us or reimburse us for certain costs and expenses, by making available a portion of the ADS fees collected in respect of the ADR program or otherwise, upon such terms and conditions as we and the depositary bank agree from time to time.

#### **Payment of Taxes**

You will be responsible for any taxes or other governmental charges payable, or which become payable, on your ADSs or on the deposited securities represented by any of your ADSs. The depositary may refuse to register or transfer your ADSs or allow you to withdraw the deposited securities represented by your ADSs until such taxes or other charges are paid. It may apply payments owed to you or sell deposited securities represented by your ADSs to pay any taxes owed and you will remain liable for any deficiency. If the deposited securities, it will, if appropriate, reduce the number of ADSs to reflect the sale and pay to you any net proceeds, or send to you any property, remaining after it has paid the taxes. You agree to indemnify us, the depositary, the custodian and each of our and their respective agents, directors, employees and affiliates for, and hold each of them harmless from, any claims with respect to taxes (including applicable interest and penalties thereon) arising from any refund of taxes, reduced rate of withholding at source or other tax benefit obtained for you. Your obligations under this paragraph shall survive any transfer of ADRs, any surrender of ADRs and withdrawal of deposited securities or the termination of the deposit agreement.

#### **Reclassifications, Recapitalizations and Mergers**

If we: Change the nominal or par value of our Class A ordinary shares

Reclassify, split up or consolidate any of the deposited securities

Distribute securities on the Class A ordinary shares that are not distributed to you, or Recapitalize, reorganize, merge, liquidate, sell all or substantially all of our assets, or take any similar action

#### Amendment and Termination

#### How may the deposit agreement be amended?

<u>Then:</u> The cash, shares or other securities received by the depositary will become deposited securities.

Each ADS will automatically represent its equal share of the new deposited securities.

The depositary may distribute some or all of the cash, shares or other securities it received. It may also deliver new ADSs or ask you to surrender your outstanding ADRs in exchange for new ADRs identifying the new deposited securities.

We may agree with the depositary to amend the deposit agreement and the form of ADR without your consent for any reason. If an amendment adds or increases fees or charges, except for taxes and other governmental charges or expenses of the depositary for registration fees, facsimile costs, delivery charges or similar items, including expenses incurred in connection with foreign exchange control regulations and other charges specifically payable by ADS holders under the deposit agreement, or materially prejudices a substantial existing right of ADS holders, it will not become effective for outstanding ADSs until 30 days after the depositary notifies ADS holders of the amendment. *At the time an amendment becomes effective, you are considered, by continuing to hold your ADSs, to agree to the amendment and to be bound by the ADRs and the deposit agreement as amended.* If any new laws are adopted which would require the deposit agreement to be amended in order to comply therewith, we and the depositary may amend the deposit agreement in accordance with such laws and such amendment may become effective before notice thereof is given to ADS holders.

#### How may the deposit agreement be terminated?

The depositary will terminate the deposit agreement if we ask it to do so, in which case the depositary will give notice to you at least 90 days prior to termination. The depositary may also terminate the deposit agreement if the depositary has told us that it would like to resign, or if we have removed the depositary, and in either case we have not appointed a new depositary within 90 days. In either such case, the depositary must notify you at least 30 days before termination.

After termination, the depositary and its agents will do the following under the deposit agreement but nothing else: collect distributions on the deposited securities, sell rights and other property and deliver Class A ordinary shares and other deposited securities upon cancellation of ADSs after payment of any fees, charges, taxes or other governmental charges. Six months or more after the date of termination, the depositary may sell any remaining deposited securities by public or private sale. After that, the depositary will hold the money it received on the sale, as well as any other cash it is holding under the deposit agreement, for the *pro rata* benefit of the ADS holders that have not surrendered their ADSs. It will not invest the money and has no liability for interest. After such sale, the depositary's only obligations will be to account for the money and other cash. After termination, we shall be discharged from all obligations under the deposit agreement except for our obligations to the depositary thereunder.

# **Books of Depositary**

The depositary will maintain ADS holder records at its depositary office. You may inspect such records at such office during regular business hours but solely for the purpose of communicating with other holders in the interest of business matters relating to the Company, the ADRs and the deposit agreement.

The depositary will maintain facilities in the Borough of Manhattan, The City of New York to record and process the issuance, cancellation, combination, split-up and transfer of ADRs.

These facilities may be closed at any time or from time to time when such action is deemed necessary or advisable by the depositary in connection with the performance of its duties under the deposit agreement or at our reasonable written request.

## Limitations on Obligations and Liability

#### Limits on our Obligations and the Obligations of the Depositary and the Custodian; Limits on Liability to Holders of ADSs

The deposit agreement expressly limits our obligations and the obligations of the depositary and the custodian. It also limits our liability and the liability of the depositary. The depositary and the custodian:

- · are only obligated to take the actions specifically set forth in the deposit agreement without gross negligence or willful misconduct;
- are not liable if any of us or our respective controlling persons or agents are prevented or forbidden from, or subjected to any civil or criminal penalty or restraint on account of, or delayed in, doing or performing any act or thing required by the terms of the deposit agreement and any ADR, by reason of any provision of any present or future law or regulation of the United States or any state thereof, the Cayman Islands or any other country, or of any other governmental authority or regulatory authority or stock exchange, or on account of the possible criminal or civil penalties or restraint, or by reason of any provision, present or future, of our memorandum and articles of association or any provision of or governing any deposited securities, or by reason of any act of God or war or other circumstances beyond its control (including, without limitation, nationalization, expropriation, currency restrictions, work stoppage, strikes, civil unrest, revolutions, rebellions, explosions and computer failure);
- are not liable by reason of any exercise of, or failure to exercise, any discretion provided for in the deposit agreement or in our memorandum and articles of association or provisions
  of or governing deposited securities;
- are not liable for any action or inaction of the depositary, the custodian or us or their or our respective controlling persons or agents in reliance upon the advice of or information from legal counsel, any person presenting Class A ordinary shares for deposit or any other person believed by it in good faith to be competent to give such advice or information;
- are not liable for the inability of any holder of ADSs to benefit from any distribution on deposited securities that is not made available to holders of ADSs under the terms of the
  deposit agreement;
- · are not liable for any special, consequential, indirect or punitive damages for any breach of the terms of the deposit agreement, or otherwise;
- may rely upon any documents we believe in good faith to be genuine and to have been signed or presented by the proper party;
- disclaim any liability for any action or inaction or inaction of any of us or our respective controlling persons or agents in reliance upon the advice of or information from legal counsel, accountants, any person presenting Class A ordinary shares for deposit, holders and beneficial owners (or authorized

.

representatives) of ADSs, or any person believed in good faith to be competent to give such advice or information; and

disclaim any liability for inability of any holder to benefit from any distribution, offering, right or other benefit made available to holders of deposited securities but not made available to holders of ADS.

The depositary and any of its agents also disclaim any liability (i) for any failure to carry out any instructions to vote, the manner in which any vote is cast or the effect of any vote or failure to determine that any distribution or action may be lawful or reasonably practicable or for allowing any rights to lapse in accordance with the provisions of the deposit agreement, (ii) the failure or timeliness of any notice from us, the content of any information submitted to it by us for distribution to you or for any inaccuracy of any translation thereof, (iii) any investment risk associated with the acquisition of an interest in the deposited securities, the validity or worth of the deposited securities, the credit-worthiness of any third party, (iv) for any tax consequences that may result from ownership of ADSs, Class A ordinary shares or deposited securities, or (v) for any acts or omissions made by a successor depositary whether in connection with a previous act or omission of the depositary performed its obligations without gross negligence or willful misconduct while it acted as depositary.

#### Jurisdiction and Arbitration

The laws of the State of New York govern the deposit agreement and the ADSs and we have agreed with the depositary that the federal or state courts in the City of New York shall have exclusive jurisdiction to hear and determine any dispute arising from or in connection with the deposit agreement and that the depositary will have the right to refer any claim or dispute arising from the relationship created by the deposit agreement to arbitration in accordance with the Commercial Arbitration Rules of the American Arbitration Association.

In addition, the deposit agreement provides that each party to the deposit agreement (including each holder, beneficial owner and holder of interests in the ADRs) irrevocably waives, to the fullest extent permitted by applicable law, any right it may have to a trial by jury in any lawsuit or proceeding against the depositary or our company related to our shares, the ADSs or the deposit agreement.

#### **Requirements for Depositary Actions**

Before the depositary will issue, deliver or register a transfer of an ADS, split-up, subdivide or combine ADSs, make a distribution on an ADS, or permit withdrawal of Class A ordinary shares, the depositary may require:

- payment of stock transfer or other taxes or other governmental charges and transfer or registration fees charged by third parties for the transfer of any Class A ordinary shares or other deposited securities and payment of the applicable fees, expenses and charges of the depositary;
- satisfactory proof of the identity and genuineness of any signature or any other matters contemplated in the deposit agreement; and
- compliance with (A) any laws or governmental regulations relating to the execution and delivery of ADRs or ADSs or to the withdrawal or delivery of deposited securities and (B) such reasonable regulations and procedures as the depositary may establish, from time to time, consistent with the deposit agreement and applicable laws, including presentation of transfer documents.

The depositary may refuse to issue and deliver ADSs or register transfers of ADSs generally when the register of the depositary or our transfer books are closed or at any time if the depositary or we determine that it is necessary or advisable to do so.

## Your Right to Receive the Shares Underlying Your ADSs

You have the right to cancel your ADSs and withdraw the underlying Class A ordinary shares at any time except:

- when temporary delays arise because: (1) the depositary has closed its transfer books or we have closed our transfer books; (2) the transfer of Class A ordinary shares is blocked to permit voting at a shareholders' meeting; or (3) we are paying a dividend on our Class A ordinary shares;
- when you owe money to pay fees, taxes and similar charges;
- when it is necessary to prohibit withdrawals in order to comply with any laws or governmental regulations that apply to ADSs or to the withdrawal of Class A ordinary shares or other deposited securities, or
- other circumstances specifically contemplated by Section I.A.(I) of the General Instructions to Form F-6 (as such General Instructions may be amended from time to time); or
- · for any other reason if the depositary or we determine, in good faith, that it is necessary or advisable to prohibit withdrawals.

The depositary shall not knowingly accept for deposit under the deposit agreement any Class A ordinary shares or other deposited securities required to be registered under the provisions of the Securities Act, unless a registration statement is in effect as to such Class A ordinary shares.

This right of withdrawal may not be limited by any other provision of the deposit agreement.

## **Direct Registration System**

In the deposit agreement, all parties to the deposit agreement acknowledge that the DRS and Profile Modification System, or Profile, will apply to uncertificated ADSs upon acceptance thereof to DRS by DTC. DRS is the system administered by DTC pursuant to which the depositary may register the ownership of uncertificated ADSs, which ownership shall be evidenced by periodic statements issued by the depositary to the ADS holders entitled thereto. Profile is a required feature of DRS which allows a DTC participant, claiming to act on behalf of an ADS holder, to direct the depositary to register a transfer of those ADSs to DTC or its nominee and to deliver those ADSs to the DTC account of that DTC participant without receipt by the depositary of prior authorization from the ADS holder to register such transfer.

## SHARES ELIGIBLE FOR FUTURE SALE

Upon completion of this offering, we will have ADSs outstanding, representing approximately % of our outstanding ordinary shares, assuming the underwriters do not exercise their over-allotment option to purchase additional ADSs. All of the ADSs sold in this offering will be freely transferable by persons other than by our "affiliates" without restriction or further registration under the Securities Act. Sales of substantial amounts of our ADSs in the public market could adversely affect prevailing market prices of our ADSs. Prior to this offering, there has been no public market for our ordinary shares or the ADSs. We intend to apply to list the ADSs on the [New York Stock Exchange/ Nasdaq], but we cannot assure you that a regular trading market will develop in the ADSs. We do not expect that a trading market will develop for our ordinary shares not represented by the ADSs.

#### Lock-up Agreements

We have agreed, for a period of 180 days after the date of this prospectus, [not to offer, sell, contract to sell, pledge, grant any option to purchase, make any short sale, lend or otherwise dispose of, except in this offering, any of our ordinary shares or ADSs or securities that are substantially similar to our ordinary shares or ADSs, including but not limited to any options or warrants to purchase our ordinary shares, ADSs or any securities that are convertible into or exchangeable for, or that represent the right to receive, our ordinary shares, ADSs or any such substantially similar securities (other than pursuant to employee stock option plans existing on, or upon the conversion or exchange of convertible or exchangeable securities outstanding as of, the date such lock-up agreement was executed),] without the prior written consent of the representatives of the underwriters.

Furthermore, [each of our directors, executive officers and existing shareholders and certain option holders] have also entered into a similar lock-up agreement for a period of 180 days from the date of this prospectus, subject to certain exceptions, with respect to our ordinary shares, ADSs and securities that are substantially similar to our ordinary shares or ADSs. These parties collectively own [all] of our outstanding ordinary shares, without giving effect to this offering.

In addition, through a letter agreement, we will instruct , as depositary, not to accept any deposit of any ordinary shares or issue any ADSs for 180 days after the date of this prospectus unless we consent to such deposit or issuance, and we have agreed not to provide consent without the prior written consent of the representatives on behalf of the underwriters. The foregoing does not affect the right of ADS holders to cancel their ADSs and withdraw the underlying ordinary shares.

The restrictions described in the preceding paragraphs will be automatically extended under certain circumstances. See "Underwriting."

Other than this offering, we are not aware of any plans by any significant shareholders to dispose of significant numbers of our ADSs or ordinary shares. However, one or more existing shareholders or owners of securities convertible or exchangeable into or exercisable for our ADSs or ordinary shares may dispose of significant numbers of our ADSs or ordinary shares in the future. We cannot predict what effect, if any, future sales of our ADSs or ordinary shares, or the availability of ADSs or ordinary shares for future sale, will have on the trading price of our ADSs from time to time. Sales of substantial amounts of our ADSs or ordinary shares in the public market, or the perception that these sales could occur, could adversely affect the trading price of our ADSs.

#### Rule 144

All of our ordinary shares that will be outstanding upon the completion of this offering, other than those ordinary shares sold in this offering, are "restricted securities" as that term is defined in Rule 144 under the Securities Act and may be sold publicly in the United States only if they are subject to an effective registration statement under the Securities Act or pursuant to an exemption from the registration

requirement such as those provided by Rule 144 and Rule 701 promulgated under the Securities Act. In general, beginning 90 days after the date of this prospectus, a person (or persons whose shares are aggregated) who at the time of a sale is not, and has not been during the three months preceding the sale, an affiliate of ours and has beneficially owned our restricted securities for at least six months will be entitled to sell the restricted securities without registration under the Securities Act, subject only to the availability of current public information about us, and will be entitled to sell restricted securities for at least one year without restriction. Persons who are our affiliates and have beneficially owned our restricted securities for at least six months may sell a number of restricted securities within any three-month period that does not exceed the greater of the following:

- 1% of the then outstanding ordinary shares of the same class, in the form of ADSs or otherwise, which immediately after this offering will equal ordinary shares, assuming the underwriters do not exercise their over-allotment option; or
- the average weekly trading volume of our ordinary shares of the same class, in the form of ADSs or otherwise, during the four calendar weeks preceding the date on which notice of the sale is filed with the SEC.

Sales by our affiliates under Rule 144 are also subject to certain requirements relating to manner of sale, notice and the availability of current public information about us.

## Rule 701

In general, under Rule 701 of the Securities Act as currently in effect, each of our employees, consultants or advisors who purchases our ordinary shares from us in connection with a compensatory stock plan or other written agreement executed prior to the completion of this offering is eligible to resell those ordinary shares in reliance on Rule 144, but without compliance with some of the restrictions, including the holding period, contained in Rule 144. However, the Rule 701 shares would remain subject to lock-up arrangements and would only become eligible for sale when the lock-up period expires.

## TAXATION

The following summary of the material Cayman Islands, PRC and U.S. federal income tax consequences of an investment in our ADSs or ordinary shares is based upon laws and relevant interpretations thereof in effect as of the date of this registration statement, all of which are subject to change. This summary does not deal with all possible tax consequences relating to an investment in our ADSs or ordinary shares, such as the tax consequences under U.S. state and local tax laws or under the tax laws of jurisdictions other than the Cayman Islands, the People's Republic of China and the United States.

#### **Cayman Islands Taxation**

The Cayman Islands currently levies no taxes on individuals or corporations based upon profits, income, gains or appreciation and there is no taxation in the nature of inheritance tax or estate duty. There are no other taxes likely to be material to us levied by the government of the Cayman Islands except for stamp duties which may be applicable on instruments executed in, or, after execution, brought within the jurisdiction of the Cayman Islands. The Cayman Islands is not party to any double tax treaties that are applicable to any payments made to or by our company. There are no exchange control regulations or currency restrictions in the Cayman Islands.

Payments of dividends and capital in respect of our ordinary shares will not be subject to taxation in the Cayman Islands and no withholding will be required on the payment of a dividend or capital to any holder of our ordinary shares, nor will gains derived from the disposal of our ordinary shares or ADSs be subject to Cayman Islands income or corporation tax.

No stamp duty is payable in respect of the issue of our ordinary shares or on an instrument of transfer in respect of our ordinary shares.

#### **People's Republic of China Taxation**

Under the PRC Enterprise Income Tax Law and its implementation rules, an enterprise established outside of the PRC with a "de facto management body" within the PRC is considered a resident enterprise and will be subject to the enterprise income tax at the rate of 25% on its global income. The implementation rules define the term "de facto management body" as the body that exercises full and substantial control over and overall and substantial management of the business, productions, personnel, accounts and properties of an enterprise. In April 2009, the State Administration of Taxation issued a circular, known as Circular 82, which provides certain specific criteria for determining whether the "de facto management body" of a PRC-controlled enterprise that is incorporated offshore is located in China. Although this circular only applies to offshore enterprises controlled by PRC enterprises or PRC enterprise groups, not those controlled by PRC individuals or foreigners, the criteria set forth in the circular may reflect the State Administration of Taxation's general position on how the "de facto management body" test should be applied in determining the tax resident status of all offshore enterprises. According to Circular 82, an offshore incorporated enterprise controlled by a PRC enterprise or a PRC enterprise group will be regarded as a PRC tax resident by virtue of having its "de facto management body" in China only if all of the following conditions are met: (i) the primary location where senior management is in the PRC; (ii) decisions relating to the enterprise's financial and human resource matters are made or are subject to approval by organizations or personnel in the PRC; (iii) the enterprise's primary assets, accounting books and records, company seals, and board and shareholder resolutions, are located or maintained in the PRC; (iii) a teast 50% of voting board members or securives habitually reside in the PRC.

We believe that Viomi Technology Co., Ltd is not a PRC resident enterprise for PRC tax purposes. Viomi Technology Co., Ltd is not controlled by a PRC enterprise or PRC enterprise group and we do not believe that Viomi Technology Co., Ltd meets all of the conditions above. Viomi Technology Co., Ltd is a

company incorporated outside the PRC. As a holding company, its key assets are its ownership interests in its subsidiaries, and its key assets are located, and its records (including the resolutions of its board of directors and the resolutions of its shareholders) are maintained, outside the PRC. For the same reasons, we believe our other entities outside of China are not PRC resident enterprises either. However, the tax resident status of an enterprise is subject to determination by the PRC tax authorities and uncertainties remain with respect to the interpretation of the term "de facto management body." There can be no assurance that the PRC government will ultimately take a view that is consistent with us.

If the PRC tax authorities determine that Viomi Technology Co., Ltd is a PRC resident enterprise for enterprise income tax purposes, we may be required to withhold a 10% withholding tax from dividends we pay to our shareholders that are non-resident enterprises, including the holders of our ADSs. In addition, non-resident enterprise shareholders (including our ADS holders) may be subject to a 10% PRC tax on gains realized on the sale or other disposition of ADSs or ordinary shares, if such income is treated as sourced from within the PRC. It is unclear whether our non-PRC individual shareholders (including our ADS holders) would be subject to any PRC tax on dividends or gains obtained by such non-PRC individual shareholders in the event we are determined to be a PRC resident enterprise. If any PRC tax were to apply to such dividends or gains, it would generally apply at a rate of 20% unless a reduced rate is available under an applicable tax treaty. It is also unclear whether non-PRC individual shareholders of Viomi Technology Co., Ltd would be able to claim the benefits of any tax treaties between their country of tax residence and the PRC in the event that Viomi Technology Co., Ltd is treated as a PRC resident enterprise.

Provided that our Cayman Islands holding company, Viomi Technology Co., Ltd, is not deemed to be a PRC resident enterprise, holders of our ADSs and ordinary shares who are not PRC residents will not be subject to PRC income tax on dividends distributed by us or gains realized from the sale or other disposition of our shares or ADSs. However, under SAT Public Notice 7 and SAT Public Notice 37, where a non-resident enterprise conducts an "indirect transfer" by transferring taxable assets, including, in particular, equity interests in a PRC resident enterprise, indirectly by disposing of the equity interests of an overseas holding company, the non-resident enterprise, being the transferor, or the transferee or the PRC entity which directly owned such taxable assets may report to the relevant tax authority such indirect transfer. Using a "substance over form" principle, the PRC tax authority may disregard the existence of the overseas holding company if it lacks a reasonable commercial purpose and was established for the purpose of reducing, avoiding or deferring PRC tax. As a result, gains derived from such indirect transfer may be subject to PRC enterprise income tax, and the transfere or other person who is obligated to pay for the transfer is obligated to withhold the applicable taxes, currently at a rate of 10% for the transfer of equity interests in a PRC resident enterprise. We and our non-PRC resident investors may be at risk of being required to file a return and being taxed under SAT Public Notice 7, and SAT Public Notice 7, and SAT Public Notice 7, or to establish that we should not be taxed under these circulars. See "Risk Factors—Risks Related to Doing Business in China—We face uncertainty with respect to indirect transfers of equity interests in PRC resident enterprises by their non-PRC holding companies."

#### **United States Federal Income Tax Considerations**

The following discussion is a summary of U.S. federal income tax considerations generally applicable to the ownership and disposition of our ADSs or ordinary shares by a U.S. Holder (as defined below) that acquires our ADSs in this offering and holds our ADSs or ordinary shares as "capital assets" (generally, property held for investment) under the U.S. Internal Revenues Code of 1986, as amended, or the Code. This discussion is based upon existing U.S. federal tax law, which is subject to differing interpretations or change, possibly with retroactive effect. No ruling has been sought from the Internal Revenues Service, or the IRS, with respect to any U.S. federal income tax consequences described below, and there can be no assurance that the IRS or a court will not take a contrary position. This discussion, moreover, does not

address the U.S. federal estate, gift, and alternative minimum tax considerations, the 3.8% Medicare tax on certain net investment income, or any state, local and non-U.S. tax considerations, relating to the ownership or disposition of our ADSs or ordinary shares (other than the discussion below relating to certain withholding rules and the U.S.-PRC income tax treaty (the "Treaty")). The following summary does not address all aspects of U.S. federal income taxation that may be important to particular investors in light of their individual circumstances or to persons in special tax situations such as:

- banks and other financial institutions;
- insurance companies;
- pension plans;
- cooperatives;
- regulated investment companies;
- real estate investment trusts;
- broker-dealers;
- traders that elect to use a mark-to-market method of accounting;
- certain former U.S. citizens or long-term residents;
- tax-exempt entities (including private foundations);
- persons liable for alternative minimum tax;
- holders who acquire their ADSs or ordinary shares pursuant to any employee share option or otherwise as compensation;
- investors that will hold their ADSs or ordinary shares as part of a straddle, hedge, conversion, constructive sale or other integrated transaction for U.S. federal income tax purposes;
- investors that have a functional currency other than the U.S. dollar;
- persons that actually or constructively own 10% or more of our stock (by vote or value);
- persons required to accelerate the recognition of any item of gross income with respect to their ADSs or ordinary shares as a result of such income being recognized on an applicable financial statement; or
- partnerships or other entities taxable as partnerships for U.S. federal income tax purposes, or persons holding ADSs or ordinary shares through such entities.

all of whom may be subject to tax rules that differ significantly from those discussed below.

Each U.S. Holder is urged to consult its tax advisor regarding the application of U.S. federal taxation to its particular circumstances, and the state, local, non-U.S. and other tax considerations of the ownership and disposition of our ADSs or ordinary shares.

### General

For purposes of this discussion, a "U.S. Holder" is a beneficial owner of our ADSs or ordinary shares that is, for U.S. federal income tax purposes:

- an individual who is a citizen or resident of the United States;
- a corporation (or other entity treated as a corporation for U.S. federal income tax purposes) created in, or organized under the law of the United States or any state thereof or the District of Columbia;



- an estate the income of which is includible in gross income for U.S. federal income tax purposes regardless of its source; or
- a trust (A) the administration of which is subject to the primary supervision of a U.S. court and which has one or more U.S. persons who have the authority to control all substantial decisions of the trust or (B) that has otherwise validly elected to be treated as a U.S. person under the Code.

If a partnership (or other entity treated as a partnership for U.S. federal income tax purposes) is a beneficial owner of our ADSs or ordinary shares, the tax treatment of a partner in the partnership will generally depend upon the status of the partner and the activities of the partnership. Partnerships holding our ADSs or ordinary shares and their partners are urged to consult their tax advisors regarding an investment in our ADSs or ordinary shares.

For U.S. federal income tax purposes, a U.S. Holder of ADSs will generally be treated as the beneficial owner of the underlying shares represented by the ADSs. The remainder of this discussion assumes that a U.S. Holder of our ADSs will be treated in this manner. Accordingly, deposits or withdrawals of ordinary shares for ADSs will generally not be subject to U.S. federal income tax.

## Passive foreign investment company considerations

A non-U.S. corporation, such as our company, will be classified as a PFIC, for U.S. federal income tax purposes for any taxable year, if either (i) 75% or more of its gross income for such year consists of certain types of "passive" income or (ii) 50% or more of the value of its assets (determined on the basis of a quarterly average) during such year is attributable to assets that produce or are held for the production of passive income (the "asset test"). For this purpose, cash and assets readily convertible into cash are categorized as passive assets and the company's goodwill and other unbooked intangibles are taken into account. Passive income generally includes, among other things, dividends, interest, rents, royalties, and gains from the disposition of passive assets. We will be treated as owning a proportionate share of the assets and earning a proportionate share of the income of any other corporation in which we own, directly or indirectly, more than 25% (by value) of the stock.

Although the law in this regard is not entirely clear, we treat our consolidated VIEs as being owned by us for U.S. federal income tax purposes because we control its management decisions and are entitled to substantially all of the economic benefits associated with it. As a result, we consolidate its results of operations in our consolidated U.S. GAAP financial statements. If it were determined, however, that we are not the owner of the consolidated VIEs for U.S. federal income tax purposes, we may be treated as a PFIC for the current taxable year and any subsequent taxable year.

Assuming that we are the owner of the VIE for U.S. federal income tax purposes, and based upon our current and projected income and assets, including the proceeds from this offering, and projections as to the value of our assets, we do not expect to be a PFIC for the current taxable year or the foreseeable future. However, no assurance can be given in this regard because the determination of whether we will be or become a PFIC is a factual determination made annually that will depend, in part, upon the composition of our income and assets. Fluctuations in the market price of our ADSs may cause us to be classified as a PFIC for the current or future taxable years because the value of our assets for purposes of the asset test, including the value of our goodwill and unbooked intangibles, may be determined by reference to the market price of our ADSs from time to time (which may be volatile). If our market capitalization subsequently declines, we may be or become classified as a PFIC for the current taxable years. Furthermore, the composition of our income and assets may also be affected by how, and how quickly, we use our liquid assets and the cash raised in this offering. Under circumstances in which our net revenues from activities that produce passive income significantly increases relative to our net revenues from activities that produce non-passive income, or in which we determine not to deploy significant amounts of cash for active purposes, our risk of becoming classified as a PFIC may substantially increase.

If we are classified as a PFIC for any year during which a U.S. Holder holds our ADSs or ordinary shares, the PFIC rules discussed below under "—Passive Foreign Investment Company Rules" generally will apply to such U.S. Holder for such taxable year, and unless the U.S. Holder makes certain elections, will apply in future years even if we cease to be a PFIC.

The discussion below under "—Dividends" and "—Sale or Other Disposition" is written on the basis that we will not be or become classified as a PFIC for U.S. federal income tax purposes. The U.S. federal income tax rules that apply generally if we are treated as a PFIC are discussed below under "—Passive Foreign Investment Company Rules."

## Dividends

Any cash distributions paid on our ADSs or ordinary shares (including the amount of any PRC tax withheld) out of our current or accumulated earnings and profits, as determined under U.S. federal income tax principles, will generally be includible in the gross income of a U.S. Holder as dividend income on the day actually or constructively received by the U.S. Holder, in the case of ordinary shares, or by the depositary, in the case of ADSs. Because we do not intend to determine our earnings and profits on the basis of U.S. federal income tax principles, any distribution we pay will generally be treated as a "dividend" for U.S. federal income tax purposes. Dividends received on our ADSs or ordinary shares will not be eligible for the dividends received deduction allowed to corporations in respect of dividends received from U.S. corporations.

Individuals and other non-corporate U.S. Holders will be subject to tax on any such dividends at the lower capital gain tax rate applicable to "qualified dividend income," provided that certain conditions are satisfied, including that (1) our ADSs or ordinary shares on which the dividends are paid are readily tradable on an established securities market in the United States, or, in the event that we are deemed to be a PRC resident enterprise under the PRC tax law, we are eligible for the benefit of the Treaty, (2) we are neither a PFIC nor treated as such with respect to a U.S. Holder (as discussed below) for the taxable year in which the dividend is paid and the preceding taxable year, and (3) certain holding period requirements are met. We intend to list the ADSs on the [Nasdaq/New York Stock Exchange]. Provided the listing is approved, we believe that the ADSs will be readily tradable on an established securities market in the United States and that we will be a qualified foreign corporation with respect to dividends paid on the ADSs. There can be no assurance that our ADSs will continue to be considered readily tradable on an established securities market in later years. Since we do not expect that our ordinary shares will be listed on established securities markets, we do not believe that dividends that we pay on our ordinary shares that are not backed by ADSs currently meet the conditions required for the reduced tax rate. U.S. Holders are urged to consult their tax advisors regarding the availability of the lower rate for dividends paid with respect to our ADSs or ordinary shares.

In the event that we are deemed to be a PRC resident enterprise under the PRC Enterprise Income Tax Law (see "Taxation—People's Republic of China Taxation"), we may be eligible for the benefits of the Treaty. If we are eligible for such benefits, dividends we pay on our ordinary shares, regardless of whether such shares are represented by the ADSs, and regardless of whether our ADSs are readily tradable on an established securities market in the United States, would be eligible for the reduced rates of taxation described in the preceding paragraph.

For U.S. foreign tax credit purposes, dividends paid on our ADSs or ordinary shares generally will be treated as income from foreign sources and generally will constitute passive category income. If PRC withholding taxes apply to dividends paid to a U.S. Holder with respect to our ADSs or ordinary shares, such U.S. Holder may be able to obtain a reduced rate of PRC withholding taxes under the Treaty if certain requirements are met. In addition, subject to certain conditions and limitations, PRC withholding taxes on dividends that are non-refundable under the Treaty may be treated as foreign taxes eligible for credit against a U.S. Holder's U.S. federal income tax liability. A U.S. Holder who does not elect to claim a

foreign tax credit for foreign tax withheld may instead claim a deduction for U.S. federal income tax purposes, in respect of such withholding, but only for a year in which such holder elects to do so for all creditable foreign income taxes. The rules governing the foreign tax credit are complex, and U.S. Holders are urged to consult their tax advisors regarding the availability of the foreign tax credit under their particular circumstances.

#### Sale or other disposition

A U.S. Holder will generally recognize gain or loss upon the sale or other disposition of ADSs or ordinary shares in an amount equal to the difference between the amount realized upon the disposition and the holder's adjusted tax basis in such ADSs or ordinary shares. The gain or loss will generally be capital gain or loss. Individuals and other non-corporate U.S. Holders who have held the ADSs or ordinary shares for more than one year will generally be eligible for reduced tax rates. The deductibility of a capital loss may be subject to limitations. Any such gain or loss that the U.S. Holder recognizes will generally be treated as U.S. source income or loss for foreign tax credit limitation purposes, which will generally limit the availability of foreign tax credits. However, in the event we are deemed to be a PRC resident enterprise under the PRC Enterprise Income Tax Law, we may be eligible for the benefits of the Treaty. In such event, if PRC tax were to be imposed on any gain from the disposition of the ADSs or ordinary shares, a U.S. Holder that is eligible for the benefits of the Treaty unay not be able to use the foreign tax credit rising from any PRC tax imposed on the disposition of the ADSs or ordinary shares unless such credit can be applied (subject to applicable limitations) against U.S. federal income tax due on other income derived from foreign sources in the same income category (generally, the passive category). U.S. Holders are urged to consult their tax advisors regarding the creditability of any PRC tax.

## Passive Foreign Investment Company rules

If we are classified as a PFIC for any taxable year during which a U.S. Holder holds our ADSs or ordinary shares, and unless the U.S. Holder makes a mark-to-market election (as described below), the U.S. Holder will generally be subject to special tax rules on (i) any excess distribution that we make to the U.S. Holder (which generally means any distribution paid during a taxable year to a U.S. Holder that is greater than 125% of the average annual distributions paid in the three preceding taxable years or, if shorter, the U.S. Holder's holding period for the ADSs or ordinary shares), and (ii) any gain realized on the sale or other disposition including, under certain circumstances, a pledge, of ADSs or ordinary shares. Under the PFIC rules:

- the excess distribution or gain will be allocated ratably over the U.S. Holder's holding period for the ADSs or ordinary shares;
- the amount allocated to the current taxable year and any taxable years in the U.S. Holder's holding period prior to the first taxable year in which we are classified as a PFIC (each, a "pre-PFIC year"), will be taxable as ordinary income; and
- the amount allocated to each prior taxable year, other than a pre-PFIC year, will be subject to tax at the highest tax rate in effect for individuals or corporations, as appropriate, for that
  year, increased by an additional tax equal to the interest charge on the resulting tax deemed deferred with respect to each such taxable year.

If we are a PFIC for any taxable year during which a U.S. Holder holds our ADSs or ordinary shares and any of our subsidiaries, our VIEs or any of the subsidiaries of our VIEs is also a PFIC, such U.S. Holder would be treated as owning a proportionate amount (by value) of the shares of the lower-tier PFIC for purposes of the application of these rules. U.S. Holders are urged to consult their tax advisors

regarding the application of the PFIC rules to any of our subsidiaries, our VIEs or any of the subsidiaries of our VIEs.

As an alternative to the foregoing rules, a U.S. Holder of "marketable stock" (as defined below) in a PFIC may make a mark-to-market election with respect to such stock. If a U.S. Holder makes this election with respect to our ADSs, the holder will generally (i) include as ordinary income for each taxable year that we are a PFIC the excess, if any, of the fair market value of the ADSs held at the end of the taxable year over the adjusted tax basis of such ADSs and (ii) deduct as an ordinary loss the excess, if any, of the adjusted tax basis of the ADSs over the fair market value of such ADSs held at the end of the taxable year, but such deduction will only be allowed to the extent of the amount previously included in income as a result of the mark-to-market election. The U.S. Holder's adjusted tax basis in the ADSs would be adjusted to reflect any income or loss resulting from the mark-to-market election. If a U.S. Holder makes a mark-to-market election in respect of our ADSs and we cease to be classified as a PFIC, such U.S. Holder will not be required to take into account the gain or loss described above during any period that we are not classified as a PFIC. If a U.S. Holder makes a mark-to-market election, any gain such U.S. Holder recognizes upon the sale or other disposition of our ADSs in a year when we are a PFIC will be treated as ordinary income and any loss will be treated as ordinary loss, but such loss will only be treated as ordinary loss to the extent of the net amount previously included in income as a result of the mark-to-market election.

The mark-to-market election is available only for "marketable stock," which is stock that is traded in other than de minimis quantities on at least 15 days during each calendar quarter ("regularly traded") on a qualified exchange or other market, as defined in applicable United States Treasury regulations (although a lower threshold applies for the quarter in which the initial public offering occurs). Our ADSs, but not our ordinary shares, will be treated as marketable stock upon their listing on the [New York Stock Exchange/ Nasdaq]. We anticipate that our ADSs should qualify as being regularly traded, but no assurances may be given in this regard.

Because a mark-to-market election cannot be made for any lower-tier PFICs that we may own, a U.S. Holder may continue to be subject to the PFIC rules with respect to such U.S. Holder's indirect interest in any investments held by us that are treated as an equity interest in a PFIC for U.S. federal income tax purposes.

We do not intend to provide information necessary for U.S. Holders to make qualified electing fund elections which, if available, would result in tax treatment different from (and generally less adverse than) the general tax treatment for PFICs described above.

If a U.S. Holder owns our ADSs or ordinary shares during any taxable year that we are a PFIC, the holder must generally file an annual IRS Form 8621. You should consult your tax advisor regarding the U.S. federal income tax consequences of owning and disposing of our ADSs or ordinary shares if we are or become a PFIC.

## UNDERWRITING

We[, the selling shareholders] and the underwriters named below have entered into an underwriting agreement with respect to the ADSs being offered. Under the terms and subject to the conditions contained in the underwriting agreement, each underwriter has severally agreed to purchase the number of ADSs indicated in the following table. Morgan Stanley & Co. International plc and China International Capital Corporation Hong Kong Securities Limited are acting as joint bookrunners of this offering and as the representatives of the underwriters.

<u>Underwriters</u>	Number of ADSs
Morgan Stanley & Co. International plc	
China International Capital Corporation Hong Kong Securities Limited	
Total:	

The underwriters are offering the ADSs subject to their acceptance of the ADSs from us [and the selling shareholders] and subject to prior sale. The underwriting agreement provides that the obligations of the several underwriters to pay for and accept delivery of the ADSs offered by this prospectus are subject to the approval of certain legal matters by their counsel and to certain other conditions. The underwriters are obligated, severally and not jointly, to take and pay for all of the ADSs offered by this prospectus if any such ADSs are taken, other than the ADSs covered by the underwriters' option to purchase additional ADSs described below. The underwriting agreement also provides that if an underwriter defaults, the purchase commitments of non-defaulting underwriters may be increased or the offering may be terminated.

The underwriters initially propose to offer part of the ADSs directly to the public at the public offering price listed on the cover page of this prospectus and part of the ADSs to certain dealers at per ADS from the initial public offering price. After the initial offering of the ADSs, the offering price and other selling terms may from time to time be varied by the underwriters.

Certain of the underwriters are expected to make offers and sales both inside and outside the United States through their respective selling agents. Any offers or sales in the United States will be conducted by broker-dealers registered with the SEC. Morgan Stanley & Co. International plc will offer ADSs in the United States through its registered broker-dealer affiliate in the United States, Morgan Stanley & Co. LLC. China International Capital Corporation Hong Kong Securities Limited is not a broker-dealer registered with the SEC. Therefore, to the extent China International Capital Corporation Hong Kong Securities Limited intends to make any offers or sales of ADSs in the United States, it will do so only through one or more SEC-registered broker-dealer affiliates in compliance with the applicable securities laws and regulations.

The address of Morgan Stanley & Co. International plc is 25 Cabot Square, Canary Wharf, London E14 4QA, United Kingdom. The address of China International Capital Corporation Hong Kong Securities Limited is 29th Floor, One International Finance Center, 1 Harbour View Street, Central, Hong Kong.

## **Option to Purchase Additional ADSs**

We [and the selling shareholders] have granted to the underwriters an option, exercisable for 30 days from the date of this prospectus, to purchase up to an aggregate of additional ADSs from us [and the selling shareholders] at the public offering price listed on the cover page of this prospectus, less underwriters discounts and commissions. To the extent the option is exercised, each underwriter will

1	٥	1
Ŧ	9	+

become severally obligated, subject to certain conditions, to purchase additional ADSs approximately proportionate to each underwriter's initial amount reflected in the table above.

#### **Commissions and Expenses**

Total underwriting discounts and commissions to be paid to the underwriters represent discounts and commissions to be paid to the underwriters by us [and the selling shareholders] and proceeds before expenses to us [and the selling shareholders]. Such amounts are shown assuming both no exercise and full exercise of the underwriters' option to purchase additional ADSs.

		Total		
	Per ADS	No Exercise	Full Exercise	
Public offering price	US\$	US\$	US\$	
Underwriting discounts and commissions to be paid by us	US\$	US\$	US\$	
Proceeds, before expenses, to us	US\$	US\$	US\$	
[Underwriting discounts and commissions to be paid by the selling shareholders]	US\$	US\$	US\$	
[Proceeds, before expenses, to the selling shareholders]	US\$	US\$	US\$	

The underwriters have agreed to reimburse us for a certain portion of our expenses in connection with our initial public offering.

The estimated offering expenses payable by us, exclusive of the underwriting discounts and commissions, are approximately US\$ million, which includes legal, accounting, and printing costs and various other fees associated with the registration of our ordinary shares and ADSs.

# Lock-Up Agreements

[We, our directors and executive officers, our existing shareholders [and certain option holders] have agreed with the underwriters to certain lock-up restrictions in respect of our ordinary shares, ADSs or securities that are substantially similar to our ordinary shares or ADSs during the period ending 180 days after the date of this prospectus, subject to certain exceptions. Immediately after the completion of this offering, a total of ordinary shares (representing approximately % of our ordinary shares then issued and outstanding) will be subject to the lock-up agreements or other restrictions on transfer. See "Shares Eligible for Future Sale."]

The representatives, in their sole discretion, may release our ordinary shares and ADSs and other securities subject to the lock-up agreements described above in whole or in part at any time.

#### [New York Stock Exchange/Nasdaq] Listing

We are applying to list our ADSs on the [New York Stock Exchange/Nasdaq] under the symbol "VIOT."

#### Stabilization, Short Positions and Penalty Bids

In connection with the offering, the underwriters may purchase and sell ADSs in the open market. These transactions may include short sales in accordance with Regulation M under the Exchange Act, stabilizing transactions and purchases to cover positions created by short sales. Short sales involve the sale by the underwriters of a greater number of ADSs than they are required to purchase in the offering. "Covered" short sales are sales made in an amount not greater than the underwriters' option to purchase

additional ADSs in the offering. The underwriters may close out any covered short position by either exercising their option to purchase additional ADSs or purchasing ADSs in the open market. In determining the source of ADSs to close out the covered short position, the underwriters will consider, among other things, the price of ADSs available for purchase in the open market as compared to the price at which they may purchase additional ADSs pursuant to the option granted to them. "Naked" short sales are any sales in excess of such option. The underwriters must close out any naked short position by purchasing ADSs in the open market. A naked short position is more likely to be created if the underwriters are concerned that there may be downward pressure on the price of the ADSs in the open market after pricing that could adversely affect investors who purchase in the offering. Stabilizing transactions consist of various bids for, or purchases of, ADSs made by the underwriters in the open market prior to the completion of the offering.

The underwriters may also impose a penalty bid. This occurs when a particular underwriter repays to the underwriters a portion of the underwriting discount received by it because the representatives have repurchased ADSs sold by, or for the account of, such underwriter in stabilizing or short covering transactions.

Purchases to cover a short position and stabilizing transactions, as well as other purchases by the underwriters for their own accounts, may have the effect of preventing or retarding a decline in the market price of the ADSs, and together with the imposition of the penalty bid, may stabilize, maintain or otherwise affect the market price of the ADSs. As a result, the price of the ADSs may be higher than the price that otherwise might exist in the open market. If these activities are commenced, they are required to be conducted in accordance with applicable laws and regulations, and they may be discontinued at any time. These transactions may be effected on the [New York Stock Exchange/Nasdaq], the over-the-counter market or otherwise.

### **Electronic Distribution**

A prospectus in electronic format will be made available on the websites maintained by one or more of the underwriters or one or more securities dealers. One or more of the underwriters may distribute prospectuses electronically. The underwriters may agree to allocate a number of ADSs for sale to their online brokerage account holders. ADSs to be sold pursuant to an Internet distribution will be allocated on the same basis as other allocations. In addition, ADSs may be sold by the underwriters to securities dealers who resell ADSs to online brokerage account holders.

## **Directed ADS Program**

At our request, the underwriters have reserved up to % of the ADSs being offered by this prospectus (assuming exercise in full by the underwriters of their option to purchase additional ADSs) for sale at the initial public offering price to certain of our directors, executive officers, employees, business associates and members of their families. The directed ADS program will be administered by . We do not know if these individuals will choose to purchase all or any portion of these reserved ADSs, but any purchases they do make will reduce the number of ADSs that are available to the general public. Any reserved ADSs that are not so purchased will be offered by the underwriters to the general public on the same terms as the other ADSs offered by this prospectus.

#### **Discretionary Sales**

The underwriters do not intend sales to discretionary accounts to exceed 5% of the total number of ADSs offered by them.

# Indemnification

We and the selling shareholders have agreed to indemnify the several underwriters against certain liabilities, including liabilities under the Securities Act.

#### Relationships

The underwriters and their respective affiliates are full service financial institutions engaged in various activities, which may include the sales and trading of securities, commercial and investment banking, advisory, investment management, investment research, principal investment, hedging, market making, financing, brokerage and other financial and non-financial activities and services. Certain of the underwriters and their respective affiliates may in the future perform a variety of such activities and services for us and for persons or entities with relationships with us for which they received or will receive customary fees, commissions and expenses.

In the ordinary course of their various business activities, the underwriters and their respective affiliates, directors, officers and employees may at any time purchase, sell or hold a broad array of investments, and actively trade securities, derivatives, loans, commodities, currencies, credit default swaps and other financial instruments for their own account and for the accounts of their customers. Such investment and trading activities may involve or relate to the assets, securities and/or instruments of us (directly, as collateral securing other obligations or otherwise) and/or persons and entities with relationships with us. The underwriters and their respective affiliates may also communicate independent investment recommendations, market color or trading ideas and/or publish or express independent research views in respect of such assets, securities or instruments. In addition, the underwriters and their respective affiliates may at any time hold, or recommend to clients that they should acquire, long and short positions in such assets, securities and instruments.

## Pricing of the Offering

Prior to this offering, there has been no public market for our ordinary shares or ADSs. The initial public offering price was determined by negotiations between us and the representatives of the underwriters. Among the factors considered in determining the initial public offering price of the ADSs, in addition to prevailing market conditions, were our historical performance, estimates of our business potential and earnings prospects, an assessment of our management and the consideration of the above factors in relation to market valuation of companies in related businesses.

#### Selling Restrictions

No action has been taken in any jurisdiction (except in the United States) that would permit a public offering of the ADSs, or the possession, circulation or distribution of this prospectus or any other material relating to us or the ADSs in any jurisdiction where action for that purpose is required. Accordingly, the ADSs may not be offered or sold, directly or indirectly, and neither this prospectus nor any other material or advertisements in connection with the ADSs may be distributed or published, in or from any country or jurisdiction except in compliance with any applicable laws, rules and regulations of any such country or jurisdiction.

## Australia. This prospectus:

- does not constitute a product disclosure document or a prospectus under Chapter 6D.2 of the Corporations Act 2001 (Cth) (the "Corporations Act");
- has not been, and will not be, lodged with the Australian Securities and Investments Commission ("ASIC"), as a disclosure document for the purposes of the Corporations Act and does not purport to include the information required of a disclosure document under Chapter 6D.2 of the Corporations Act;

- does not constitute or involve a recommendation to acquire, an offer or invitation for issue or sale, an offer or invitation to arrange the issue or sale, or an issue or sale, of interests to a
  "retail client" (as defined in section 761G of the Corporations Act and applicable regulations) in Australia; and
- may only be provided in Australia to select investors who are able to demonstrate that they fall within one or more of the categories of investors, or Exempt Investors, available under section 708 of the Corporations Act.

The ADSs may not be directly or indirectly offered for subscription or purchased or sold, and no invitations to subscribe for or buy the ADSs may be issued, and no draft or definitive offering memorandum, advertisement or other offering material relating to any ADSs may be distributed in Australia, except where disclosure to investors is not required under Chapter 6D of the Corporations Act or is otherwise in compliance with all applicable Australian laws and regulations. By submitting an application for the ADSs, you represent and warrant to us that you are an Exempt Investor.

As any offer of ADSs under this prospectus will be made without disclosure in Australia under Chapter 6D.2 of the Corporations Act, the offer of those securities for resale in Australia within 12 months may, under section 707 of the Corporations Act, require disclosure to investors under Chapter 6D.2 if none of the exemptions in section 708 applies to that resale. By applying for the ADSs you undertake to us that you will not, for a period of 12 months from the date of issue of the ADSs, offer, transfer, assign or otherwise alienate those securities to investors in Australia except in circumstances where disclosure to investors is not required under Chapter 6D.2 of the Corporations Act or where a compliant disclosure document is prepared and lodged with ASIC.

**Bermuda.** The ADSs may be offered or sold in Bermuda only in compliance with the provisions of the Investment Business Act of 2003 of Bermuda which regulates the sale of securities in Bermuda. Additionally, non-Bermudian persons (including companies) may not carry on or engage in any trade or business in Bermuda unless such persons are permitted to do so under applicable Bermuda legislation

British Virgin Islands. The ADSs are not being, and may not be offered to the public or to any person in the British Virgin Islands for purchase or subscription by us or on our behalf. The ADSs may be offered to companies incorporated under the BVI Business Companies Act, 2004 (British Virgin Islands) (each a BVI Company), but only where the offer will be made to, and received by, the relevant BVI Company entirely outside of the British Virgin Islands.

This prospectus has not been, and will not be, registered with the Financial Services Commission of the British Virgin Islands. No registered prospectus has been or will be prepared in respect of the ADSs for the purposes of the Securities and Investment Business Act, 2010, or SIBA or the Public Issuers Code of the British Virgin Islands.

The ADSs may be offered to persons located in the British Virgin Islands who are "qualified investors" for the purposes of SIBA. Qualified investors include (i) certain entities which are regulated by the Financial Services Commission in the British Virgin Islands, including banks, insurance companies, licensees under SIBA and public, professional and private mutual funds; (ii) a company, any securities of which are listed on a recognised exchange; and (iii) persons defined as "professional investors" under SIBA, which is any person (a) whose ordinary business involves, whether for that person's own account or the account of others, the acquisition or disposal of property of the same kind as the property, or a substantial part of our property; or (b) who has signed a declaration that he, whether individually or jointly with his spouse, has a net worth in excess of US\$1,000,000 and that he consents to being treated as a professional investor.

# Canada

#### Resale restrictions

The distribution of the ADSs in Canada is being made only in the provinces of Ontario, Quebec, Alberta and British Columbia on a private placement basis exempt from the requirement that we prepare and file a prospectus with the securities regulatory authorities in each province where trades of the ADSs are made. Any resale of the ADSs in Canada must be made under applicable securities laws which may vary depending on the relevant jurisdiction, and which may require resales to be made under available statutory exemptions or under a discretionary exemption granted by the applicable Canadian securities regulatory authority. Purchasers are advised to seek legal advice prior to any resale of the securities.

#### Representations of canadian purchasers

By purchasing ADSs in Canada and accepting delivery of a purchase confirmation, a purchaser is representing to us and the dealer from whom the purchase confirmation is received that:

- the purchaser is entitled under applicable provincial securities laws to purchase the ADSs without the benefit of a prospectus qualified under those securities laws as it is an "accredited investor" as defined under National Instrument 45-106—Prospectus Exemptions;
- the purchaser is a "permitted client" as defined in National Instrument 31-103—Registration Requirements, Exemptions and Ongoing Registrant Obligations;
- where required by law, the purchaser is purchasing as principal and not as agent; and
- the purchaser has reviewed the text above under Resale Restrictions.

## Conflicts of interest

Canadian purchasers are hereby notified that the underwriters are relying on the exemption set out in section 3A.3 or 3A.4, if applicable, of National Instrument 33-105—Underwriting Conflicts from having to provide certain conflict of interest disclosure in this prospectus.

#### Statutory rights of action

Securities legislation in certain provinces or territories of Canada may provide a purchaser with remedies for rescission or damages if the offering memorandum (including any amendment thereto) such as this prospectus contains a misrepresentation, provided that the remedies for rescission or damages are exercised by the purchaser within the time limit prescribed by the securities legislation of the purchaser's province or territory. The purchaser of these securities in Canada should refer to any applicable provisions of the securities legislation of the purchaser's province or territory for particulars of these rights or consult with a legal advisor.

## Enforcement of legal rights

All of our directors and officers as well as the experts named herein may be located outside of Canada and, as a result, it may not be possible for Canadian purchasers to effect service of process within Canada upon us or those persons. All or a substantial portion of our assets and the assets of those persons may be located outside of Canada and, as a result, it may not be possible to satisfy a judgment against us or those persons in Canada or to enforce a judgment obtained in Canadian courts against us or those persons outside of Canada.

#### Taxation and eligibility for investment

Canadian purchasers of ADSs should consult their own legal and tax advisors with respect to the tax consequences of an investment in the ADSs in their particular circumstances and about the eligibility of the ADSs for investment by the purchaser under relevant Canadian legislation.

Cayman Islands. This prospectus does not constitute a public offer of the ADSs or ordinary shares, whether by way of sale or subscription, in the Cayman Islands. ADSs or ordinary shares have not been offered or sold, and will not be offered or sold, directly or indirectly, in the Cayman Islands.

**Dubai International Financial Centre ("DIFC").** This prospectus relates to an Exempt Offer in accordance with the Markets Rules 2012 of the Dubai Financial Services Authority ("DFSA"). This prospectus is intended for distribution only to persons of a type specified in the Markets Rules 2012 of the DFSA. It must not be delivered to, or relied on by, any other person. The DFSA has no responsibility for reviewing or verifying any documents in connection with Exempt Offers. The DFSA has not approved this prospectus supplement nor taken steps to verify the information set forth herein and has no responsibility for this prospectus. The securities to which this prospectus relates may be illiquid and/or subject to restrictions on their resale. Prospective purchasers of the securities offered should conduct their own due diligence on the securities. If you do not understand the contents of this prospectus you should consult an authorized financial advisor.

In relation to its use in the DIFC, this prospectus is strictly private and confidential and is being distributed to a limited number of investors and must not be provided to any person other than the original recipient, and may not be reproduced or used for any other purpose. The interests in the securities may not be offered or sold directly or indirectly to the public in the DIFC.

#### European Economic Area.

#### Prohibition of sales to EEA Retail Investors

The ADSs are not intended to be offered, sold or otherwise made available to and should not be offered, sold or otherwise made available to any retail investor in the European Economic Area ("EEA"). For these purposes, a retail investor means a person who is one (or more) of: (i) a retail client as defined in point (11) of Article 4(1) of Directive 2014/65/EU (as amended, "MiFID II"); (ii) a customer within the meaning of Directive 2002/92/EC (as amended, the "Insurance Mediation Directive"), where that customer would not qualify as a professional client as defined in point (10) of Article 4(1) of MiFID II; or (iii) not a qualified investor as defined in Directive 2003/71/EC (as amended, the "Prospectus Directive"). Consequently no key information document required by Regulation (EU) No 1286/2014 (as amended the "PRIIPs Regulation") for offering or selling the Notes or otherwise making them available to any retail investor in the EEA may be unlawful under the PRIIPs Regulation.

#### Information to distributors

Solely for the purposes of the product governance requirements contained within: (a) EU Directive 2014/65/EU on markets in financial instruments, as amended ("MiFID II"); (b) Articles 9 and 10 of Commission Delegated Directive (EU) 2017 /593 supplementing MiFID II; and (c) local implementing measures (together, the "MiFID II Product Governance Requirements"), and disclaiming all and any liability, whether arising in tort, contract or otherwise, which any "manufacturer" (for the purposes of the MiFID II Product Governance Requirements) may otherwise have with respect thereto, ADSs have been subject to a product approval process, which has determined that such ADSs are: (i) compatible with an end target market of retail investors and investors who meet the criteria of professional clients and eligible counterparties, each as defined in MiFID II; and (ii) eligible for distribution through all distribution channels as are permitted by MiFID II (the "Target Market Assessment"). Notwithstanding the Target

Market Assessment, Distributors should note that: the price of the ADSs may decline and investors could lose all or part of their investment; the ADSs offer no guaranteed income and no capital protection; and an investment in the ADSs is compatible only with investors who do not need a guaranteed income or capital protection, who (either alone or in conjunction with an appropriate financial or other adviser) are capable of evaluating the merits and risks of such an investment and who have sufficient resources to be able to bear any losses that may result therefrom. The Target Market Assessment is without prejudice to the requirements of any contractual, legal or regulatory selling restrictions in relation to the Offer. Furthermore, it is noted that, notwithstanding the Target Market Assessment, the joint bookrunners will only procure investors who meet the criteria of professional clients and eligible counterparties.

For the avoidance of doubt, the Target Market Assessment does not constitute: (a) an assessment of suitability or appropriateness for the purposes of MiFID II; or (b) a recommendation to any investor or group of investors to invest in, or purchase, or take any other action whatsoever with respect to the ADSs.

Each distributor is responsible for undertaking its own target market assessment in respect of the ADSs and determining appropriate distribution channels.

Hong Kong. The ADSs may not be offered or sold by means of any document other than (i) in circumstances which do not constitute an offer to the public within the meaning of the Companies Ordinance (Cap.32, Laws of Hong Kong), (ii) to "professional investors" within the meaning of the Securities and Futures Ordinance (Cap.571, Laws of Hong Kong) and any rules promulgated thereunder, or (iii) in other circumstances which do not result in the document being a "prospectus" within the meaning of the Companies Ordinance (Cap.32, Laws of Hong Kong), and no advertisement, invitation or document relating to the ADSs may be issued or may be in the possession of any person for the purpose of issue (in each case whether in Hong Kong or elsewhere), which is directed at, or the contents of which are likely to be accessed or read by, the public in Hong Kong (except if permitted to do so under the laws of Hong Kong) other than with respect to ADSs which are or are intended to be disposed of only to persons outside Hong Kong or only to "professional investors" within the meaning of the Securities and Futures Ordinance (Cap. 571, Laws of Hong Kong) and any rules promulgated thereunder.

Japan. ADSs will not be offered or sold directly or indirectly in Japan or to, or for the benefit of any Japanese person or to others, for re-offering or re-sale directly or indirectly in Japan or to any Japanese person, except in each case pursuant to an exemption from the registration requirements of, and otherwise in compliance with, the Securities and Exchange Law of Japan and any other applicable laws, rules and regulations of Japan. For purposes of this paragraph, "Japanese person" means any person resident in Japan, including any corporation or other entity organized under the laws of Japan.

*Korea.* The ADSs have not been and will not be registered under the Financial Investments Services and Capital Markets Act of Korea and the decrees and regulations thereunder (the "FSCMA"), and the ADSs have been and will be offered in Korea as a private placement under the FSCMA. None of the ADSs may be offered, sold or delivered directly or indirectly, or offered or sold to any person for re-offering or resale, directly or indirectly, in Korea or to any resident of Korea except pursuant to the applicable laws and regulations of Korea, including the FSCMA and the Foreign Exchange Transaction Law of Korea and the decrees and regulations thereunder (the "FETL"). Furthermore, the purchaser of the ADSs shall comply with all applicable regulatory requirements (including but not limited to requirements under the FETL) in connection with the purchase of the ADSs. By the purchase of the ADSs, the relevant holder thereof will be deemed to represent and warrant that if it is in Korea or is a resident of Korea, it purchased the ADSs pursuant to the applicable laws and regulations of Korea.

*Kuwait.* Unless all necessary approvals from the Kuwait Ministry of Commerce and Industry required by Law No. 31/1990 "Regulating the Negotiation of Securities and Establishment of Investment Funds," its Executive Regulations and the various Ministerial Orders issued pursuant thereto or in connection therewith, have been given in relation to the marketing and sale of the ADSs, these may not be

marketed, offered for sale, nor sold in the State of Kuwait. Neither this prospectus (including any related document), nor any of the information contained therein is intended to lead to the conclusion of any contract of whatsoever nature within Kuwait.

*Malaysia*. No prospectus or other offering material or document in connection with the offer and sale of the ADSs has been or will be registered with the Securities Commission of Malaysia ("Commission") for the Commission's approval pursuant to the Capital Markets and Services Act 2007. Accordingly, this prospectus and any other document or material in connection with the offer or sale, or invitation for subscription or purchase, of the ADSs may not be circulated or distributed, nor may the ADSs be offered or sold, or be made the subject of an invitation for subscription or purchase, whether directly or indirectly, to persons in Malaysia other than (i) a closed end fund approved by the Commission; (ii) a holder of a Capital Markets Services Licence; (iii) a person who acquires the ADSs, as principal, if the offer is on terms that the ADSs may only be acquired at a consideration of not less than RM250,000 (or its equivalent in foreign currencies), excluding the value of the primary residence of the individual whose total net personal assets or total net joint assets with his or her spouse exceeds RM3 million (or its equivalent in foreign currencies), excluding the value of the primary residence of the individual; (v) an individual who has a gross annual income of RM400,000 (or its equivalent in foreign currencies) per annum in the preceding twelve months; (vi) an individual who, jointly with his or her spouse, has a gross annual income of RM400,000 (or its equivalent in foreign currencies), per annum in the preceding twelve months; (vii) a corporation with total net assets exceeding RM10 million (or its equivalent in a foreign currencies) based on the last audited accounts; (viii) a partnership with total net assets exceeding RM10 million (or its equivalent in foreign currencies); (ix) a bank licensee or insurance licensee as defined in the Labuan Financial Services and Securities Act 2010; (x) an Islamic bank licensee or takaful licensee as defined in the Labuan Financial Services and Securities Act 2010; (in)

**People's Republic of China.** This prospectus may not be circulated or distributed in the PRC and the ADSs may not be offered or sold, and will not be offered or sold directly or indirectly to any resident of the PRC or for the benefit of, legal or natural persons of the PRC except pursuant to applicable laws and regulations of the PRC. Further, no legal or natural persons of the PRC may directly or indirectly purchase any of the ADSs or any beneficial interest therein without obtaining all prior PRC's governmental approvals that are required, whether statutorily or otherwise. Persons who come into possession of this prospectus are required by the issuer and its representatives to observe these restrictions. For the purpose of this paragraph, PRC does not include Taiwan and the special administrative regions of Hong Kong and Macau.

**Qatar.** In the State of Qatar, the offer contained herein is made on an exclusive basis to the specifically intended recipient thereof, upon that person's request and initiative, for personal use only and shall in no way be construed as a general offer for the sale of securities to the public or an attempt to do business as a bank, an investment company or otherwise in the State of Qatar. This prospectus and the underlying securities have not been approved or licensed by the Qatar Central Bank or the Qatar Financial Centre Regulatory Authority or any other regulator in the State of Qatar. The information contained in this prospectus shall only be shared with any third parties in Qatar on a need to know basis for the purpose of evaluating the contained offer. Any distribution of this prospectus by the recipient to third parties in Qatar beyond the terms hereof is not permitted and shall be at the liability of such recipient.

1.

2.

Saudi Arabia. This prospectus may not be distributed in the Kingdom of Saudi Arabia except to such persons as are permitted under the Offers of Securities Regulations issued by the Capital Market Authority. The Capital Market Authority does not make any representation as to the accuracy or completeness of this prospectus, and expressly disclaims any liability whatsoever for any loss arising from, or incurred in reliance upon, any part of this prospectus. Prospective purchasers of the securities offered hereby should conduct their own due diligence on the accuracy of the information relating to the securities. If you do not understand the contents of this prospectus you should consult an authorized financial adviser.

*Singapore.* This prospectus or any other offering material relating to our ADSs has not been registered as a prospectus with the Monetary Authority of Singapore under the Securities and Futures Act, Chapter 289 of Singapore, or the SFA. Accordingly, (a) our ADSs have not been, and will not be, offered or sold or made the subject of an invitation for subscription or purchase of such ADSs in Singapore, and (b) this prospectus or any other document or material in connection with the offer or sale, or invitation for subscription or purchase, of our ADSs have not been and will not be circulated or distributed, whether directly or indirectly, to the public or any member of the public in Singapore other than (i) to an institutional investor as specified in Section 274 of the SFA, (ii) to a relevant person (as defined in Section 275 of the SFA) and in accordance with the conditions specified in Section 275 of the SFA.

South Africa. Due to restrictions under the securities laws of South Africa, the ADSs are not offered, and the offer shall not be transferred, sold, renounced or delivered, in South Africa or to a person with an address in South Africa, unless one or other of the following exemptions applies:

- the offer, transfer, sale, renunciation or delivery is to:
  - (a) persons whose ordinary business is to deal in securities, as principal or agent;
  - (b) the South African Public Investment Corporation;
  - (c) persons or entities regulated by the Reserve Bank of South Africa;
  - (d) authorised financial service providers under South African law;
  - (e) financial institutions recognised as such under South African law;
  - (f) a wholly-owned subsidiary of any person or entity contemplated in (c), (d) or (e), acting as agent in the capacity of an authorised portfolio manager for a pension fund or collective investment scheme (in each case duly registered as such under South African law); or
  - (g) any combination of the person in (a) to (f); or
- the total contemplated acquisition cost of the securities, for any single addressee acting as principal is equal to or greater than ZAR1,000,000.

No "offer to the public" (as such term is defined in the South African Companies Act, No. 71 of 2008 (as amended or re-enacted) (the "South African Companies Act")) in South Africa is being made in connection with the issue of the ADSs. Accordingly, this document does not, nor is it intended to, constitute a "registered prospectus" (as that term is defined in the South African Companies Act) prepared and registered under the South African Companies Act and has not been approved by, and/or filed with, the South African Companies and Intellectual Property Commission or any other regulatory authority in South Africa. Any issue or offering of the ADSs in South Africa companies Act. Accordingly, this document must not be acted on or relied on by persons who fall within the exemption from "offers to the public" set out in section 96(1)(a) of the South African Companies Act. Accordingly, this document must not be acted on or relied on by persons in South Africa who do not fall within section 96(1)(a) of the South African Companies Act (such persons being referred to as "SA Relevant Persons"). Any investment or investment activity to which this document relates is available in

South Africa only to SA Relevant Persons and will be engaged in South Africa only with SA relevant persons.

*Switzerland.* The ADSs will not be publicly offered in Switzerland and will not be listed on the SIX Swiss Exchange, or SIX, or on any other stock exchange or regulated trading facility in Switzerland. This prospectus has been prepared without regard to the disclosure standards for issuance prospectuses under art. 652a or art. 1156 of the Swiss Code of Obligations or the disclosure standards for listing prospectuses under art. 27 ff. of the SIX Listing Rules or the listing rules of any other stock exchange or regulated trading facility in Switzerland. Neither this prospectus nor any other offering or marketing material relating to our company or the ADSs have been or will be filed with or approved by any Swiss regulatory authority. In particular, this prospectus will not be filed with a differ of the ADSs will not be supervised by, the Swiss Financial Market Supervisory Authority, and the offer of the ADSs has not been and will not be authorized under the Swiss Federal Act on Collective Investment Schemes (the "CISA"). The investor protection afforded to acquirers of interests in collective investment schemes under the CISA does not extend to acquirers of the ADSs.

**Taiwan.** The ADSs have not been and will not be registered with the Financial Supervisory Commission of Taiwan pursuant to relevant securities laws and regulations and may not be sold, issued or offered within Taiwan through a public offering or in circumstances which constitutes an offer within the meaning of the Securities and Exchange Act of Taiwan that requires a registration or approval of the Financial Supervisory Commission of Taiwan. No person or entity in Taiwan has been authorised to offer, sell, give advice regarding or otherwise intermediate the offering and sale of the ADSs in Taiwan.

*United Arab Emirates.* The ADSs have not been offered or sold, and will not be offered or sold, directly or indirectly, in the United Arab Emirates, except: (1) in compliance with all applicable laws and regulations of the United Arab Emirates; and (2) through persons or corporate entities authorized and licensed to provide investment advice and/or engage in brokerage activity and/or trade in respect of foreign securities in the United Arab Emirates. The information contained in this prospectus does not constitute a public offer of securities in the United Arab Emirates in accordance with the Commercial Companies Law (Federal Law No. 8 of 1984 (as amended)) or otherwise and is not intended to be a public offer and is addressed only to persons who are sophisticated investors.

**United Kingdom.** This prospectus is only being distributed to and is only directed at: (1) persons who are outside the United Kingdom; (2) investment professionals falling within Article 19(5) of the Financial Services and Markets Act 2000 (Financial Promotion) Order 2005 (the "Order"); or (3) high net worth companies, and other persons to whom it may lawfully be communicated, falling within Article 49(2)(a) to (d) of the Order (all such persons falling within (1)-(3) together being referred to as "relevant persons"). The ADSs are only available to, and any invitation, offer or agreement to subscribe, purchase or otherwise acquire the ADSs will be engaged in only with, relevant persons. Any person who is not a relevant person should not act or rely on this prospectus or any of its contents.

# EXPENSES RELATED TO THIS OFFERING

Set forth below is an itemization of the total expenses, excluding underwriting discounts and commissions, that we expect to incur in connection with this offering. With the exception of the SEC registration fee, the Financial Industry Regulatory Authority, or FINRA, filing fee, and the [NYSE/Nasdaq market entry and listing fee], all amounts are estimates.

SEC Registration Fee		US\$
FINRA Filing Fee		
[NYSE/Nasdaq Market Entry and Listing Fee]		
Printing and Engraving Expenses		
Legal Fees and Expenses		
Accounting Fees and Expenses		
Miscellaneous		
Total		US\$
	202	

# LEGAL MATTERS

We are being represented by Skadden, Arps, Slate, Meagher & Flom LLP with respect to certain legal matters as to United States federal securities and New York State law. The underwriters are being represented by Cleary Gottlieb Steen & Hamilton LLP with respect to certain legal matters as to United States federal securities and New York State law. The validity of the ordinary shares represented by the ADSs offered in this offering will be passed upon for us by Maples and Calder (Hong Kong) LLP. Certain legal matters as to PRC law will be passed upon for us by Han Kun Law Offices and for the underwriters by Zhong Lun Law Firm. Skadden, Arps, Slate, Meagher & Flom LLP may rely upon Maples and Calder (Hong Kong) LLP with respect to matters governed by Cayman Islands law and Han Kun Law Offices with respect to matters governed by PRC law. Cleary Gottlieb Steen & Hamilton LLP may rely upon Zhong Lun Law Firm with respect to matters governed by PRC law.

# EXPERTS

The consolidated financial statements as of December 31, 2016 and 2017, and for each of the two years in the period ended December 31, 2017 included in this prospectus have been so included in reliance on the report of PricewaterhouseCoopers Zhong Tian LLP, an independent registered public accounting firm, given on the authority of such firm as experts in auditing and accounting.

The registered business address of PricewaterhouseCoopers Zhong Tian LLP is 6/F DBS Bank Tower, 1318, Lu Jia Zui Ring Road, Pudong New Area, Shanghai, the People's Republic of China.

# WHERE YOU CAN FIND ADDITIONAL INFORMATION

We have filed a registration statement, including relevant exhibits, with the SEC on Form F-1 under the Securities Act with respect to the underlying ordinary shares represented by the ADSs to be sold in this offering. We have also filed a related registration statement on Form F-6 with the SEC to register the ADSs. This prospectus, which constitutes a part of the registration statement on Form F-1, does not contain all of the information contained in the registration statement. You should read our registration statements and their exhibits and schedules for further information with respect to us and our ADSs.

Immediately upon the effectiveness of the registration statement on Form F-1 of which this prospectus forms a part, we will become subject to periodic reporting and other informational requirements of the Exchange Act as applicable to foreign private issuers. Accordingly, we will be required to file reports, including annual reports on Form 20-F, and other information with the SEC. All information filed with the SEC can be obtained over the internet at the SEC's website at www.sec.gov or inspected and copied at the public reference facilities maintained by the SEC at 100 F Street, N.E., Washington, D.C. 20549. You can request copies of documents, upon payment of a duplicating fee, by writing to the SEC.

# VIOMI TECHNOLOGY

# INDEX TO THE CONSOLIDATED FINANCIAL STATEMENTS

Contents	Page
Report of Independent Registered Public Accounting Firm	<u>F-2</u>
Consolidated Financial Statements:	
Consolidated Balance Sheets as of December 31, 2016 and 2017	<u>F-3</u>
Consolidated Statements of Comprehensive (Loss) Income for the Years Ended December 31, 2016 and 2017	<u>F-5</u>
Consolidated Statements of Changes in Shareholders' Deficit for the Years Ended December 31, 2016 and 2017	<u>F-6</u>
Consolidated Statements of Cash Flows for the Years Ended December 31, 2016 and 2017	<u>F-7</u>
Notes to the Consolidated Financial Statements	<u>F-8</u>
Unaudited Interim Condensed Consolidated Balance Sheets as of December 31, 2017 and June 30, 2018	<u>F-58</u>
Unaudited Interim Condensed Consolidated Statements of Comprehensive Income for the Six Months Ended June 30, 2017 and 2018	<u>F-60</u>
Unaudited Interim Condensed Consolidated Statements of Changes in Shareholder's Deficit for the Six Months Ended June 30, 2017 and 2018	<u>F-61</u>
Unaudited Interim Condensed Consolidated Statements of Cash Flows for the Six Months Ended June 30, 2017 and 2018	<u>F-62</u>
Notes to the Unaudited Interim Condensed Consolidated Financial Statements	<u>F-63</u>

# Report of Independent Registered Public Accounting Firm

To the Board of Directors and Shareholders of Viomi Technology Co., Ltd

# **Opinion on the Financial Statements**

We have audited the accompanying consolidated balance sheets of Viomi Technology Co., Ltd and its subsidiaries (the "Company") as of December 31, 2017 and 2016, and the related consolidated statements of comprehensive (loss) income, of changes in shareholders' deficit and of cash flows for the years then ended, including the related notes (collectively referred to as the "consolidated financial statements"). In our opinion, the consolidated financial statements present fairly, in all material respects, the financial position of the Company as of December 31, 2017 and 2016, and the results of their operations and their cash flows for the years then ended in conformity with accounting principles generally accepted in the United States of America.

## **Basis for Opinion**

These consolidated financial statements are the responsibility of the Company's management. Our responsibility is to express an opinion on the Company's consolidated financial statements based on our audits. We are a public accounting firm registered with the Public Company Accounting Oversight Board (United States) ("PCAOB") and are required to be independent with respect to the Company in accordance with the U.S. federal securities laws and the applicable rules and regulations of the Securities and Exchange Commission and the PCAOB.

We conducted our audits of these consolidated financial statements in accordance with the standards of the PCAOB and in accordance with auditing standards generally accepted in the United States of America. Those standards require that we plan and perform the audit to obtain reasonable assurance about whether the consolidated financial statements are free of material misstatement, whether due to error or fraud.

Our audits included performing procedures to assess the risks of material misstatement of the consolidated financial statements, whether due to error or fraud, and performing procedures that respond to those risks. Such procedures included examining, on a test basis, evidence regarding the amounts and disclosures in the consolidated financial statements. Our audits also included evaluating the accounting principles used and significant estimates made by management, as well as evaluating the overall presentation of the consolidated financial statements. We believe that our audits provide a reasonable basis for our opinion.

/s/ PricewaterhouseCoopers Zhong Tian LLP Guangzhou, the People's Republic of China June 26, 2018

We have served as the Company's auditor since 2018.

# VIOMI TECHNOLOGY

# CONSOLIDATED BALANCE SHEETS

# (Amounts in thousands except for number of shares and per share data)

Assets Current assets Cash and cash equivalents Accounts receivable from third parties (net of allowance of nil and nil as of December 31, 2016 and 2017, respectively) Accounts receivable from a related party (net of allowance of nil and nil as of December 31, 2016 and 2017, respectively) Other receivables from related parties (net of allowance of nil and nil as of December 31, 2016 and 2017, respectively) Inventories Prepaid expenses and other current assets	4 15 15 5 6	2016 RMB 156,930  45,021 35,481 24,196 276,166	2017 RMB 279,952 4,348 249,548 57,608 50,692 23,283	2017 US\$ (Note2(e)) 42,307 657 37,713 8,706 2,661	2017 RMB Proforma (Note 19) (Unaudited) 279,952 4,348 249,548 57,608 57,608	657 37,713
Current assets Cash and cash equivalents Accounts receivable from third parties (net of allowance of nil and nil as of December 31, 2016 and 2017, respectively) Accounts receivable from a related party (net of allowance of nil and nil as of December 31, 2016 and 2017, respectively) Other receivables from related parties (net of allowance of nil and nil as of December 31, 2016 and 2017, respectively) Inventories Prepaid expenses and other current assets	15 15 5	156,930 	279,952 4,348 249,548 57,608 50,692 23,283	(Note2(e)) 42,307 657 37,713 8,706 7,661	Pro forma (Note 19) (Unaudited) 279,952 4,348 249,548 57,608	Pro forma (Note 19) (Unaudited) 42,307 657 37,713
Current assets Cash and cash equivalents Accounts receivable from third parties (net of allowance of nil and nil as of December 31, 2016 and 2017, respectively) Accounts receivable from a related party (net of allowance of nil and nil as of December 31, 2016 and 2017, respectively) Other receivables from related parties (net of allowance of nil and nil as of December 31, 2016 and 2017, respectively) Inventories Prepaid expenses and other current assets	15 15 5	45,021 35,481 24,196 14,538	4,348 249,548 57,608 50,692 23,283	42,307 657 37,713 8,706 7,661	(Note 19) (Unaudited) 279,952 4,348 249,548 57,608	(Note 19) (Unaudited) 42,307 657 37,713
Current assets Cash and cash equivalents Accounts receivable from third parties (net of allowance of nil and nil as of December 31, 2016 and 2017, respectively) Accounts receivable from a related party (net of allowance of nil and nil as of December 31, 2016 and 2017, respectively) Other receivables from related parties (net of allowance of nil and nil as of December 31, 2016 and 2017, respectively) Inventories Prepaid expenses and other current assets	15 15 5	45,021 35,481 24,196 14,538	4,348 249,548 57,608 50,692 23,283	42,307 657 37,713 8,706 7,661	279,952 4,348 249,548 57,608	42,307 657 37,713 8,706
Cash and cash equivalents Accounts receivable from third parties (net of allowance of nil and nil as of December 31, 2016 and 2017, respectively) Accounts receivable from a related party (net of allowance of nil and nil as of December 31, 2016 and 2017, respectively) Other receivables from related parties (net of allowance of nil and nil as of December 31, 2016 and 2017, respectively) Inventories Prepaid expenses and other current assets	15 15 5	45,021 35,481 24,196 14,538	4,348 249,548 57,608 50,692 23,283	657 37,713 8,706 7,661	4,348 249,548 57,608	657 37,713
Accounts receivable from third parties (net of allowance of nil and nil as of December 31, 2016 and 2017, respectively) Accounts receivable from a related party (net of allowance of nil and nil as of December 31, 2016 and 2017, respectively) Other receivables from related parties (net of allowance of nil and nil as of December 31, 2016 and 2017, respectively) Inventories Prepaid expenses and other current assets	15 15 5	45,021 35,481 24,196 14,538	4,348 249,548 57,608 50,692 23,283	657 37,713 8,706 7,661	4,348 249,548 57,608	657 37,713
respectively) Accounts receivable from a related party (net of allowance of nil and nil as of December 31, 2016 and 2017, respectively) Other receivables from related parties (net of allowance of nil and nil as of December 31, 2016 and 2017, respectively) Inventories Prepaid expenses and other current assets	15 5	35,481 24,196 14,538	249,548 57,608 50,692 23,283	37,713 8,706 7,661	249,548 57,608	37,713
Accounts receivable from a related party (net of allowance of nil and nil as of December 31, 2016 and 2017, respectively) Other receivables from related parties (net of allowance of nil and nil as of December 31, 2016 and 2017, respectively) Inventories Prepaid expenses and other current assets	15 5	35,481 24,196 14,538	249,548 57,608 50,692 23,283	37,713 8,706 7,661	249,548 57,608	37,713
respectively) Other receivables from related parties (net of allowance of nil and nil as of December 31, 2016 and 2017, respectively) Inventories Prepaid expenses and other current assets	15 5	35,481 24,196 14,538	57,608 50,692 23,283	8,706 7,661	57,608	
Other receivables from related parties (net of allowance of nil and nil as of December 31, 2016 and 2017, respectively) Inventories Prepaid expenses and other current assets	15 5	35,481 24,196 14,538	57,608 50,692 23,283	8,706 7,661	57,608	
respectively) Inventories Prepaid expenses and other current assets	5	24,196 14,538	50,692 23,283	7,661		8,706
Inventories Tepping and other current assets	5	24,196 14,538	50,692 23,283	7,661		8,706
Prepaid expenses and other current assets		14,538	23,283		E0 (00)	
	6				50,692	7,661
		276,166		3,519	23,283	3,519
Total current assets			665,431	100,563	665,431	100,563
Non-current assets						
Property, plant and equipment, net	7	3,532	3,086	466	3,086	466
	10	2,247	3,048	461	3,048	461
Defailed automotion assets	10	5,779	6,134	927	6,134	927
Total assets		281,945	671,565	101,490	671,565	101,490
		201,545	0/1,505	101,450	0/1,505	101,450
Liabilities, mezzanine equity and shareholders' (deficit) equity Current liabilities						
Accounts payable (including accounts payable of the consolidated VIEs without recourse to the Group of RMB73,029 and RMB291,643 as of December 31, 2016 and 2017, respectively)		73,029	291,643	44,074	291,643	44,074
Advances from customers (including advances from customers of the consolidated VIEs without recourse to the Group of RMB7,703 and RMB27,015 as of December 31, 2016 and 2017, respectively)		7,703	27,015	4,083	27,015	4,083
Amounts due to related parties (including amounts due to related parties of the consolidated VIEs without						
	15	32,274	35,953	5,433	35,953	5,433
Accrued expenses and other liabilities (including accrued expenses and other liabilities of the consolidated VIEs						
without recourse to the Group of RMB18,158 and RMB60,953 as of December 31, 2016 and 2017,						
	8	19,330	61,424	9,284	60,928	9,209
Share-based compensation liabilities (including share-based compensation liabilities of the consolidated VIEs						
	13	4,550	4,738	716	_	-
Income tax payables (including income tax payables of the consolidated VIEs without recourse to the Group of						
nil and RMB11,612 as of December 31, 2016 and 2017, respectively)			11,612	1,755	11,612	1,755
Fotal current liabilities		136,886	432,385	65,345	427,151	64,554
Non-current liabilities						
Accrued expenses and other liabilities (including accrued expenses and other liabilities of the consolidated VIEs						
without recourse to the Group of nil and RMB460 as of December 31, 2016 and 2017, respectively)	8		460	70	460	70
Total non-current liabilities			460	70	460	70
Total liabilities		136,886	432,845	65,415	427,611	64,624
	17					. )

F-3

# CONSOLIDATED BALANCE SHEETS (Continued)

# (Amounts in thousands except for number of shares and per share data)

		As of December 31,				
	Note	2016	2017	2017	2017	2017
		RMB	RMB	US\$	RMB	US\$
				(Note2(e))	Pro forma (Note 19) (Unaudited)	Pro forma (Note 19) (Unaudited)
Mezzanine equity						
Class B redeemable convertible ordinary shares ("Class B Ordinary Shares") (US\$0.0001 par value; 135,272,728 shares authorized and issued as of December 31, 2016 and 2017; 84,545,455 shares outstanding, and						
liquidation value of RMB9,306 as of December 31, 2016 and December 31, 2017; and none (unaudited)						
outstanding on a pro forma basis as of December 31, 2017)	12.13	272,720	256.883	38,821	_	_
Series A redeemable convertible preferred shares ("Series A Preferred Shares") (US\$0.0001 par value;						
18,181,818 shares authorized, issued and outstanding as of December 31, 2016 and 2017; liquidation value of						
RMB183,453 as of December 31, 2016 and 2017, respectively; and none (unaudited) outstanding on a pro						
forma basis as of December 31, 2017)	12	151,279	151,045	22,826		
Total mezzanine equity		423,999	407,928	61,647		
Shareholders' (deficit) equity						
Class A ordinary shares (US\$0.0001 par value; 346,545,454 shares authorized and 33,818,182 shares issued as of						
December 31, 2016 and 2017; 16,909,090 and 25,363,636 shares outstanding as of December 31, 2016 and						
2017, respectively; and 187,272,728 (unaudited) outstanding on a pro forma basis as of December 31, 2017)	11, 13	10	15	2	115	17
Additional paid-in capital		6,031	9,666	1,461	422,728	63,884
Accumulated deficit		(247,875)	(160,885)	(24,314)	(160,885)	(24,314)
Accumulated other comprehensive loss		(37,106)	(18,004)	(2,721)	(18,004)	(2,721)
Shareholders' (deficit) equity		(278,940)	(169,208)	(25,572)	243,954	36,866
Total liabilities, mezzanine equity and shareholders' (deficit) equity		281,945	671,565	101,490	671,565	101,490

The accompanying notes are an integral part of these consolidated financial statements.

# CONSOLIDATED STATEMENTS OF COMPREHENSIVE (LOSS) INCOME

# (Amounts in thousands except for number of shares and per share data)

		Year	ended Decembe	r 31,
	Note	2016	2017	2017
		RMB	RMB	US\$
				(Note 2(e))
Net revenues:				
A related party	15	299,827	739,464	111,750
Third parties		12,747	133,755	20,214
Total net revenues	9	312,574	873,219	131,964
Cost of revenues:				
Purchase from a related party		(1,321)	(1,296)	(196
Purchase from third parties		(231,223)	(596,740)	(90,181
Total cost of revenues	9	(232,544)	(598,036)	(90,377
Gross profit		80,030	275,183	41,587
Operating expenses <sup>(1)</sup> :				
Research and development expenses		(29,926)	(60,749)	(9,181
Selling and marketing expenses (including RMB166 and RMB3,327 with related parties for the years ended December 31, 2016 and 2017,				
respectively)		(20, 929)	(95,296)	(14,401
General and administrative expenses		(14,386)	(15,818)	(2,390
Total operating expenses		(65,241)	(171,863)	(25,972
Other (expenses) income		(481)	2,236	338
Income from operations		14,308	105,556	15,953
Interest (expenses) income (including net interest expense of RMB1,489 and RMB1,271 with related parties for the years ended December		,		
31, 2016 and 2017, respectively)		(296)	2,402	363
Income before income tax benefit (expenses)		14.012	107,958	16,316
Income tax benefit (expenses)	10	2.247	(14,718)	(2.224
Net income	10	16,259	93,240	14.092
Net income attributable to Viomi Technology Co., Ltd (the "Company")		16,259	93,240	14,092
Accretion of Series A Preferred Shares	12	(8,221)	(8,834)	(1,335
Cumulative dividend on Series A Preferred Shares	12	(10,628)	(10,803)	(1,633
Cumulative dividend on Class B Ordinary Shares	12	(863)	(10,003)	(1,033
Undistributed earnings allocated to Series A Preferred Shares	12	(005)	(7,061)	(1,067
Undistributed earnings allocated to Class B Ordinary Shares	12	_	(52,533)	(7,939
Undistributed earnings allocated to unvested Class A ordinary shares	12	_	(5,099)	(771
Net (loss) income attributable to ordinary shareholders of the Company	12	(3,453)	8,033	1,214
Net income		16,259	93,240	14,092
Other comprehensive (loss) income, net of tax				
Foreign currency translation adjustment		(23,080)	19,102	2,887
Total comprehensive (loss) income		(6,821)	112,342	16,979
Net (loss) income per share attributable to ordinary shareholders of the Company:				
Net (loss) income per ordinary share-basic	14	(0.28)	0.39	0.06
Net (loss) income per ordinary share-diluted	14	(0.28)	0.31	0.05
Weighted average number of ordinary shares used in computing net (loss) income per share				
Ordinary shares—basic	14	12,230,136	20,684,681	20,684,681
Ordinary shares—diluted	14	12,230,136	25,579,806	25,579,806

(1) Share-based compensation was allocated in operating expenses as follows:

		Year	ended Dec	ember 31,
	Note	2016	2017	2017
		RMB	RMB	US\$
				(Note2(e))
General and administrative expenses	13	6,863	3,303	499
Research and development expenses	13	3,464	1,903	288
Selling and marketing expenses	13	251	615	93

The accompanying notes are an integral part of these consolidated financial statements.

# CONSOLIDATED STATEMENTS OF CHANGES IN SHAREHOLDERS' DEFICIT

# (Amounts in thousands except for number of shares and per share data)

	Class A Oro Shares		Additional Paid-in	Accumulated	Accumulated Other Comprehensive	Total Shareholders'
	Shares	Amount RMB	Capital RMB	Deficit RMB		Deficit RMB
Balance as of January 1, 2016	8,454,544	5	3,267	(264,134)	(14,026)	(274,888)
Vesting of Restricted Class A ordinary shares	8,454,546	5	673	_		678
Net income	—	—	_	16,259		16,259
Share-based compensation related to Restricted Shares	—	—	6,144	—	_	6,144
Share-based compensation related to 2015 Share Incentive Plan	_	_	4,168	_		4,168
Accretion of Series A Preferred Shares	—	—	(8,221)	—	_	(8,221)
Foreign currency translation adjustment	_	_	_	_	(23,080)	(23,080)
Balance as of December 31, 2016	16,909,090	10	6,031	(247,875)	(37,106)	(278,940)
Balance as of January 1, 2017	16,909,090	10	6,031	(247,875)	(37,106)	(278,940)
Vesting of Restricted Class A ordinary shares	8,454,546	5	684	—	_	689
Net income	_	_	_	93,240	_	93,240
Share-based compensation related to Restricted Shares	—	—	2,718	—	_	2,718
Share-based compensation related to 2015 Share Incentive Plan	_	_	2,817	_		2,817
Statutory reserve	_	_	6,250	(6,250)	_	_
Accretion of Series A Preferred Shares	—		(8,834)	—	—	(8,834)
Foreign currency translation adjustment	_		—	—	19,102	19,102
Balance as of December 31, 2017	25,363,636	15	9,666	(160,885)	(18,004)	(169,208)

The accompanying notes are an integral part of these consolidated financial statements.

## CONSOLIDATED STATEMENTS OF CASH FLOWS

# (Amounts in thousands except for number of shares and per share data)

		Year ended December 31, 2016 2017 2017		
	2016			
	RMB	RMB	US\$ (Note 2(e))	
Cash Flows from Operating Activities			(11010 =(0))	
Net income	16,259	93,240	14,092	
Adjustment to reconcile net income to net cash provided by operating activities:				
Depreciation and amortization	1,222	1,680	254	
Inventory write-down	1,658	81	12	
Share-based compensation	10,578	5,821	880	
Deferred income tax benefit	(2,247)	(801)	(121	
Changes in operating assets and liabilities				
Accounts receivable from third parties		(4,348)	(657	
Accounts receivable from a related party	(33,084)	(204,527)	(30,909	
Inventories	(3,267)	(26,577)	(4,016	
Prepaid expenses and other current assets	(7,408)	(8,745)	(1,322	
Other receivables from related parties	847	(25,771)	(3,895	
Amounts due to related parties	(66)	1,179	178	
Accounts payable	12,111	218,614	33,038	
Advances from customers	7,702	19,312	2,918	
Income tax payables	—	11,612	1,755	
Accrued expense and other liabilities	11,194	43,136	6,518	
Net Cash provided by Operating Activities	15,499	123,906	18,725	
Cash Flows from Investing Activities				
Purchase of equipment	(1,609)	(1,234)	(186	
Net Cash used in Investing Activities	(1,609)	(1,234)	(186	
Cash Flows from Financing Activities			· · · · ·	
Proceeds received from issuance of Series A Preferred Shares	12,999		_	
Cash received from a shareholder	_	2,671	404	
Net Cash provided by Financing Activities	12,999	2,671	404	
Effect of exchange rate changes on cash and cash equivalents	2,913	(2,321)	(351	
Net increase in cash and cash equivalents	29,802	123,022	18,592	
Cash and cash equivalents at beginning of the year	127,128	156,930	23,715	
Cash and cash equivalents at end of the year	156,930	279,952	42,307	
Supplemental disclosures of cash flow information:				
Cash paid for income tax	_	3,907	590	
Cash paid for interest expense	1,790	1,785	270	
· ·	,			

The accompanying notes are an integral part of these consolidated financial statements.

#### NOTES TO THE CONSOLIDATED FINANCIAL STATEMENTS

### FOR THE YEARS ENDED DECEMBER 31, 2016 AND 2017

#### (Amounts in thousands except for number of shares and per share data)

#### 1. ORGANIZATION AND PRINCIPAL ACTIVITIES

Viomi Technology Co., Ltd (the "Company") is a holding company incorporated under the Laws of the Cayman Islands in January 2015. The Company, through its consolidated subsidiaries and variable interest entities ("VIEs") (collectively referred to as the "Group") is primarily engaged in the operation of developing and selling Internet-of-things-enabled ("IoT-enabled") smart home products in the People's Republic of China ("the PRC").

### (a) History and Reorganization

The Group commenced its operations in May 2014 through Foshan Yunmi Electric Appliances Technology Co., Ltd. ("Foshan Viomi"), a PRC company established by Mr. Chen Xiaoping ("Mr. Chen" or the "Founder"), and Tianjin Jinxing Investment Co., Ltd. ("Tianjin Jinxing"), a subsidiary of Xiaomi Corporation ("Xiaomi"), who is an investor of the Company. Mr. Chen and Tianjin Jinxing invested RMB7,500 and RMB5,000 to establish Foshan Viomi and held 60% and 40% initial equity interests, respectively. Included in the RMB7,500 invested by Mr. Chen, RMB2,500 was invested by certain key management founders and held by Mr. Chen on their behalf (The key management founders, together with Mr. Chen are referred to "the Founders"). The Group has undertaken its reorganization ("Reorganization") as detailed below.

In January 2015, the Company was incorporated in the Cayman Islands, Viomi HK Technology Co., Limited ("Viomi HK") was incorporated in Hong Kong as a wholly owned subsidiary of the Company, Beijing Yunmi Technology Co., Ltd. ("Beijing Viomi") was set up as a domestic company. In May 2015, Lequan Technology (Beijing) Co., Ltd ("Lequan") was incorporated as a wholly owned subsidiary of Viomi HK in the PRC.

In July 2015, the Company issued 33,818,182 class A ordinary shares to exchange the interest of RMB2,500 in Foshan Viomi held by Mr. Chen on behalf of key management founders, 67,636,364 Class B Ordinary Shares to exchange the interest of RMB5,000 in Foshan Viomi owned by Mr. Chen, and 67,636,364 Class B Ordinary Shares to Red Better Limited ("Red Better"), a subsidiary of Xiaomi, and Shunwei Talent Limited ("Shunwei"), to exchange the interest of RMB5,000 held by Tianjin Jinxing. Concurrently, the Company obtained control over Foshan Viomi and Beijing Viomi through Lequan by entering into a series of contractual arrangements with Foshan Viomi, Beijing Viomi and their shareholders as detailed in note 1(b). As a result, Foshan Viomi and Beijing Viomi became the consolidated VIEs of the Group. The Reorganization lacks substance and should be treated as a non-substantive merger with no change in the basis of assets and liabilities of Foshan Viomi.

In addition, the Company issued 18,181,818 Series A Preferred Shares at the issue price of US\$1.1 per share to a group of investors for considerations of US\$20,000, including conversion of the outstanding bridge loans of US\$5,250, which was provided by the same investors during January 2015 to July 2015. The remaining consideration was fully received in cash.

#### NOTES TO THE CONSOLIDATED FINANCIAL STATEMENTS (Continued)

### FOR THE YEARS ENDED DECEMBER 31, 2016 AND 2017

#### (Amounts in thousands except for number of shares and per share data)

#### 1. ORGANIZATION AND PRINCIPAL ACTIVITIES (Continued)

As of December 31, 2017, details of the Company's subsidiaries and VIEs were as follows:

	Place of incorporation	Date of incorporation	Percentage of beneficial ownership	Principal activities
Subsidiaries:				
Viomi HK	Hong Kong	January 30, 2015	100%	Investment holding
Lequan	PRC	May 15, 2015	100%	Investment holding
VIEs:	22.5		1000/	
Foshan Viomi	PRC	May 6, 2014	100%	Home appliance development and sales
Beijing Viomi	PRC	January 12, 2015	100%	No substantial business
Subsidiaries of Foshan Viomi:				
Foshan Xiaoxian Electrical Technology Co., Ltd. ("Xiaoxian")	PRC	October 12, 2016	VIE's subsidiary	No substantial business
Foshan Discovery Electrical Technology Co., Ltd.("Discovery")	PRC	March 10, 2017	VIE's subsidiary	No substantial business

### (b) VIE Arrangements between the VIEs and the Company's PRC subsidiary

The Company, through Lequan, entered into the following contractual arrangements with Foshan Viomi, Beijing Viomi and their shareholders that enable the Company through its PRC subsidiary to (1) have power to direct the activities that most significantly affects the economic performance of the VIEs, through the exercise of the shareholders' rights under the shareholder voting proxy agreement as the shareholders' meetings of the VIEs appoint the board of directors of the VIEs, and (2) receive the economic benefits of the VIEs that could be significant to the VIEs through the exclusive consultation and service agreement. Accordingly, Lequan is considered the primary beneficiary of the VIEs and has consolidated the VIEs' financial results of operations, assets and liabilities in the Company's consolidated financial statements. In making the conclusion that Lequan is the primary beneficiary of the VIEs, the Company believes Lequan's rights under the terms of the option agreement provide it with a substantive kick-out right. As advised by the Company's PRC legal counsel, the Company believes the terms of the option agreement are valid, binding and enforceable under PRC laws and regulations currently in effect. The Company also believes that the consideration which is the minimum amount permitted by the applicable PRC law to exercise the option does not represent a financial barrier or disincentive for Lequan to currently exercise its rights under the exclusive option agreement.

A simple majority vote of Lequan's board of directors is required to pass a resolution to exercise Lequan's rights under the option agreement, for which Mr. Chen's, the CEO of the Company, consent is not required. Lequan's rights under the option agreement give Lequan the power to control the shareholders of Foshan Viomi and Beijing Viomi. In addition, Lequan's rights under the shareholder voting proxy agreement also reinforce Lequan's abilities to direct the activities that most significantly impact the VIEs' economic performance. The Company also believes that this ability to exercise control ensures that the VIEs will continue to execute consultation and service agreements and also ensures that consultation and service agreements will be executed and renewed indefinitely unless a written agreement is signed by all parties to terminate it or a mandatory termination is requested by PRC laws or regulations. Lequan has the rights to receive substantially all of the economic benefits from the VIEs.

### NOTES TO THE CONSOLIDATED FINANCIAL STATEMENTS (Continued)

### FOR THE YEARS ENDED DECEMBER 31, 2016 AND 2017

### (Amounts in thousands except for number of shares and per share data)

### 1. ORGANIZATION AND PRINCIPAL ACTIVITIES (Continued)

*Exclusive consultation and service agreement.* In July 2015, Lequan entered into exclusive consultation and service agreements with Foshan Viomi and Beijing Viomi respectively to enable Lequan to receive substantially all of the economic benefits of the VIEs. Under the exclusive consultation and service agreements, Lequan has the exclusive right to provide or designate any entity affiliated with it to provide VIEs the technical and business support services, including information technology support, hardware management and updates, software development, maintenance and updates and other operating services. The exclusive consultation and service agreement could be indefinitely effective unless a written agreement is signed by all parties to terminate it or a mandatory termination is requested by PRC laws or regulations. The exclusive consultation and service agreement was effective in July 2015. The consultation and service agreement will remain effective until all equity interests and assets in Foshan Viomi and Beijing Viomi are sold to Lequan or the party designated by Lequan. Under this arrangement, Lequan has the sole discretion to receive an annual service fee at an amount up to 100% of the annual net income of Foshan Viomi and Beijing Viomi. In addition, Lequan is entitled to receive certain other technical service fees at the amount mutually agreed upon by Lequan and the respective VIE.

*Equity pledge agreement.* Pursuant to the equity pledge agreements in July 2015 among Foshan Viomi, Beijing Viomi, all of their shareholders and Lequan, all shareholders of Foshan Viomi and Beijing Viomi agreed to pledge their equity interests in Foshan Viomi or Beijing Viomi to Lequan to secure the performance of the VIEs' obligations under the existing exclusive option agreement, shareholder voting proxy agreement, exclusive consulting and service agreement and also the equity pledge agreement. The Pledge will remain binding until Foshan Viomi, Beijing Viomi and their shareholders discharge all their obligations under the contractual agreements.

*Exclusive option agreement.* Pursuant to the exclusive option agreements entered into in July 2015 among Lequan, Foshan Viomi, Beijing Viomi and their shareholders, the shareholders of Foshan Viomi and Beijing Viomi are obligated to sell their equity interest to Lequan. Lequan has the exclusive and irrevocable right to purchase, or cause the shareholders of Foshan Viomi and Beijing Viomi to sell to the party designated by Lequan, in Lequan's sole discretion, all of the shareholders' equity interests or any assets in Foshan Viomi and Beijing Viomi when and to the extent that applicable PRC law permits Lequan to own such equity interests and assets in Foshan Viomi and Beijing Viomi. The price to be paid by Lequan or any party designated by Lequan will be the minimum amount of consideration permitted by applicable PRC law at the time when such transaction occurs. All of the shareholders promised and agreed that they will refund the consideration once received to Lequan or any party designated by Lequan within 10 working days. Also, the shareholders of Foshan Viomi and Beijing Viomi should try their best to help Foshan Viomi and Beijing Viomi without the Lequan's prior written consent. The exclusive option agreement will remain effective until all equity interests and assets in Foshan Viomi and Beijing Viomi are sold to Lequan or the party designated by Lequan.

*Shareholder voting proxy agreement.* On July 21, 2015, all of the shareholders of Foshan Viomi and Beijing Viomi have executed a shareholder voting proxy agreement with Lequan, Foshan Viomi and Beijing Viomi, whereby all of the shareholders irrevocably appoint and constitute the person designated by

### NOTES TO THE CONSOLIDATED FINANCIAL STATEMENTS (Continued)

### FOR THE YEARS ENDED DECEMBER 31, 2016 AND 2017

#### (Amounts in thousands except for number of shares and per share data)

### 1. ORGANIZATION AND PRINCIPAL ACTIVITIES (Continued)

Lequan as their attorney-in-fact to exercise on their behalf any and all rights that the shareholders have in respect of their equity interests in Foshan Viomi and Beijing Viomi. The shareholder voting proxy agreement will be indefinitely effective unless all parties decide to terminate it by written agreement.

Management therefore concluded that the Company, through its PRC subsidiary and the above contractual arrangements, has the power to direct the activities that most significantly impact the VIEs' economic performance, bears the risks of and enjoys the rewards normally associated with ownership of the VIEs, and therefore the Company is the ultimate primary beneficiary of these VIEs. Consequently, the financial results of the VIEs were included in the Group's consolidated financial statements.

### Risks in relation to VIE structure

The Company believes that the contractual arrangements between Lequan and its VIEs and their respective shareholders are in compliance with PRC laws and regulations and are legally enforceable. However, uncertainties in the PRC legal system could limit Lequan's ability to enforce the contractual arrangements. If the legal structure and contractual arrangements were found to be in violation of PRC laws and regulations, the PRC government could:

- revoke the business and operating licenses of the Company's PRC subsidiary and VIEs;
- · discontinue or restrict the operations of any related-party transactions between the Company's PRC subsidiary and VIEs;
- limit the Group's business expansion in China by way of entering into contractual arrangements;
- impose fines or other requirements with which the Company's PRC subsidiary and VIEs may not be able to comply;
- impose additional conditions or requirements with which the Group may not be able to comply;
- take other regulatory or enforcement actions against the Group that could be harmful to the Group's business or
- require the Company or the Company's PRC subsidiary or VIEs to restructure the relevant ownership structure or operations.

The Company's ability to conduct its business may be negatively affected if the PRC government were to carry out any of the aforementioned actions. As a result, the Company may not be able to consolidate its VIEs in its consolidated financial statements as it may lose the ability to exert effective control over the VIEs and their respective shareholders and it may lose the ability to receive economic benefits from the VIEs. The Company, however, does not believe such actions would result in the liquidation or dissolution of the Company, its PRC subsidiary or VIEs.

Mr. Chen is the largest shareholder of Foshan Viomi and Beijing Viomi, and Mr. Chen is also the largest beneficiary owner of the Company. The interests of Mr. Chen as the largest beneficiary owner of the VIEs may differ from the interests of the Company as a whole, since Mr. Chen is only one of the beneficiary shareholders of the Company. The Company cannot assert that when conflicts of interest arise, Mr. Chen will act in the best interests of the Company or that conflicts of interests will be resolved in the

#### NOTES TO THE CONSOLIDATED FINANCIAL STATEMENTS (Continued)

### FOR THE YEARS ENDED DECEMBER 31, 2016 AND 2017

### (Amounts in thousands except for number of shares and per share data)

### 1. ORGANIZATION AND PRINCIPAL ACTIVITIES (Continued)

Company's favor. Currently, the Company does not have existing arrangements to address potential conflicts of interest Mr. Chen may encounter in his capacity as a beneficial owner and director of the VIEs, on the one hand, and as a beneficial owner and director of the Company, on the other hand. The Company relies on Mr. Chen, as a director and executive officer of the Company, to fulfill his fiduciary duties and abide by laws of the PRC and Cayman Islands and act in the best interest of the Company. If the Company cannot resolve any conflicts of interest or disputes between the Company and Mr. Chen, the Company would have to rely on legal proceedings, which could result in disruption of its business, and there is substantial uncertainty as to the outcome of any such legal proceedings.

In addition, the other current shareholder of Foshan Viomi and Beijing Viomi is also a beneficial owner of the Company and therefore have no current interest in seeking to act contrary to the contractual arrangements. However, to further protect the investors' interest from any risk that the shareholders of the Foshan Viomi and Beijing Viomi may act contrary to the contractual arrangements, the Company, through Lequan, entered into a shareholder voting proxy agreement with all of the shareholders of Foshan Viomi and Beijing Viomi in July 2015. Through the shareholder voting proxy agreement, all shareholders of Foshan Viomi and Beijing Viomi.

In January 2015, the Ministry of Commerce ("MOFCOM"), released for public comment a proposed PRC law, the Draft Foreign Investment Enterprises ("FIE") Law, that appears to include VIEs within the scope of entities that could be considered to be FIEs, that would be subject to restrictions under existing PRC law on foreign investment in certain categories of industry. Specifically, the Draft FIE Law introduces the concept of "actual control" for determining whether an entity is considered to be an FIE. In addition to control through direct or indirect ownership or equity, the Draft FIE Law includes control through contractual arrangements within the definition of "actual control". If the Draft FIE Law is passed by the People's Congress of the PRC and goes into effect in its current form, these provisions regarding control through contractual arrangements could be construed to include the Group's contractual arrangements with its VIEs, and as a result, the Group's VIEs could become explicitly subject to the current restrictions on foreign investment in certain categories of industry. The Draft FIE Law includes provisions that would exempt from the definition of FIEs where the ultimate controlling shareholders are either entities organized under PRC law or individuals who are PRC citizens. The Draft FIE Law is silent as to what type of enforcement action might be taken against existing VIE, that operates in restricted or prohibited industries and is not controlled by entities organized under PRC law or individuals who are PRC citizens. If the restrictions and prohibitions on FIEs included in the Draft FIE Law are enacted and enforced in their current form, the Group's ability to use the contractual arrangements with its VIEs and the Group's ability to conduct business through the VIEs could be severely limited.

The following table sets forth the assets, liabilities, results of operations and cash flows of the VIEs and its subsidiaries taken as a whole, which were included in the Group's consolidated balance sheets and

# NOTES TO THE CONSOLIDATED FINANCIAL STATEMENTS (Continued)

# FOR THE YEARS ENDED DECEMBER 31, 2016 AND 2017

# (Amounts in thousands except for number of shares and per share data)

# 1. ORGANIZATION AND PRINCIPAL ACTIVITIES (Continued)

consolidated statements of comprehensive (loss) income. Transactions between the VIEs and its subsidiaries are eliminated in the financial information presented below:

	As of Dece 2016	ember 31, 2017
	RMB	RMB
Cash and cash equivalents	88,333	210,280
Accounts receivable from third parties (net of allowance of nil and nil as of December 31, 2016 and 2017, respectively)	_	4,348
Accounts receivable from a related party (net of allowance of nil and nil as of December 31, 2016 and 2017, respectively)	45,021	249,548
Other receivables from related parties (net of allowance of nil and nil as of December 31, 2016 and 2017, respectively)	475	24,160
Inventories	24,196	50,692
Prepaid expenses and other current assets	14,424	22,986
Total current assets	172,449	562,014
Property, plant and equipment, net	3,532	3,086
Deferred tax assets	2,247	3,048
Total non-current assets	5,779	6,134
Total assets	178,228	568,148
Accounts payable	73,029	291,643
Advances from customers	7,703	27,015
Amounts due to related parties	32,274	35,953
Accrued expenses and other liabilities	18,158	60,953
Income tax payables		11,612
Total current liabilities	131,164	427,176
Accrued expenses and other liabilities		460
Total non-current liabilities	_	460
Total liabilities	131,164	427,636

	Year ei	
	Decemb	
	2016	2017
	RMB	RMB
Revenue	312,523	873,083
Net income	16,295	92,159
Net cash provided by operating activities	13,146	123,182
Net cash used in investing activities	(1,609)	(1,234)
Net cash provided by financing activities	12,999	—

### NOTES TO THE CONSOLIDATED FINANCIAL STATEMENTS (Continued)

### FOR THE YEARS ENDED DECEMBER 31, 2016 AND 2017

#### (Amounts in thousands except for number of shares and per share data)

#### 2. SIGNIFICANT ACCOUNTING POLICIES

### (a) Basis of presentation

The consolidated financial statements of the Group have been prepared in accordance with accounting principles generally accepted in the United States of America ("U.S. GAAP") to reflect the financial position, results of operations and cash flows of the Group. Significant accounting policies followed by the Group in the preparation of the consolidated financial statements are summarized below.

### (b) Consolidation

The Group's consolidated financial statements include the financial statements of the Company, its subsidiaries and VIEs for which the Company or its subsidiary is the primary beneficiary. All transactions and balances among the Company, its subsidiaries and VIEs have been eliminated upon consolidation.

A subsidiary is an entity in which the Company, directly or indirectly, controls more than one half of the voting powers; or has the power to appoint or remove the majority of the members of the board of directors; or to cast a majority of votes at the meeting of directors; or has the power to govern the financial and operating policies of the investee under a statute or agreement among the shareholders or equity holders.

A VIE is an entity in which the Company, or its subsidiary, through contractual agreements, bears the risks of, and enjoys the rewards normally associated with ownership of the entity, and therefore the Company or its subsidiary is the primary beneficiary of the entity. In determining whether the Company or its subsidiaries are the primary beneficiary, the Company considered whether it has the power to direct activities that are significant to the VIE's economic performance, and also the Company's obligation to absorb losses of the VIE that could potentially be significant to the VIE. Lequan and ultimately the Company hold all the variable interests of the VIE and has been determined to be the primary beneficiary of the VIE.

#### (c) Use of estimates

The preparation of consolidated financial statements in conformity with U.S. GAAP requires management to make estimates and assumptions that affect the amounts reported and disclosed in the consolidated financial statements and accompanying notes. Significant accounting estimates reflected in the Group's consolidated financial statements include inventory valuation, product warranties, share-based compensation, fair value of preferred shares, and the valuation allowance for deferred tax assets and income tax. Actual results could differ from those estimates, and such differences may be material to the consolidated financial statements.

#### (d) Foreign currency translation

The Group uses Renminbi ("RMB") as its reporting currency. The functional currency of the Company and its subsidiary incorporated in Hong Kong is United States dollar ("US\$"), while the functional currency of the Group's entities in the PRC is RMB, which is their respective local currency. In the consolidated financial statements, the financial information of the Company and its subsidiary in Hong Kong, which use US\$ as their functional currency, have been translated into RMB. Assets and liabilities

### NOTES TO THE CONSOLIDATED FINANCIAL STATEMENTS (Continued)

### FOR THE YEARS ENDED DECEMBER 31, 2016 AND 2017

#### (Amounts in thousands except for number of shares and per share data)

### 2. SIGNIFICANT ACCOUNTING POLICIES (Continued)

are translated at the exchange rates on the balance sheet date, equity amounts are translated at historical exchange rates, and revenues, expenses, and incomes are translated using the average exchange rate for the period. Translation adjustments arising from these are reported as foreign currency translation adjustments and are shown as a component of other comprehensive (loss) income in the statement of comprehensive (loss) income.

### (e) Convenience Translation

Translations of balances in the consolidated balance sheets, consolidated statements of comprehensive (loss) income and consolidated statements of cash flows from RMB into US\$ as of and for the year ended December 31, 2017 are solely for the convenience of the reader and were calculated at the noon buying rate of US\$1.00 = RMB6.6171 on June 29, 2018 as set forth in the H.10 statistical release of the U.S. Federal Reserve Board. No representation is made that the RMB amounts could have been, or could be, converted, realized or settled into US\$ at that rate on December 31, 2017, or at any other rate.

### (f) Cash and cash equivalents

Cash includes currency on hand and deposits held by financial institutions that can be added to or withdrawn without limitation. Cash equivalents represent short-term and highly liquid investments placed with banks, and all highly liquid investments with original maturities of three months or less, which have both of the following characteristics:

- i) Readily convertible to known amounts of cash throughout the maturity period;
- ii) So near their maturity that they present insignificant risk of changes in value because of changes in interest rates.

#### (g) Accounts receivable

Accounts receivable are stated at the historical carrying amount net of allowance for doubtful accounts. The Group uses specific identification in providing for bad debts when facts and circumstances indicate that collection is doubtful and a loss is probable and estimable. If the financial conditions of its customers were to deteriorate, resulting in an impairment of their ability to make payments, additional allowance may be required.

The Company maintains an allowance for doubtful accounts which reflects its best estimate of amounts that potentially will not be collected. The Company determines the allowance for doubtful accounts on an individual basis taking into consideration various factors including but not limited to historical collection experience and credit-worthiness of the debtors as well as the age of the individual receivables balance. Additionally, the Company makes specific bad debt provisions based on any specific knowledge the Company has acquired that might indicate that an account is uncollectible. The facts and circumstances of each account may require the Company to use substantial judgment in assessing its collectability.

### NOTES TO THE CONSOLIDATED FINANCIAL STATEMENTS (Continued)

## FOR THE YEARS ENDED DECEMBER 31, 2016 AND 2017

#### (Amounts in thousands except for number of shares and per share data)

### 2. SIGNIFICANT ACCOUNTING POLICIES (Continued)

### (h) Inventories

The Group procures certain key raw materials and components from suppliers and send the materials to contract manufacturers for manufacture. The Group receives the finished goods from the contract manufacturers. Therefore, inventories of the Group consist of raw materials and finished goods. Inventories are stated at the lower of cost or net realizable value on a weighted average basis. Inventory costs include expenses that are directly or indirectly incurred in the purchase, and production of manufactured product for sale. Expenses include the cost of materials, consignment manufacturing cost and other direct costs. Cost is determined using the weighted average method. The Group assesses the valuation of inventory and periodically writes down the value for estimated excess and obsolete inventory based upon the product life-cycle. Write downs are recorded in cost of revenues in the consolidated statements of comprehensive (loss) income.

### (i) Property, plant and equipment, net

Property, plant and equipment are carried at cost less accumulated depreciation and impairment, if any. Depreciation is calculated on a straight-line basis over the following estimated useful lives and residual value. Residual rate is determined based on the economic value of the property and equipment at the end of the estimated useful lives as a percentage of the original cost.

	Estimated useful lives	Residual rate
Computers and equipment	3 years	5%
Vehicle	4 years	5%

- .. .

Expenditures for maintenance and repairs are expensed as incurred. The gain or loss on the disposal of property and equipment is the difference between the net sales proceeds and the carrying amount of the relevant assets and is recognized in the consolidated statements of comprehensive (loss) income.

#### (j) Leases

Leases where substantially all the rewards and risks of ownership of assets remain with the lessor are accounted for as operating leases. Rental expenses is recognized from the date of initial possession of the leased property on a straight-line basis over the term of the lease. Rental expenses incurred by the Group were RMB0.4 million and RMB1.1 million for the years ended December 31, 2016 and 2017, respectively.

The Group has no capital leases for any of the periods presented.

#### (k) Mezzanine equity

Mezzanine equity represents the Series A Preferred Shares and Class B Ordinary Shares issued by the Company. The Series A Preferred Shares and Class B Ordinary Shares are redeemable at the holders' option any time after a certain date and were contingently redeemable upon the occurrence of certain liquidation events outside of the Company's control. Therefore, the Group classifies the Series A Preferred Shares and Class B Ordinary Shares as mezzanine equity (Note 12).

### NOTES TO THE CONSOLIDATED FINANCIAL STATEMENTS (Continued)

## FOR THE YEARS ENDED DECEMBER 31, 2016 AND 2017

### (Amounts in thousands except for number of shares and per share data)

### 2. SIGNIFICANT ACCOUNTING POLICIES (Continued)

In accordance with ASC 480-10, the mezzanine equity was initially measured based on its fair value at date of issue. Since the Series A Preferred Shares and Class B Ordinary Shares will be redeemable at the holder's option 5 years from issuance if the Series A Preferred Shares and Class B Ordinary Shares are not converted, either voluntarily or automatically upon a qualified initial public offering ("Qualified IPO"). The Company accretes changes in the redemption value over the period from the date of issuance to the earliest redemption date of the instrument using the interest method.

Moreover, according to ASC-480-10-S99-2, where fair value at date of issue is less than the mandatory redemption amount, the carrying amount shall be increased by periodic accretions, using the interest method, so that the carrying amount will equal the mandatory redemption amount at the mandatory redemption date. Increase in carrying amount shall be recorded as charges against retained earnings or, in the absence of retained earnings, by charges against additional paid-in capital. As such, the accretion to the carrying amount of preferred share is recognized at minimum rate per annum of issuance price and plus the dividend declared.

### (l) Revenue recognition

In May 2014, the FASB issued ASU No. 2014-09, "Revenue from Contracts with Customers (Topic 606)" ("ASU 2014-09") and subsequently, the FASB issued several amendments which amends certain aspects of the guidance in ASC 2014-09 (ASU No. 2014-09 and the related amendments are collectively referred to as "ASC 606"). According to ASC 606, revenue is recognized when control of the promised good or service is transferred to the customers, in an amount that reflects the consideration the Group expects to be entitled to in exchange for those goods or services. The Group will enter into contracts that can include various combinations of products and services, which are generally capable of being distinct and accounted for as separate performance obligations. Revenue is recognized net of allowances for returns and any taxes collected from customers, which are subsequently remitted to governmental authorities. The Group adopted ASC 606 for all periods presented.

The Group's revenue is primary derived from (i) IoT-enabled smart home products including the flagship smart water purification systems, smart kitchen products, and other smart products, (ii) consumable products complementary to the Group's IoT smart home products, such as water purifier filters, (iii) others including the sales of other related household products such as water quality meters, water filter pitchers, stainless steel insulated water bottles, among others as well as service fees from rendering of installation services. Refer to Note 9 to the consolidated financial statements for disaggregation of the Group's revenue by type of product and service for the years ended December 31, 2016 and 2017.

The Group conducts its business through various contractual arrangements, including:

 Cooperation with Xiaomi Telecommunication Technology Co., Ltd. ("Xiaomi Telecommunication Technology"). Under the cooperation agreement, entered between the Group and Xiaomi Telecommunication Technology, the Group is responsible for design, research, development, production and delivery of certain types of water purifiers and affiliated products using the brand name of "Xiaomi" ("Xiaomi-branded products"), and Xiaomi Telecommunication Technology is

### NOTES TO THE CONSOLIDATED FINANCIAL STATEMENTS (Continued)

## FOR THE YEARS ENDED DECEMBER 31, 2016 AND 2017

### (Amounts in thousands except for number of shares and per share data)

### 2. SIGNIFICANT ACCOUNTING POLICIES (Continued)

then responsible for commercial distributions and terminal sales of the products supplied by the Group.

Sales through the Group's own and other sales channels, including online stores of the Group, online platforms, and offline experience stores operated by the Group's third-party network distributors. Under the cooperation agreements with offline experience stores and their operators, the Group produces final products using its own brand name ("Viomibranded products") and sells the products to the stores, who are responsible for commercial distribution and subsequent sales to end users of the Group's products. The Group also conducts online direct sales to end users of the Group's products through several online platforms, including both self-owned and other online platforms. Under the cooperation agreements entered between the Group and the online platforms, the platforms' responsibilities are limited to offering an online marketplace that enables the Group to sell the products to end customers, while the Group is primarily obligated in a sales transaction, is subject to inventory risk and has latitude in determining prices. Upon successful sales through the online platforms, the Group will pay the online platforms pre-determined amounts or fixed rate commission fees based on the sales amounts. Commission fees are recognized as selling expenses at the point of acceptance of products by end customers after delivery, net of estimated return allowance.

The following table disaggregates the Group's revenue by type of contract for the years ended December 31, 2016 and 2017:

Year e Decemi	
2016 RMB	2017 RMB
299,827	739,464
280,501	654,950
19,326	84,514
12,747	133,755
312,574	873,219
	Decemi 2016 RMB 299,827 280,501 19,326 12,747

## 1) Cooperation with Xiaomi Telecommunication Technology

In 2016 and 2017, the Group generated a majority of its revenues from sales of exclusively designed and manufactured Xiaomi-branded water purifiers and affiliated products to Xiaomi Telecommunication Technology.

The arrangement includes two installment payments. The first installment is priced to recover the costs incurred by the Group in developing, producing and shipping the products to this customer and is due from the customer to the Group upon acceptance by the customer after delivery. The Group is also entitled to receive a potential second installment payment calculated as 50 percent of the future gross

### NOTES TO THE CONSOLIDATED FINANCIAL STATEMENTS (Continued)

## FOR THE YEARS ENDED DECEMBER 31, 2016 AND 2017

#### (Amounts in thousands except for number of shares and per share data)

### 2. SIGNIFICANT ACCOUNTING POLICIES (Continued)

profits from commercial sales made by this customer. Accordingly, the Group determines the sales price as the fixed first installment payment plus the variable second installment payment to the extent that it is probable that revenue reversal will not occur when settling with the customer subsequently. The Group estimates the variable consideration using the expected value method. In assessing the variable second installment payment, the Group takes into consideration of the historical experience with that customer, that customer's sales price of the same or similar products as at the report date as well as the recent market trend. For the years ended December 31, 2016 and 2017, net revenues earned from second installment payment arrangement were RMB45,726 and RMB110,984, respectively.

Revenue from Xiaomi Telecommunication Technology is recognized upon acceptance by this customer after delivery, which is considered at the time the control of the products is transferred to Xiaomi Telecommunication Technology. Revenue from Xiaomi Telecommunication Technology does not meet the criteria to be recognized over time since 1) even if the products use "Xiaomi" brand, it does not require significant rework to make them suitable to be sold to other customers, 2) under the cooperation agreement, the Group does not have the right of payment for the work performed to date.

### 2) Sales through the Group's own and other sales channels

The Group recognizes revenue for each of the distinct performance obligations identified in accordance with the applicable revenue recognition method relevant for that obligation. Revenue relating to the sales of products is recognized upon acceptance by customer after delivery, and revenue relating to the installation service is recognized when the service is rendered. Certain products including Viomi-branded water purifiers require installation before being ready for use. For such products sold through the online store of the Group, online platforms, and offline experience stores operated by the Group's third-party network distributors, the end customers have the right without expiry date, not the obligation, to ask the Group to provide installation services are not inputs into a combined item the end customer has contracted to receive and the Group can fulfill its promise to transfer each of the products or services separately and does not provide any significant integration, modification, or customization services. However, customers do not always exercise their rights to ask the Group to provide installation services as the installation services. The Group estimates the breakage portion based on historical customers' requests for provision of installation services after the customers' acceptance of products and recognizes estimated breakage as revenue in proportion to the pattern of rights exercised by end customers. The assessment of estimated breakage would be updated on a quarterly basis. Changes in estimated breakage should be accounted for by adjusting contract liabilities to reflect the remaining rights expected to be exercised. Judgment is required to determine standalone selling price for each distinct performance obligation and the Group then allocates the arrangement consideration to the separate accounting of each distinct performance obligation and the Group then allocates the arrangement consideration to the separate accounting of each distinct performance obligation and the Group then allocat

#### NOTES TO THE CONSOLIDATED FINANCIAL STATEMENTS (Continued)

## FOR THE YEARS ENDED DECEMBER 31, 2016 AND 2017

### (Amounts in thousands except for number of shares and per share data)

### 2. SIGNIFICANT ACCOUNTING POLICIES (Continued)

installation service. For the standalone selling price of the installation services, The Group determines it by referring to actual costs charged by the third-party vendors which are engaged by the Group for provision of installation services, plus an estimated profit margin of 5% based on consideration of both company specific and relevant market factors.

The Group recognizes revenue for each of the distinct performance obligations identified in accordance with the applicable revenue recognition method relevant for that obligation. Revenue relating to the sales of products is recognized upon acceptance by customer after delivery, and revenue relating to the installation service is recognized when the service is rendered.

### 3) Sales returns and sales incentives

Except for quality problem of the products, the Group does not allow any other reasons for sales return to Xiaomi Telecommunication Technology or sales through offline sales channels. While pursuant to consumer protection law, the Group's end customer have an unconditional right to return the products purchased through online platforms within 7 days. The Group bases its estimates of sales return on historical results, taking into consideration the type of customers, the type of transactions and the specifics of each arrangement. For the years ended December 31, 2016 and 2017, the amount of sales return was insignificant. The Group may provide sales incentives in the forms of discounts or cash to end customers through online platforms in a bundle transaction and revenue, recognized on a net basis after such sales incentives, are allocated based on the relative standalone selling prices for respective products. Besides, the Group may also provide sales rebates to certain third-party network distributors considering the contracted rebate rates and estimated sales volume based on historical experience, and reduce revenues recognized. For the years ended December 31, 2016 and 2017, the amount of sales rebate was insignificant.

### 4) Warranty

The Group offers product warranty pursuant to standard product quality required by consumer protection law. The warranty period is calculated starting from the date when products are sold to the end customers. The Group has the obligation, at the customer's sole discretion, to either repair or replace the defective product. The customers cannot separately purchase the warranty and the warranty doesn't provide the customer with additional service other than assurance that the product will function as expected. Therefore, these warranties are accounted for in accordance with ASC 460 Guarantees. At the time revenue is recognized, an estimate of warranty expenses is recorded. The reserves established are regularly monitored based upon historical experience and any actual claims charged against the reserve. Warranty reserves are recorded as cost of revenues.

#### 5) Value added taxes

Value added taxes ("VAT") on sales is calculated at 17% on revenue from products. The Group reports revenue net of VAT. Subsidiaries and VIEs that are VAT general tax payers are allowed to offset qualified VAT paid against their output VAT liabilities.

### NOTES TO THE CONSOLIDATED FINANCIAL STATEMENTS (Continued)

### FOR THE YEARS ENDED DECEMBER 31, 2016 AND 2017

#### (Amounts in thousands except for number of shares and per share data)

### 2. SIGNIFICANT ACCOUNTING POLICIES (Continued)

### 6) Contract balances

Only several customers are entitled to a credit term. As the expected length of time between when the Group transfers the promised products to several customers and when they pay for those products is short and there is no difference between the amount of promised consideration and the cash selling price of the promised products, therefore, the Group concludes that the contracts with several customers generally do not include a significant financing component. The allowance for doubtful accounts reflects the Group's best estimate of probable losses inherent in the accounts receivable balance. The Group determines the allowance based on known troubled accounts, historical experience, and other currently available evidence. There was no activity in the allowance for doubtful accounts for the years presented as several customers are of a good credit reputation and always make the payment timely upon their acceptance of products.

The opening balance of accounts receivable from several customers as of January 1, 2016 was RMB11,937. As of December 31, 2016 and 2017, accounts receivable from several customers were RMB45,021 and RMB253,896, respectively.

Contract liabilities consist of deferred revenue related to end customers' remaining rights expected to be exercised for asking for the Group's provision of installation services for certain products, where there is still an obligation to be provided by the Group, which will be recognized as revenue when all of the revenue recognition criteria are met.

The opening balance of deferred revenue as of January 1, 2016 was nil. As of December 31, 2016 and 2017, deferred revenue were RMB29 and RMB146, respectively. During the years ended December 31, 2016 and 2017, the Group recognized revenue of installation services amounted to RMB57 and RMB716, respectively, which was included in the corresponding contract liability balance at the beginning of the years. The Group expects to recognize approximately RMB146 of the unearned amount for the Group's remaining performance obligations related to installation services in 2018.

During the years ended December 31, 2016 and 2017, the Group does not have any arrangement where the performance obligations have already been satisfied in the past period, but the corresponding revenue is only recognized in a later period.

### (m) Cost of revenues

Cost of revenues consists primarily of material costs, warranty, consignment manufacturing cost, salaries and benefits for staff engaged in production activities and related expenses that are directly attributable to the production of products.

### (n) Research and development expenses

Research and development expenses primarily consist of salaries and benefits as well as share-based compensation for research and development personnel, materials, general expenses and depreciation expenses associated with research and development activities.

#### NOTES TO THE CONSOLIDATED FINANCIAL STATEMENTS (Continued)

## FOR THE YEARS ENDED DECEMBER 31, 2016 AND 2017

#### (Amounts in thousands except for number of shares and per share data)

### 2. SIGNIFICANT ACCOUNTING POLICIES (Continued)

### (o) Selling and marketing expenses

Selling and marketing expenses consist primarily of (i) advertising and market promotion expenses, (ii) shipping expenses and (iii) salaries and welfare for sales and marketing personnel. The advertising and market promotion expenses amounted to RMB3,063 and RMB39,638 for the years ended December 31, 2016 and 2017, respectively. The shipping expenses amounted to RMB2,633 and RMB20,044 for the years ended December 31, 2016 and 2017, respectively.

### (p) General and administrative expenses

General and administrative expenses consist primarily of (i) share-based compensation for management and administrative personnel, and (ii) salaries and welfare for general and administrative personnel.

#### (q) Government subsidies

Government subsidies represent government grants received from local government authorities to encourage the Group's technology and innovation. The Group records such government subsidies as other income in the consolidated statements of comprehensive (loss) income when it has fulfilled all of its obligation related to the subsidy. The Group recorded RMB140 and RMB1,278 of subsidy income for the years ended December 31, 2016 and 2017, respectively.

### (r) Employee benefits

#### PRC Contribution Plan

Full time employees of the Group in the PRC participate in a government mandated defined contribution plan, pursuant to which certain pension benefits, medical care, employee housing fund and other welfare benefits are provided to the employees. Chinese labor regulations require that the PRC subsidiary and VIEs of the Group make contributions to the government for these benefits based on certain percentages of the employees' salaries, up to a maximum amount specified by the local government. The Group has no legal obligation for the benefits beyond the contributions made. The total amounts of such employee benefit expenses, which were expensed as incurred, were approximately RMB3,199 and RMB8,016 for the years ended December 31, 2016 and 2017, respectively.

### (s) Share-based compensation

Share-based compensation expenses arise from share based awards, mainly including Restricted Shares held by the Founder or held by the Founder on behalf of certain key management founders and share options for the purchase of ordinary shares. The Company accounts for share-based awards granted to the Founder and employees in accordance with ASC 718 Stock Compensation.

Before the Reorganization, the Restricted Shares held by the Founders were subject to a repurchase feature under which Xiaomi shall purchase the interest held by Founders at the original investment amount if the Founders voluntarily terminate their employment with Foshan Viomi. The Restricted Shares were classified as equity classified awards as the underlying shares of the awards are ordinary shares of

### NOTES TO THE CONSOLIDATED FINANCIAL STATEMENTS (Continued)

### FOR THE YEARS ENDED DECEMBER 31, 2016 AND 2017

### (Amounts in thousands except for number of shares and per share data)

#### 2. SIGNIFICANT ACCOUNTING POLICIES (Continued)

Foshan Viomi and the awards do not contain any of the characteristics of liability awards described in ASC718. The Restricted Shares are accounted for as share-based compensation based on the grant date fair value over the vesting period.

After the Reorganization completed in July 2015, the repurchase feature remains, however, it became the Company's right, and not the obligation to repurchase. With respect to the remaining unvested interest granted to the Founder on behalf of certain key management founders, the underlying shares changed from ordinary shares of Foshan Viomi to Class A Ordinary Shares of the Company. These shares remain to be equity classified awards as they do not contain any characteristics of a liability award and were continually accounted for as share-based compensation based on the grant date fair value over the remaining vesting period. With respect to the remaining unvested interest granted to the Founder, the underlying shares changed from ordinary shares of Foshan Viomi to redeemable Class B Ordinary Shares of the Company, which are redeemable convertible shares. These awards have been reclassified as liability classified awards as the underlying Class B Ordinary Shares are redeemable at a fixed price plus 6% interest per year at the option of the holder if there is no qualified IPO after a certain period of time. According to ASC718, such awards effectively consist of: (1) a liability component representing the Company's obligation to pay the redemption price if the holder chooses to redeem, and (2) an equity component representing the fair value of the upside potential of the Class B Ordinary Shares, measured using an option pricing model. At the time of the modification, the Company compared the fair value of the liability component and the equity component immediately after the modification. The incremental compensation amount is recording to vert the remaining vesting period. The amount related to the liability component is recorded as a liability measured at the redemption price, subsequently accreted at 6% per year to reflect the increase in redemption price over time according to the Class B Ordinary Shares are converted to Class A ordinary shares at which time, the redemption feature would expire.

For share options for the purchase of ordinary shares granted to employees determined to be equity classified awards, the related share-based compensation expenses are recognized in the consolidated financial statements based on their grant date fair values which are calculated using the binomial option pricing model. The determination of the fair value is affected by the share price as well as assumptions regarding a number of complex and subjective variables, including the expected share price volatility, actual and projected employee share option exercise behavior, risk-free interest rates and expected dividends. The fair value of the ordinary shares is assessed using the income approach/discounted cash flow method, with a discount for lack of marketability, given that the shares underlying the awards were not publicly traded at the time of grant. Share-based compensation expenses are recorded net of estimated forfeitures using graded-vesting method during the service period requirement, such that expenses are recorded only for those share-based awards that are expected to ultimately vest.

#### (t) Income taxes

Current income taxes are provided on the basis of net income for financial reporting purposes, adjusted for income and expense items which are not assessable or deductible for income tax purposes, in accordance with the regulations of the relevant tax jurisdictions. Deferred income taxes are accounted for

### NOTES TO THE CONSOLIDATED FINANCIAL STATEMENTS (Continued)

## FOR THE YEARS ENDED DECEMBER 31, 2016 AND 2017

### (Amounts in thousands except for number of shares and per share data)

### 2. SIGNIFICANT ACCOUNTING POLICIES (Continued)

using an asset and liability method. Under this method, deferred income taxes are recognized for the tax consequences of temporary differences by applying enacted statutory rates applicable to future years to differences between the financial statement carrying amounts and the tax bases of existing assets and liabilities. The tax base of an asset or liability is the amount attributed to that asset or liability for tax purpose. The effect on deferred taxes of a change in tax rates is recognized in statement of comprehensive (loss) income in the period of change. A valuation allowance is provided to reduce the amount of deferred tax assets if it is considered more likely than not that some portion of, or all of the deferred tax assets will not be realized.

### Uncertain tax positions

The guidance on accounting for uncertainties in income taxes prescribes a more likely than not threshold for financial statement recognition and measurement of a tax position taken or expected to be taken in a tax return. Guidance was also provided on the recognition of income tax assets and liabilities, classification of current and deferred income tax assets and liabilities, accounting for interest and penalties associated with tax positions, accounting for income taxes in interim periods, and income tax disclosures. Significant judgment is required in evaluating the Group's uncertain tax positions and determining its provision for income taxes. The Group recognizes interests and penalties, if any, under accrued expenses and other current liabilities on its balance sheet and under other expenses in its statement of comprehensive (loss) income. The Group did not recognize any interest and penalties associated with uncertain tax positions for the years ended December 31, 2016 and 2017. As of December 31, 2016 and 2017, the Group did not have any significant unrecognized uncertain tax positions.

#### (u) Comprehensive (loss) income

Comprehensive (loss) income consists of two components, net income and other comprehensive (loss) income, net of tax. Other comprehensive (loss) income refers to revenue, expenses, and gains and losses that are recorded as an element of stockholders' equity but are excluded from net income. The Group's other comprehensive (loss) income consists of foreign currency translation adjustments from its subsidiaries not using the RMB as their functional currency. Comprehensive (loss) income is reported in the consolidated statements of comprehensive (loss) income.

#### (v) Statutory reserves

The Company's subsidiaries and VIEs established in the PRC are required to make appropriations to certain non-distributable reserve funds.

In accordance with the laws applicable to the Foreign Investment Enterprises established in the PRC, the Company's subsidiaries registered as wholly-owned foreign enterprise have to make appropriations from their annual after-tax profits (as determined under generally accepted accounting principles in the PRC("PRC GAAP")) to reserve funds including general reserve fund, enterprise expansion fund and staff bonus and welfare fund. The appropriation to the general reserve fund must be at least 10% of the annual after-tax profits calculated in accordance with PRC GAAP. Appropriation is not required if the general

### NOTES TO THE CONSOLIDATED FINANCIAL STATEMENTS (Continued)

### FOR THE YEARS ENDED DECEMBER 31, 2016 AND 2017

### (Amounts in thousands except for number of shares and per share data)

#### 2. SIGNIFICANT ACCOUNTING POLICIES (Continued)

reserve fund has reached 50% of the registered capital of the company. Appropriations to the enterprise expansion fund and staff bonus and welfare fund are made at the respective company's discretion.

In addition, in accordance with the PRC Company Laws, the Group's VIEs registered as Chinese domestic company must make appropriations from its annual after-tax profits as determined under the PRC GAAP to non-distributable reserve funds including statutory surplus fund and discretionary surplus fund. The appropriation to the statutory surplus fund must be 10% of the annual after-tax profits as determined under PRC GAAP. Appropriation is not required if the statutory surplus fund has reached 50% of the registered capital of the company. Appropriation to the discretionary surplus fund is made at the discretion of the Company.

The use of the general reserve fund, enterprise expansion fund, statutory surplus fund and discretionary surplus fund are restricted to offsetting of losses or increasing of the registered capital of the respective company. The staff bonus and welfare fund is a liability in nature and is restricted to fund payments of special bonus to employees and for the collective welfare of all employees. None of these reserves are allowed to be transferred to the Company in terms of cash dividends, loans or advances, nor can they be distributed except under liquidation.

The Group's VIE, Foshan Viomi, made appropriation to these statutory reserve funds of RMB6,250 for the year ended December 31, 2017. As of December 31, 2017, Foshan Viomi's profit appropriation made to the reserve fund reached the maximum required amount of 50% of its registered capital.

#### (w) (Loss) Income per share

Basic (loss) income per share is computed by dividing net (loss) income attributable to ordinary shareholders, considering the accretion of redemption feature and cumulative dividend related to the Company's redeemable convertible preferred shares and Class B Ordinary Shares, and undistributed earnings allocated to redeemable convertible preferred shares, Class B Ordinary Shares and unvested Class A ordinary shares as unvested Class A ordinary shares are also entitled to participating dividends, by the weighted average number of ordinary shares outstanding during the period using the two-class method. Under the two-class method, net income is allocated between ordinary shares and other participating securities based on their participating rights. Net losses are not allocated to other participating securities if based on their contractual terms they are not obligated to share the losses.

Diluted (loss) income per share is calculated by dividing net (loss) income attributable to ordinary shareholders, as adjusted for the effect of dilutive ordinary equivalent shares, if any, by the weighted average number of ordinary and dilutive ordinary equivalent shares outstanding during the period. Ordinary equivalent shares consist of ordinary shares issuable upon the conversion of the redeemable convertible preferred and Class B Ordinary shares, using the if-converted method, and shares issuable upon the exercise of share options using the treasury stock method. Ordinary equivalent shares are not included in the denominator of the diluted (loss) income per share calculation when inclusion of such share would be anti-dilutive.

### NOTES TO THE CONSOLIDATED FINANCIAL STATEMENTS (Continued)

### FOR THE YEARS ENDED DECEMBER 31, 2016 AND 2017

#### (Amounts in thousands except for number of shares and per share data)

### 2. SIGNIFICANT ACCOUNTING POLICIES (Continued)

### (x) Related parties

Parties are considered to be related if one party has the ability, directly or indirectly, to control the other party or exercise significant influence over the other party in making financial and operating decisions. Parties are also considered to be related if they are subject to common control or significant influence, such as a family member or relative, shareholder, or a related corporation.

### (y) Segment reporting

Based on the criteria established by ASC 280 "Segment Reporting", the Group's chief operating decision maker has been identified as the Chairman of the Board of Directors/CEO, who reviews consolidated results of the Group when making decisions about allocating resources and assessing performance. The Group has internal reporting of revenue, cost and expenses by nature as a whole. Hence, the Group has only one operating segment. The Company is domiciled in the Cayman Islands while the Group mainly operates its businesses in the PRC and earns substantially all of the revenues from external customers attributed to the PRC.

#### (z) Newly issued accounting pronouncements

In January 2016, the FASB issued ASU 2016-01, "Financial Instruments—Overall (Subtopic 825-10)—Recognition and Measurement of Financial Assets and Financial Liabilities". ASU 2016-01 changes how entities measure certain equity investments and present changes in the fair value of financial liabilities measured under the fair value option that are attributable to their own credit. The guidance also changes certain disclosure requirements and other aspects of current U.S. GAAP. ASU 2016-01 is effective for fiscal years and interim periods within those years beginning after December 15, 2017. The Group does not expect the adoption of ASU 2016-01 to have a significant impact on consolidated financial statements and associated disclosures.

In February 2016, the FASB issued ASU No. 2016-02, "Leases (Topic 842)"("ASU 2016-02"), which requires lessees to recognize assets and liabilities for all leases with lease terms of more than 12 months on the balance sheet. Under the new guidance, the recognition, measurement, and presentation of expenses and cash flows arising from a lease by a lessee will depend on its classification as a finance or operating lease. The ASU 2016-02 is effective for annual and interim periods beginning after December 15, 2018 and early adoption is permitted on a modified retrospective basis. The Group is in the process of evaluating the impact of adopting this guidance.

In June 2016, the FASB issued ASU No. 2016-13 (ASU 2016-13), "Financial Instruments—Credit Losses", which introduces new guidance for credit losses on instruments within its scope. The new guidance introduces an approach based on expected losses to estimate credit losses on certain types of financial instruments, including, but not limited to, trade and other receivables, held-tomaturity debt securities, loans and net investments in leases. The new guidance also modifies the impairment model for available-for-sale debt securities and requires the entities to determine whether all or a portion of the unrealized loss on an available-for-sale debt security is a credit loss. The standard also indicates that entities may not use the length of time a security has been in an unrealized loss position as a factor in concluding whether a credit loss exists. The ASU 2016-13 is effective for public companies for fiscal years

#### NOTES TO THE CONSOLIDATED FINANCIAL STATEMENTS (Continued)

### FOR THE YEARS ENDED DECEMBER 31, 2016 AND 2017

### (Amounts in thousands except for number of shares and per share data)

### 2. SIGNIFICANT ACCOUNTING POLICIES (Continued)

beginning after December 15, 2019, and interim periods within those fiscal years. Early adoption is permitted for all entities for fiscal years beginning after December 15, 2018, including interim periods within those fiscal years. The Group is in the process of evaluating the impact of adopting this guidance.

In August 2016, the FASB issued ASU No. 2016-15, "Statement of Cash Flows (Topic 230): Classification of Certain Cash Receipts and Cash Payments (a consensus of the Emerging Issues Task Force)" ("ASU 2016-15"), which amends the guidance in ASC 230 on the classification of certain cash receipts and payments in the statement of cash flows. The ASU 2016-15 is effective for annual and interim periods beginning after December 15, 2017 and early adoption is permitted. The Group does not expect the adoption of ASU 2016-15 to have a significant impact on the consolidated financial statements and associated disclosures.

In November 2016, the FASB issued ASU No. 2016-18, "Statement of Cash Flows (Topic 230): Restricted Cash (a consensus of the FASB Emerging Issues Task Force)" ("ASU 2016-18"), which amends ASC 230 to add or clarify guidance on the classification and presentation of restricted cash in the statement of cash flows. The ASU 2016-18 is effective for annual and interim periods beginning after December 15, 2017 and early adoption is permitted. The Group does not expect the adoption of ASU 2016-18 to have a significant impact on the consolidated financial statements and associated disclosures.

In January 2017, the FASB issued ASU 2017-01 (ASU 2017-01), "Business Combinations (Topic 805): Clarifying the Definition of a Business", which clarifies the definition of a business to assist entities with evaluating whether transactions should be accounted for as acquisitions or disposals of assets or businesses. The standard introduces a screen for determining when assets acquired are not a business and clarifies that a business must include, at a minimum, an input and a substantive process that contribute to an output to be considered a business. This standard is effective for fiscal years beginning after December 15, 2017, including interim periods within that reporting period. The Group does not expect the adoption of ASU 2017-01 to have a significant impact on the consolidated financial statements and associated disclosures.

In May 2017, the FASB issued ASU 2017-09, "Compensation—Stock Compensation (Topic 718)" that provides additional guidance around which changes to a share-based payment award requires an entity to apply modification accounting. Specifically, an entity is to account for the effects of a modification, unless all of the following are satisfied: (1) the fair value (or calculated value or intrinsic value, if such an alternative measurement method is used) of the modified award is the same as the fair value (or calculated value or intrinsic value, if such an alternative measurement method is used) of the original award immediately before the original award is modified; (2) the vesting conditions of the modified award are the same as the cassification of the original award immediately before the original award is modified; and (3) the classification of the modified award as an equity instrument or as a liability instrument is the same as the classification of the original award is modified. For public entities, the update is effective beginning after December 15, 2017. Early adoption is permitted. The Group does not expect the adoption of ASU 2017-09 to have a significant impact on the consolidated financial statements and associated disclosures.

### NOTES TO THE CONSOLIDATED FINANCIAL STATEMENTS (Continued)

## FOR THE YEARS ENDED DECEMBER 31, 2016 AND 2017

### (Amounts in thousands except for number of shares and per share data)

### 2. SIGNIFICANT ACCOUNTING POLICIES (Continued)

### (aa) Revision to previously issued financial statements

The diluted net income per ordinary share for the year ended December 31, 2017 is being revised to exclude the effect of the unvested Class A ordinary shares owned by the Founder on behalf of certain key management founders as they were anti-dilutive. As a result, the weighted average number of ordinary shares used in computing diluted net income per share was revised from 26,545,150 to 25,579,806 and the diluted net income per share was revised from RMB0.30 to RMB0.31, which was not material to the previously issued financial statements.

### 3. CONCENTRATION AND RISKS

### (a) Foreign exchange risk

The revenues and expenses of the Group's entities in the PRC are generally denominated in RMB and their assets and liabilities are denominated in RMB. The RMB is not freely convertible into foreign currencies. Remittances of foreign currencies into the PRC or remittances of RMB out of the PRC as well as exchange between RMB and foreign currencies require approval by foreign exchange administrative authorities and certain supporting documentation. The State Administration for Foreign Exchange, under the authority of the People's Bank of China, controls the conversion of RMB into other currencies.

### (b) Credit risk

Financial instruments that potentially expose the Group to credit risk consist primarily of cash and cash equivalents, accounts receivable, amounts due from related parties. The Group places its cash and cash equivalents with financial institutions with high credit ratings and quality.

The Group conducts credit evaluations of third-party customers and related parties, and generally does not require collateral or other security from its third-party customers and related parties. The Group establishes an allowance for doubtful accounts primarily based upon the age of the receivables and factors surrounding the credit risk of specific third-party customers and related parties.

#### (c) Credit risk

Accounts receivable from third parties concentration of credit risk as below:

 As of December 31,

 2016
 2017

 RMB
 RMB

 Company A
 —
 2,778
 64%

### NOTES TO THE CONSOLIDATED FINANCIAL STATEMENTS (Continued)

### FOR THE YEARS ENDED DECEMBER 31, 2016 AND 2017

### (Amounts in thousands except for number of shares and per share data)

### 3. CONCENTRATION AND RISKS (Continued)

Other receivables from related parties concentration of credit risk as below:

	As of December 31,			
	2016		2017	
-	RMB		RMB	
H.K. Limited ("Xiaomi H.K.")	35,006	99%	33,448	58%
=				

### (d) Revenue concentration risk

Year e	Year ended December 31,				
2016	2017				
RMB		RMB			
299,827	96%	739,464	85%		
	2016 RMB	2016 RMB	2016 2017 RMB RMB		

The revenue generated from Xiaomi included sale of both Xiaomi-branded and Viomi-branded products. Revenue from sale of Viomi-branded products amounted to RMB19,326 and RMB84,514 for the years ended December 31, 2016 and 2017, respectively.

### 4. CASH AND CASH EQUIVALENTS

Cash and cash equivalents represent cash on hand and demand deposits placed with banks. Cash and cash equivalents balance as of December 31, 2016 and 2017 primarily consist of the following currencies:

		As of December 31, 2016		As of December 31, 2017	
	Amount	RMB equivalent	Amount	RMB equivalent	
MB	88,373	88,373	206,951	206,951	
S\$	9,883	68,557	11,163	73,001	
tal		156,930		279,952	

## 5. INVENTORIES

Inventories consisted of the following:

	As	s of
	Decem	iber 31,
	2016	2017
	RMB	RMB
Raw materials	21,369	36,736
Finished goods	2,827	13,956
Inventories	24,196	50,692

### NOTES TO THE CONSOLIDATED FINANCIAL STATEMENTS (Continued)

# FOR THE YEARS ENDED DECEMBER 31, 2016 AND 2017

## (Amounts in thousands except for number of shares and per share data)

### 5. INVENTORIES (Continued)

For the years ended December 31, 2016 and 2017, the Group recorded write-down of RMB1,658 and RMB81 for obsolete inventories, respectively.

## 6. PREPAID EXPENSES AND OTHER CURRENT ASSETS

	As of December 31,	
	2016	2017
	RMB	RMB
Advances to suppliers	9,728	14,428
Other current assets	4,153	5,525
Other receivables	565	3,054
Rental deposits	92	276
Total	14,538	23,283

## 7. PROPERTY, PLANT AND EQUIPMENT, NET

Property, plant and equipment, net consisted of the following:

	As of December 31,	
	2016	2017
Computers and equipment	<u>RMB</u> 4,581	<u>RMB</u> 5,815
Vehicle	508	508
Total	5,089	6,323
Less: accumulated depreciation	(1,557)	(3,237)
Property, plant and equipment, net	3,532	3,086

The Group had recorded depreciation expense of RMB1,222 and RMB1,680 for the years ended December 31, 2016 and 2017, respectively. No impairment was recorded for the years ended December 31, 2016 and 2017.

## NOTES TO THE CONSOLIDATED FINANCIAL STATEMENTS (Continued)

# FOR THE YEARS ENDED DECEMBER 31, 2016 AND 2017

# (Amounts in thousands except for number of shares and per share data)

# 8. ACCRUED EXPENSES AND OTHER LIABILITIES

	As of	
	December 31,	
	2016	2017
	RMB	RMB
Accrued payroll and welfare	5,636	16,304
Product warranty	2,483	13,909
Other current liabilities	4,363	5,871
Other tax payable	3,755	15,359
Freight payable	1,981	9,799
Deposits received related to unvested shares	1,083	496
Deferred revenue	29	146
Total	19,330	61,884
Less: non-current portion		(460)
Accrued expenses and other liabilities-current portion	19,330	61,424

# Product warranty activities were as follows:

	Product <u>Warranty</u> RMB
Balance at December 31, 2015	789
Provided during the year	3,558
Utilized during the year	(1,864)
Balance at December 31, 2016	2,483
Provided during the year	17,806
Utilized during the year	(6,380)
Balance at December 31, 2017	13,909

### NOTES TO THE CONSOLIDATED FINANCIAL STATEMENTS (Continued)

# FOR THE YEARS ENDED DECEMBER 31, 2016 AND 2017

## (Amounts in thousands except for number of shares and per share data)

### 9. REVENUES

	Year er	Year ended December 31, 2016		
	Revenues RMB	Cost of revenues RMB	Gross profit RMB	
Sales of product				
—IoT-enabled smart home products	273,282	206,679	66,603	
Smart water purification systems	250,442	191,848	58,594	
Other smart products	22,840	14,831	8,009	
Consumable products	19,376	10,644	8,732	
Other products	19,859	15,166	4,693	
Total of sales of products	312,517	232,489	80,028	
Rendering of services				
—Installation services	57	55	2	
Total	312,574	232,544	80,030	

	Year e	Year ended December 31, 2017		
	Revenues RMB	Cost of revenues RMB	Gross profit RMB	
Sales of product				
-IoT-enabled smart home products	712,317	499,739	212,578	
Smart water purification systems	570,784	399,788	170,996	
Smart kitchen products	50,656	34,987	15,669	
Other smart products	90,877	64,964	25,913	
Consumable products	87,500	48,123	39,377	
Other products	72,686	49,489	23,197	
Total of sales of products	872,503	597,351	275,152	
Rendering of services				
Installation services	716	685	31	
Total	873,219	598,036	275,183	

# 10. INCOME TAX (BENEFIT) EXPENSES

### Cayman Islands

Under the current tax laws of Cayman Islands, the Company and its subsidiaries are not subject to tax on income or capital gains. Besides, upon payment of dividends by the Company to its shareholders, no Cayman Islands withholding tax will be imposed.

#### NOTES TO THE CONSOLIDATED FINANCIAL STATEMENTS (Continued)

## FOR THE YEARS ENDED DECEMBER 31, 2016 AND 2017

#### (Amounts in thousands except for number of shares and per share data)

### 10. INCOME TAX (BENEFIT) EXPENSES (Continued)

### Hong Kong

Under the current Hong Kong Inland Revenue Ordinance, the subsidiary of the Group in Hong Kong are subject to 16.5% Hong Kong profit tax on its taxable income generated from operations in Hong Kong. Additionally, payments of dividends by the subsidiary incorporated in Hong Kong to the Company are not subject to any Hong Kong withholding tax.

### PRC

In accordance with the Enterprise Income Tax Law ("EIT Law"), Foreign Investment Enterprises ("FIEs") and domestic companies are subject to Enterprise Income Tax ("EIT") at a uniform rate of 25%. The subsidiaries and VIEs of the Group and Predecessor Operations in the PRC are subject to a uniform income tax rate of 25% for years presented. Certified High and New Technology Enterprises ("HNTE") are entitled to a favorable statutory tax rate of 15%. According to a policy promulgated by the State Tax Bureau of the PRC and effective from 2008 onwards, enterprises engaged in research and development activities are entitled to claim 150% of the research and development expenses so incurred in a year as tax deductible expenses in determining its tax assessable profits for that year ("Super Deduction").

### Withholding tax on undistributed dividends

Under the CIT Law and its implementation rules, the profits of a foreign-invested enterprise arising in 2008 and thereafter that are distributed to its immediate holding company outside the PRC are subject to withholding tax at a rate of 10%. A lower withholding tax rate will be applied if there is a beneficial tax treaty between the PRC and the jurisdiction of the foreign holding company. A holding company in Hong Kong, for example, will be eligible, with approval of the PRC local tax authority, to be subject to a 5% withholding tax rate under the Arrangement Between the PRC and the Hong Kong Special Administrative Region on the Avoidance of Double Taxation and Prevention of Fiscal Evasion with Respect to Taxes on Income and Capital if such holding company is considered to be a non-PRC resident enterprise and holds at least 25% of the equity interests in the PRC foreign-invested enterprise distributing the dividends. However, if the Hong Kong holding company is not considered to be the beneficial owner of such dividends under applicable PRC tax regulations, such dividend will remain subject to withholding tax at a rate of 10%. The Company does not intend to have any of its subsidiaries located in PRC distribute any undistributed profits of such subsidiaries in the foreseeable future, but rather expects that such profits will be reinvested by such subsidiaries for their PRC operations. Accordingly, no withholding tax was recorded as of December 31, 2016 and 2017.

### NOTES TO THE CONSOLIDATED FINANCIAL STATEMENTS (Continued)

## FOR THE YEARS ENDED DECEMBER 31, 2016 AND 2017

### (Amounts in thousands except for number of shares and per share data)

### 10. INCOME TAX (BENEFIT) EXPENSES (Continued)

## Composition of income tax expense

The current and deferred components of income taxes appearing in the consolidated statements of comprehensive (loss) income are as follows:

	Year	ended
	Decem	ber 31,
	2016	2017
	RMB	RMB
Current tax expenses		15,519
Deferred tax benefit	(2,247)	(801)
Income tax (benefit) expenses	(2,247)	14,718

Reconciliation between the income tax (benefit) expenses computed by applying the PRC enterprise tax rate to income before income taxes and actual provision were as follows:

2016 $2017$ RMB         RMB         RMB           Income from operations in the PRC         13,546         106,868           Income from oversea entities         466         1,900           Income before income tax         14,012         107,958           Tax expense at PRC enterprise income tax rate of 25%         3,503         26,990           Income tax on tax holiday <sup>(1)</sup> (1,414)         (10,989)           Tax effect of permanence differences <sup>(2)</sup> (1,187)         (2,640)           Effect of income tax rate change <sup>(3)</sup> 3,179         -           Change in valuation allowance <sup>(4)</sup> (7,756)         760           Effect of share-based compensation         1,587         873		Year ended	
RMB         RMB         RMB           Income from operations in the PRC         13,546         106,868           Income from oversea entities         466         1,090           Income before income tax         14,012         107,958           Tax expense at PRC enterprise income tax rate of 25%         3,503         26,990           Income tax on tax holiday <sup>(1)</sup> (1,414)         (10,989)           Tax effect of permanence differences <sup>(2)</sup> (1,187)         (2,640)           Effect of income tax rate change <sup>(3)</sup> 3,179            Change in valuation allowance <sup>(4)</sup> (7,756)         760           Effect of share-based compensation         1,587         873		December 31,	
Income from operations in the PRC       13,546       106,868         Income from oversea entities       466       1,090         Income before income tax       14,012       107,958         Tax expense at PRC enterprise income tax rate of 25%       3,503       26,990         Income tax on tax holiday <sup>(1)</sup> (1,414)       (10,989)         Tax effect of permanence differences <sup>(2)</sup> (1,187)       (2,640)         Effect of income tax rate change <sup>(3)</sup> 3,179       —         Change in valuation allowance <sup>(4)</sup> (7,756)       760         Effect of share-based compensation       1,587       873			
Income from oversea entities $466$ $1,090$ Income before income tax $14,012$ $107,958$ Tax expense at PRC enterprise income tax rate of 25% $3,503$ $26,990$ Income tax on tax holiday <sup>(1)</sup> $(1,414)$ $(10,989)$ Tax effect of permanence differences <sup>(2)</sup> $(1,187)$ $(2,640)$ Effect of income tax rate change <sup>(3)</sup> $3,179$ $-$ Change in valuation allowance <sup>(4)</sup> $(7,756)$ $760$ Effect of share-based compensation $1,587$ $873$		RMB	RMB
Income before income tax         14,012         107,958           Tax expense at PRC enterprise income tax rate of 25% $3,503$ $26,990$ Income tax on tax holiday <sup>(1)</sup> $(1,414)$ $(10,989)$ Tax effect of permanence differences <sup>(2)</sup> $(1,187)$ $(2,640)$ Effect of income tax rate change <sup>(3)</sup> $3,179$ -           Change in valuation allowance <sup>(4)</sup> $(7,756)$ $760$ Effect of share-based compensation $1,587$ $873$	Income from operations in the PRC	13,546	106,868
Tax expense at PRC enterprise income tax rate of 25% $3,503$ $26,990$ Income tax on tax holiday <sup>(1)</sup> $(1,0,88)$ $(1,414)$ $(10,989)$ Tax effect of permanence differences <sup>(2)</sup> $(1,187)$ $(2,640)$ Effect of income tax rate change <sup>(3)</sup> $3,179$ $-$ Change in valuation allowance <sup>(4)</sup> $(7,756)$ $760$ Effect of share-based compensation $1,587$ $873$	Income from oversea entities	466	1,090
Income tax on tax holiday <sup>(1)</sup> $(1,414)$ $(10,989)$ Tax effect of permanence differences <sup>(2)</sup> $(1,187)$ $(2,640)$ Effect of income tax rate change <sup>(3)</sup> $3,179$ $-$ Change in valuation allowance <sup>(4)</sup> $(7,756)$ $760$ Effect of share-based compensation $1,587$ $873$	Income before income tax	14,012	107,958
Tax effect of permanence differences $^{(2)}$ (1,187)(2,640)Effect of income tax rate change $^{(3)}$ 3,179-Change in valuation allowance $^{(4)}$ (7,756)760Effect of share-based compensation1,587873	Tax expense at PRC enterprise income tax rate of 25%	3,503	26,990
Effect of income tax rate change(3)3,179-Change in valuation allowance(4)(7,756)760Effect of share-based compensation1,587873	Income tax on tax holiday <sup>(1)</sup>	(1,414)	(10,989)
Change in valuation allowance <sup>(4)</sup> (7,756)760Effect of share-based compensation1,587873	Tax effect of permanence differences <sup>(2)</sup>	(1,187)	(2,640)
Effect of share-based compensation 1,587 873	Effect of income tax rate change <sup>(3)</sup>	3,179	—
1	Change in valuation allowance <sup>(4)</sup>	(7,756)	760
Effect of income tax in jurisdictions other than the PRC (159) (276)	Effect of share-based compensation	1,587	873
() (-)	Effect of income tax in jurisdictions other than the PRC	(159)	(276)
Income tax (benefit) expenses (2,247) 14,718	Income tax (benefit) expenses	(2,247)	14,718

(1) The income tax reversals resulting from the preferential income tax rates that Foshan Viomi was entitled to as a 2016 HNTE included in the "Effect of tax holidays" in the table above. And the favorable 15% tax rate will be eligible for three years starting from 2016.

(2) The permanent book-tax differences mainly consisted of R&D super deductions.

(3) Effect of income tax rate change represents the effect due to the change in the applicable tax rate in calculating deferred income tax as a result of Foshan Viomi's qualification of HNTE in 2016.

(4) As of December 31, 2015, the Group provided full valuation allowance for the deferred tax assets as it has incurred net accumulated operating losses for income tax purposes since its inception. The Group believed that it is more likely than not that these net accumulated operating losses and other deferred tax assets will not be utilized in the near future. For the years ended December 31, 2016 and 2017, Foshan Viomi reported taxable profit and a majority of the net operating

### NOTES TO THE CONSOLIDATED FINANCIAL STATEMENTS (Continued)

## FOR THE YEARS ENDED DECEMBER 31, 2016 AND 2017

## (Amounts in thousands except for number of shares and per share data)

### 10. INCOME TAX (BENEFIT) EXPENSES (Continued)

loss of Foshan Viomi has been utilized in 2016. Therefore, valuation allowances related to deferred tax assets of Foshan Viomi have been released in 2016.

The per share effect of the tax holidays are as follows:

		Year ended December 31,	
	2016	2017	
	RMB	RMB	
Net income per share effect—basic	0.12	0.53	
Net income per share effect—diluted	0.12	0.41	

# Deferred tax assets and deferred tax liabilities

The significant components of the Group's deferred tax assets were as follows:

	As	of
	Decem	ber 31,
	2016	2017
	RMB	RMB
Inventory write-down	594	541
Accrued expenses and others	1,203	2,485
Deferred revenue	4	22
Net operating loss carry forwards	638	952
Total deferred tax assets	2,439	4,000
Less: valuation allowance	(192)	(952)
Deferred tax assets, net	2,247	3,048

Movement of valuation allowance

	rear ended	
	December 31,	
	2016	2017
	RMB	RMB
Balance at beginning of the year	7,948	192
Provided	190	760
Reversals	(7,946)	—
Balance at end of the year	192	952

. .

### Uncertain tax positions

The Group evaluates the level of authority for each uncertain tax position (including the potential application of interest and penalties) based on the technical merits, and measures the unrecognized

#### NOTES TO THE CONSOLIDATED FINANCIAL STATEMENTS (Continued)

## FOR THE YEARS ENDED DECEMBER 31, 2016 AND 2017

### (Amounts in thousands except for number of shares and per share data)

### 10. INCOME TAX (BENEFIT) EXPENSES (Continued)

benefits associated with the tax positions. As of December 31, 2016 and 2017, the Group did not have any significant unrecognized uncertain tax positions.

#### **11. ORDINARY SHARES**

The Company's Memorandum and Articles of Association authorizes the Company to issue 346,545,454 class A ordinary shares with a par value of US\$0.0001 per share. As of December 31, 2016 and December 31, 2017, the Company had 16,909,090 and 25,363,636 class A ordinary shares outstanding, respectively. Each ordinary share is entitled to one vote. The holders of ordinary shares are also entitled to receive dividends whenever funds are legally available and when declared by the Board of Directors, subject to prior rights of holders of all other classes of shares outstanding.

### 12. REDEEMABLE CONVERTIBLE PREFERRED AND CLASS B ORDINARY SHARES

As described in note1 (a), pursuant to a shares purchase agreement, the Company issued certain Class B Ordinary Shares to Mr. Chen, Red Better and Shunwei during the Reorganization, and the Company also issued totaling 18,181,818 shares (with par value of US\$0.0001) of Series A Preferred Shares (the "Series A Preferred Shares") for US\$1.1000 per share with total consideration of US\$20,000, including conversion of the outstanding bridge loans of US\$5,250.

The significant terms of the Series A Preferred Shares and Class B Ordinary Shares issued by the Company are as follows:

### Conversion rights

#### **Optional Conversion**

Each holder of Series A Preferred Shares and Class B Ordinary Shares shall have the right, at such holder's sole discretion, to convert all or any portion of the Series A Preferred Shares and Class B Ordinary Shares into Class A Ordinary Shares at any time. The conversion rate for Series A Preferred Shares and Class B Ordinary Shares shall be determined by dividing applicable Share Issue Price by the conversion price then in effect at the date of the conversion. The initial conversion price will be the applicable Share Issue Price (i.e., a 1-to-1 initial conversion ratio), and thereafter shall be subject to adjustment and readjustment from time to time as hereinafter provided, being no less than par value. Adjustments of conversion ratios include the following:

- (1) Adjustment of applicable conversion price upon issuance of additional ordinary shares below the applicable conversion price.
- (2) Adjustments for share dividends, subdivisions, combinations or consolidations of class A ordinary shares.
- (3) Adjustments for other distributions.
- (4) Adjustments for reclassification, exchange and substitution.

### NOTES TO THE CONSOLIDATED FINANCIAL STATEMENTS (Continued)

### FOR THE YEARS ENDED DECEMBER 31, 2016 AND 2017

### (Amounts in thousands except for number of shares and per share data)

### 12. REDEEMABLE CONVERTIBLE PREFERRED AND CLASS B ORDINARY SHARES (Continued)

### Automatic Conversion

Each Series A Preferred Share and Class B Ordinary Share shall automatically be converted into class A ordinary shares, at the then applicable preferred share conversion price upon the closing of a Qualified IPO;

### Voting rights

Each Series A Preferred Share and Class B Ordinary Share shall carry a number of votes equal to the number of class A ordinary shares then issuable upon its conversion into class A ordinary shares at the record date for determination of the shareholders entitled to vote on such matters, or, if no such record date is established, at the date such vote is taken or any written consent of shareholders is solicited. To the extent that applicable law, Memorandum and Articles of the Company require the Series A Preferred Shares and Class B Ordinary Shares to vote separately as a class with respect to any matters, the Series A Preferred Shares and Class B Ordinary Shares shall vote together as a single class.

### **Redemption rights**

Redemption Condition for Series A Preferred Shares and Class B Ordinary Shares:

The Series A Preferred Shares and Class B Ordinary Shares are redeemable at any time after the earlier of:

- i) the fifth anniversary of the date on which the closing of the shares issuance pursuant to the share purchase agreement (the "Closing Date"), if the Company has not consummated a Qualified IPO;
- ii) any material breach by the Founder or the Group, of any representatives, warranties or covenants of the transaction documents and not cured within six (6) months (the "Redemption Start Date"), then subject to the applicable laws of the Cayman Islands and, if so requested by any investor, the Company and the Founder shall redeem all or part of the outstanding Series A Preferred Shares and/or Class B Ordinary Shares held by such Investor (collectively, the "Redeemable Shares") in cash out of funds legally available therefor.

#### Redemption Price for Series A Preferred Shares and Class B Ordinary Shares

The redemption price of each Series A Preferred Share and Class B Ordinary Share shall be the sum of the Series A Preferred Shares and Class B Ordinary Shares issuance price, respectively: Plus 6% compound interest return per annum on the issuance price; plus all declared but unpaid dividends per Series A Preferred Shares and Class B Ordinary Shares.

If the Company does not have sufficient cash or funds legally available to redeem any of the redeemable shares required to be redeemed, the Company and the Founder shall use their best effort to cause the remaining redeemable shares to be purchased, including without limitation, to seek, facilitate

### NOTES TO THE CONSOLIDATED FINANCIAL STATEMENTS (Continued)

## FOR THE YEARS ENDED DECEMBER 31, 2016 AND 2017

#### (Amounts in thousands except for number of shares and per share data)

#### 12. REDEEMABLE CONVERTIBLE PREFERRED AND CLASS B ORDINARY SHARES (Continued)

and procure third parties to acquire the remaining redeemable shares on terms and conditions acceptable to the relevant redemption holders.

#### **Dividends** rights

Holders of outstanding Series A Preferred Shares shall be entitled to receive dividends, out of any assets legally available therefor, prior and in preference to any declaration or payment of any dividend (whether in cash, in property or in shares of the capital of the Company) on the ordinary shares or any other class or series of shares of the Company, at the rate of eight percent (8%) of the preferred share issue price per share (as adjusted for any subdivisions, consolidations, bonus issues, reclassifications and the like) per annum on each Series A Preferred Shares, payable in U.S. dollars and annually when, as and if declared by the Board. Such distributions shall be cumulative. Holders of the Series A Preferred Shares shall also be entitled to receive any non-cash dividends declared by the Board on an as-converted basis.

After payment of the dividends distributed to the holders of Series A Preferred Shares, any additional dividends or distributions shall be distributed to the holders of Class B Ordinary Shares, prior and in preference to any declaration or payment of any dividend (whether in cash, in property or in shares of the capital of the Company) on the class A ordinary shares or any other class or series of shares of the Company, at the rate of eight percent (8%) of the deemed Class B Ordinary Share issue price per share (as adjusted for any subdivisions, consolidations, bonus issues, reclassifications and the like) per annum on each Class B Ordinary Share, payable in U.S. dollars and annually when, as and if declared by the Board. Such distributions shall be cumulative. Holders of the Class B Ordinary Shares shall also be entitled to receive any non-cash dividends declared by the Board on an as-converted basis.

#### Liquidation rights

#### Liquidation Preferences

In the event of any liquidation, dissolution *or* winding up of the Company, either voluntary or involuntary, all assets and funds of the Company legally available for distribution among holders of the outstanding Shares (on an as-converted to basis) in the following order and manner:

- i) the holders of the Series A Preferred Shares shall be entitled to receive, prior to any distribution to the holders of the ordinary shares or any other class or series of shares then outstanding, an amount per Series A Preferred Share equal to (a) one hundred and fifty percent (150%) of the preferred share issue price, plus (b) all declared but unpaid dividends thereon (collectively, the "Preferred Share Preference Amount"). If the Company has insufficient assets to permit payment of the Preferred Share Preference Amount in full to all holders of Series A Preferred Shares, then the assets of the Company shall be distributed ratably to the holders of the Series A Preferred Shares in proportion to the full Preferred Share Preference Amount.
- ii) after the full Preferred Share Preference Amount on all outstanding Series A Preferred Shares has been paid, any remaining funds or assets of the Company legally available for distribution to shareholders shall be distributed to the holders of Class B Ordinary Shares, prior to the holders of the class A ordinary shares or any other class or series of shares then outstanding, an amount



#### NOTES TO THE CONSOLIDATED FINANCIAL STATEMENTS (Continued)

### FOR THE YEARS ENDED DECEMBER 31, 2016 AND 2017

#### (Amounts in thousands except for number of shares and per share data)

### 12. REDEEMABLE CONVERTIBLE PREFERRED AND CLASS B ORDINARY SHARES (Continued)

per Class B Ordinary Share equal to (a) one hundred and fifty percent (150%) of the deemed Class B Share issue price, plus (b) all declared but unpaid dividends thereon (collectively, the "Class B Share Preference Amount", collectively with the Preferred Share Preference Amount, the "Preference Amount"). After the full Preferred Share Preference Amount has been paid, if the remaining assets are insufficient to permit payment of the Class B Share Preference Amount in full to all holders of Class B Ordinary Shares, then the remaining assets of the Company shall be distributed ratably to the holders of the Class B Ordinary Shares in proportion to the full Class B Share Preference Amount.

iii) after the full Preference Amount on all outstanding Series A Preferred Shares and Class B Ordinary Shares has been paid, any remaining funds or assets of the Company legally available for distribution to shareholders shall be distributed on a pro rata, pari passu basis among the holders of the Preferred Shares (on an as-converted basis), together with the holders of the Ordinary Shares.

#### Liquidation Event

The following events shall be deemed as a liquidation, dissolution or winding up of the Company (each, a "Liquidation Event"):

- (i) any acquisition of the Company (whether by a sale of equity, merger or consolidation) in which in excess of 50% of the Company's voting power outstanding before such transaction is transferred;
- (ii) a sale of all or substantially all of the Company's assets and no substantial business operations will be continued by the Company.

### Accounting of Series A Preferred Shares and Class B Ordinary Shares

The Company classified the Series A Preferred Shares and Class B Ordinary Shares as mezzanine equity in the consolidated balance sheets because they were redeemable at the holders' option any time after a certain date and were contingently redeemable upon the occurrence of certain liquidation events outside of the Company's control. The Series A Preferred Shares and Class B Ordinary Shares are recorded initially at fair value, net of issuance costs.

Prior to the Reorganization, the 40% initial equity interests of Foshan Viomi held by the Founder for himself has liquidation preference, and the 40% initial equity interests of Foshan Viomi held by Tianjin Jinxing has liquidation preference and also becomes redeemable in the event of a breach of contract by Foshan Viomi.

Upon completion of the Reorganization, both the Founder and Tianjin Jinxing's equity interests in Foshan Viomi are exchanged into 67,636,364 Class B Ordinary Shares of the Company, respectively. After the Reorganization, the most significant change in the provision is the addition of redemption clause which allows the holders of the Class B Ordinary Shares to redeem the Class B Ordinary Shares if there are no Qualified IPO after the fifth anniversary of the Closing Date. This transaction was considered as an extinguishment of the previous equity interests and therefore, the Class B Ordinary Shares are measured at its fair value on the extinguishment date.

The Group recognizes changes in the redemption value ratable over the redemption period. Increases in the carrying amount of the redeemable preferred shares are recorded by charges against retained earnings, or in the absence of retained earnings, by charges as reduction of additional paid-in capital until additional paid-in capital is reduced to zero. Once additional paid-in capital is reduced to zero, the redemption value measurement adjustment is recognized as an increase in accumulated deficit.

### NOTES TO THE CONSOLIDATED FINANCIAL STATEMENTS (Continued)

### FOR THE YEARS ENDED DECEMBER 31, 2016 AND 2017

### (Amounts in thousands except for number of shares and per share data)

### 12. REDEEMABLE CONVERTIBLE PREFERRED AND CLASS B ORDINARY SHARES (Continued)

The change in the balance of Series A Preferred Shares and Class B Ordinary Shares included in mezzanine equity for the years ended December 31, 2016 and 2017 are as follows:

	Series A Preferred Shares RMB	Class B Ordinary Shares held by the Founder <sup>(1)(2)</sup> RMB	Class B Ordinary Shares-owned by Red Better and Shunwei <sup>(1)</sup> RMB	Total RMB
Balance as of January 1, 2016	133,573	51,057	204,230	388,860
Accretion of preferred shares	8,221	—	—	8,221
Foreign exchange	9,485	3,488	13,945	26,918
Balance as of December 31, 2016	151,279	54,545	218,175	423,999
Accretion of preferred shares	8,834			8,834
Foreign exchange	(9,068)	(3,169)	(12,668)	(24,905)
Balance as of December 31, 2017	151,045	51,376	205,507	407,928

The carrying amount of Class B Ordinary Shares is higher than the redemption value, which is based on the original investment amount in 2014. Therefore no accretion was recorded for the years ended December 31, 2016 and 2017. (1)

Out of the 67,636,364 Class B Ordinary Shares held by the Founder, 50,727,273 Class B ordinary shares held by the Founder pursuant to the restricted share arrangement is included in liability award (Note 2(s) and (2) Note 13).

### 13. SHARE-BASED COMPENSATION

Compensation expense recognized for share-based awards was as follows:

	Year er Decemb 2016 RMB	
Share-based compensation expenses		
—Restricted shares owned by the Founder—equity component (a)	6,051	2,670
—Restricted shares owned by the Founder—liability component (a)	266	286
—Restricted shares owned by the Founder on behalf of certain key management founders (a)	93	48
—Share options (b)	4,168	2,817
Total share-based compensation expenses	10,578	5,821

### (a) Restricted Shares

As described in note 1 (a), the Founder and Xiaomi, made a capital contribution of RMB7,500 and RMB5,000, respectively, in exchange for 60% and 40% equity interests in Foshan Viomi, respectively. Out of the RMB7,500 invested by the Founder, RMB2,500 was invested by certain key management founders and held by the Founder on their behalf. For the equity interests held by the Founder for himself, these were ordinary shares in nature but with substantive liquidation preference, while for the equity interests

### NOTES TO THE CONSOLIDATED FINANCIAL STATEMENTS (Continued)

## FOR THE YEARS ENDED DECEMBER 31, 2016 AND 2017

#### (Amounts in thousands except for number of shares and per share data)

### 13. SHARE-BASED COMPENSATION (Continued)

held by the Founder on behalf of certain key management founders, these were the most subordinated class of equity of Foshan Viomi and did not carry any preference rights.

According to the agreement among the shareholders entered into in June 2014, the interest held by the Founders shall be subject to a repurchase feature under which Xiaomi shall purchase the interest held by the Founders at the original investment amount if the Founders voluntarily terminates their employment with Foshan Viomi. The repurchase feature shall lapse at a rate of 25% each year, consequently, the interests held by the Founders are accounted for as equity-classified share-based compensation with a vesting period of 4 years.

As discussed in note 2(s), after the Reorganization, the unvested awards held by the Founder on his own behalf consisted of a share-based compensation liability measured based on the redemption value and a share option component representing the value of upside potential of the Class B Ordinary Shares which is accounted for as an equity grant, while the unvested awards held by the Founder on behalf of certain key management founders continue to be equity-classified. As the share-based compensation expenses related to the equity component of the restricted shares owned by the Founder and the restricted shares held by the Founder on behalf of certain key management founders are recognized using graded vesting method, the expenses recognized in 2016 is higher than that of 2017.

A summary of the Restricted Shares activity for the years ended December 31, 2016 and 2017 is presented below:

	Restricted Shares held by the Founder on behalf of certain key management founders	Number of shares Restricted Shares held by the Founder on his own behalf	Total
Outstanding at January 1, 2016	25,363,638	50,727,273	76,090,911
Vested	(8,454,546)	(16,909,091)	(25,363,637)
Outstanding at December 31, 2016	16,909,092	33,818,182	50,727,274
Vested	(8,454,546)	(16,909,091)	(25,363,637)
Outstanding at December 31, 2017	8,454,546	16,909,091	25,363,637

### NOTES TO THE CONSOLIDATED FINANCIAL STATEMENTS (Continued)

## FOR THE YEARS ENDED DECEMBER 31, 2016 AND 2017

### (Amounts in thousands except for number of shares and per share data)

## 13. SHARE-BASED COMPENSATION (Continued)

The table below shows the details of the movement of liability-classified awards with respect to unsettled 50,727,273 restricted shares granted to the Founder for the years ended December 31, 2016 and 2017:

I isbility-classified

	Liability-classifieu
	Awards (RMB)
	Restricted Shares
	held by the
	Founder
	on his own behalf
Balance as at January 1, 2016	4,181
Share-based compensation expenses	266
Foreign currency translation adjustment	103
Balance as at December 31, 2016	4,550
Share-based compensation expenses	286
Foreign currency translation adjustment	(98)
Outstanding at December 31, 2017	4,738

#### (b) Share options

On September 17, 2015, the Board of Directors of the Company approved the establishment of 2015 Share Incentive Plan, the purpose of which is to provide an incentive for employees contributing to the Group. The 2015 Share Incentive Plan shall be valid and effective for 10 years from the grant date. The maximum number of shares that may be issued pursuant to all awards (including incentive share options) under 2015 Share Incentive Plan shall be 12,727,272 shares.

For the years ended December 31, 2016 and 2017, the Company granted 1,860,000 and 2,700,000 share options to employees pursuant to the 2015 Share Incentive Plan.

With respect to the share options granted, 50% of the options will be vested after 24 months of the grant date and the remaining 50% will be vested in two equal installments over the following 24 months.

The Group calculated the estimated fair value of the options on the respective grant dates using the binomial option pricing model with assistance from independent valuation firms. Assumptions used to determine the fair value of share options granted during 2016 and 2017 are summarized in the following table:

	2016	2017
Risk-free interest rate	2.86%	3.06% - 3.89%
Expected volatility	50.14% - 50.15%	47.02% - 49.44%
Expected life of option (years)	10	10
Expected dividend yield	—	—
Fair value per ordinary share	US\$0.51	US\$0.76 - US\$1.59

#### NOTES TO THE CONSOLIDATED FINANCIAL STATEMENTS (Continued)

## FOR THE YEARS ENDED DECEMBER 31, 2016 AND 2017

#### (Amounts in thousands except for number of shares and per share data)

### 13. SHARE-BASED COMPENSATION (Continued)

(1) Risk-free interest rate

Risk-free interest rate was estimated based on the yield to maturity of China Government Bond with a maturity period close to the contractual term of the options.

(2) Expected life of option (years)

Expected life of option (years) represents the expected years to vest the options.

### (3) Volatility

The volatility of the underlying ordinary shares during the life of the options was estimated based on the historical stock price volatility of comparable listed companies over a period comparable to the contractual term of the options.

### (4) Dividend yield

The dividend yield was estimated by the Group based on its expected dividend policy over the contractual term of the options.

(5) Fair value per ordinary share

In determining the grant date fair value of the Company's ordinary shares for purposes of recording share-based compensation expenses in connection with Restricted Shares owned by the Founder, Restricted Shares owned by the Founder on behalf of certain key management founders, and share options under the 2015 Share Incentive Plan, the Company, with the assistance of an independent valuation firm, evaluated the use of three generally accepted valuation approaches: market, cost and income approaches to estimate the enterprise value of the Company and income approach (discounted cash flow, or DCF method) was relied on for value determination with market approach (guideline companies method, or GCM) taken as reference.

DCF method of the income approach involves applying appropriate weighted average cost of capital ("WACC"), to discount the future cash flows forecast, based on the Company's best estimates as of the valuation date, to present value. The WACC was determined based on a consideration of the factors including risk-free rate, comparative industry risk, equity risk premium, company size and non-systematic risk factors.

GCM under the market approach was adopted as reference of the equity valuation for the company. GCM employs trading multiples method of selected public comparable companies including trailing and leading enterprise value/revenue multiples.

In deriving the equity value of each class of shares, the Company applied the option pricing method. The option pricing method treats different classes of shares as call options on the total equity value, with exercise prices based on the liquidation preference or redemption amount of the certain classes of shares. Under this method, the ordinary share has value only if the fund available for distribution to shareholders exceeds the value of liquidation preference or redemption amounts at the time of a liquidity event,

## NOTES TO THE CONSOLIDATED FINANCIAL STATEMENTS (Continued)

## FOR THE YEARS ENDED DECEMBER 31, 2016 AND 2017

### (Amounts in thousands except for number of shares and per share data)

## 13. SHARE-BASED COMPENSATION (Continued)

assuming the enterprise has funds available to make liquidation preference or redemption. Given the nature of the different classes of shares, the modeling of different classes of capital as call options on company's enterprise value was analyzed and the values of different classes of shares were derived accordingly.

The Company also applied a discount for lack of marketability ("DLOM"), which was quantified by the black-Scholes option pricing model. Under this option-pricing method, which assumed that the put option is struck at the average price of the stock before the privately held shares can be sold, the cost of the put option was considered as a basis to determine the DLOM.

A summary of the stock option activity under the 2015 Plan for the years ended December 31, 2016 and 2017 is included in the table below.

	Options granted Share Number	Weighted average exercise price (US\$)
Outstanding at January 1, 2016	4,740,000	0.06
Granted	1,860,000	0.24
Forfeited	(980,000)	0.04
Outstanding at December 31, 2016	5,620,000	0.12
Granted	2,700,000	0.52
Forfeited	(780,000)	0.27
Outstanding at December 31, 2017	7,540,000	0.25

The following table summarizes information regarding the share options granted as of December 31, 2016 and December 31, 2017:

		As of December 31, 2016			
	Options Number	Weighted-average exercise price per option US\$	Weighted-average remaining exercise contractual life (years)	Aggregate intrinsic value US\$	
Options					
Outstanding	5,620,000	0.12	9.22	1,854	
Exercisable	915,000	0.02	8.83	366	
Expected to vest	4,187,450	0.14	9.29	1,324	

		As of December 31, 2017		
	Options Number	Weighted-average exercise price per option US\$	Weighted-average remaining exercise contractual life (years)	Aggregate <u>intrinsic value</u> US\$
Options				
Outstanding	7,540,000	0.25	8.65	3,697
Exercisable	2,612,500	0.06	7.99	987
Expected to vest	4,385,475	0.35	9.00	2,695
	F-44			

#### NOTES TO THE CONSOLIDATED FINANCIAL STATEMENTS (Continued)

## FOR THE YEARS ENDED DECEMBER 31, 2016 AND 2017

#### (Amounts in thousands except for number of shares and per share data)

### 13. SHARE-BASED COMPENSATION (Continued)

The weighted average grant date fair value of options granted for the years ended December 31, 2016 and 2017 was RMB2.50 (US\$0.38) and RMB6.01 (US\$0.90) per option, respectively.

No options were exercised for the years ended December 31, 2016 and 2017.

As the share-based compensation expenses related to the share options are recognized using graded vesting method, the expense recognized in 2016 is higher than that of 2017. As of December 31, 2017, there was RMB15,123 of unrecognized compensation expenses related to the options.

### 14. NET (LOSS) INCOME PER SHARE

Basic net (loss) income per share is the amount of net (loss) income available to each share of ordinary shares outstanding during the reporting period. Diluted net (loss) income per share is the amount of net (loss) income available to each share of ordinary shares outstanding during the reporting period adjusted to include the effect of potentially dilutive ordinary shares.

For the years ended December 31, 2016 and 2017, the Group has determined that its convertible redeemable Class B Ordinary Shares, convertible redeemable Series A Preferred Shares and unvested Class A ordinary shares are participating securities as they participate in undistributed earnings on an as-if-converted basis. The holders of the Class B Ordinary Shares, Series A Preferred Shares and unvested Class A ordinary shares are entitled to receive dividends on a pro rata basis, as if their shares had been converted into ordinary shares. Accordingly, the Group uses the two-class method of computing net (loss) income per share, for ordinary shares and preferred shares according to the participation rights in undistributed earnings.

	Year ended Do 2016 RMB	ecember 31, 2017 RMB
Numerator:		
Numerator for basic and diluted calculation—Net (loss) income attributable to ordinary shareholders of the		
Company	(3,453)	8,033
Denominator:		
Denominator for basic calculation—weighted average ordinary shares outstanding	12,230,136	20,684,681
Dilutive effect of share options	—	4,895,125
Denominator for diluted calculation	12,230,136	25,579,806
Basic net (loss) income per ordinary share	(0.28)	0.39
Diluted net (loss) income per ordinary share	(0.28)	0.31

### NOTES TO THE CONSOLIDATED FINANCIAL STATEMENTS (Continued)

### FOR THE YEARS ENDED DECEMBER 31, 2016 AND 2017

### (Amounts in thousands except for number of shares and per share data)

## 14. NET (LOSS) INCOME PER SHARE (Continued)

For the years ended December 31, 2016 and 2017, the following shares outstanding were excluded from the calculation of diluted net (loss) income per ordinary share, as their inclusion would have been anti-dilutive for the periods prescribed.

	Year ended December 31,	
	2016	2017
Shares issuable upon exercise of share options	3,370,739	
Shares issuable upon conversion of Restricted Shared owned by the Founder	67,636,364	67,636,364
Shares issuable upon conversion of Class B Ordinary Shares owned by Red Better and Shunwei	67,636,364	67,636,364
Shares issuable upon conversion of Series A Preferred shares	18,181,818	18,181,818
Shares issuable upon exercise of unvested Restricted Shares owned by the Founder on behalf of certain key management		
founders	21,520,813	13,079,391

## 15. RELATED PARTY TRANSACTIONS

Name	Relationship with the Group
Mr. Chen	Founder
Xiaomi Inc.	Controlled by Xiaomi
Xiaomi H.K.	Controlled by Xiaomi
Xiaomi Telecommunication Technology	Controlled by Xiaomi
Tianjin Jinxing	Controlled by Xiaomi
Beijing Xiaomi Software Co., Ltd ("Xiaomi Software")	Controlled by Xiaomi

The Group's relationship with Xiaomi

Xiaomi is The Group's strategic partner and shareholder.

The Group's sales to Xiaomi is governed by a business cooperation agreement, pursuant to which Xiaomi is responsible for the distribution and sales of such products through their network and sales channels.

The Group also sells products through Xiaomi's online e-commerce channel Youpin.mi.com, and is charged of commissions pursuant to a commission sales agreement.

### Transaction with Xiaomi

### **Business cooperation agreement**

The current business corporation agreement entered into in 2017 with Xiaomi governs all the Group's sales to Xiaomi. It will expire in August 2018, and will automatically extend for successive one-year period unless objected by a party at least 30 days prior to the expiration of the then current term.

Under the business cooperation agreement, (i) products sold to Xiaomi are exclusively designed for and can only be sold to Xiaomi, (ii) Xiaomi shall purchase these products at a price that covers all of the



# NOTES TO THE CONSOLIDATED FINANCIAL STATEMENTS (Continued)

## FOR THE YEARS ENDED DECEMBER 31, 2016 AND 2017

### (Amounts in thousands except for number of shares and per share data)

### 15. RELATED PARTY TRANSACTIONS (Continued)

Group's costs of raw materials, outsourcing manufacture, models, logistics and paid intellectual property licensing fees, in connection with the manufacture and delivery of these products, and (iii) Xiaomi and the Group shall share gross profits, derived from sales of these products, the retail prices of which were set by Xiaomi and the Group together.

### Youpin commission sales agreement

The Group has entered into a commission sales agreement with Xiaomi for the sale of certain of the Group's own branded products. The commission sales agreement will expire on December 31, 2018 with no automatic renewal provision. Furthermore, this agreement may be terminated by Xiaomi with 30 days' written notice.

Under the commission sales agreement, the Group shall pay a service fee, 8% of the sales price excluding customers' refunds or as otherwise agreed by the parties with respect to specific product lines, as well as a deposit to Xiaomi. The retail prices of the Group's products on Youpin's platform shall be no higher than the sales price from any other e-commerce merchants or the Group's official offline sales channel, including in the event of sales or promotion.

### (1) Amount due from/to related parties:

	As of Dec	ember 31,
	2016 RMB	2017 RMB
Accounts receivable from a related party:	<u> </u>	RMD
Xiaomi Telecommunication Technology <sup>(a)</sup>	45,021	249,548
Other receivables from related parties:		
Xiaomi H.K. <sup>(b)</sup>	35,006	33,448
Xiaomi Inc. <sup>(C)</sup>	475	24,160
Total	35,481	57,608
Amounts due to related parties:		
Xiaomi Software <sup>(d)</sup>	32,252	32,228
Tianjin Jinxing <sup>(e)</sup>	_	2,500
Xiaomi Telecommunication Technology <sup>(a)</sup>	22	1,225
Total	32,274	35,953

# NOTES TO THE CONSOLIDATED FINANCIAL STATEMENTS (Continued)

# FOR THE YEARS ENDED DECEMBER 31, 2016 AND 2017

# (Amounts in thousands except for number of shares and per share data)

# 15. RELATED PARTY TRANSACTIONS (Continued)

(2) Purchase from a related party

		Xiaomi Telecommunication Technology <sup>(a)</sup>		ar ended ember 31, 2017 RMB 7 1,685
(3)	Revenue from a rela	ted party		
			Vear o Decem 2016 RMB	
		Xiaomi Telecommunication Technology <sup>(a)</sup>	299,827	739,464
(4)	Commission expense			
				ar ended ember 31, 2017 RMB
		Xiaomi Inc. <sup>(c)</sup>	16	6 3,327
(5)	Interest Expenses			
				ar ended ember 31, 2017 RMB
		Xiaomi Software <sup>(d)</sup>	1,76	1 1,761
		H	7-48	

#### NOTES TO THE CONSOLIDATED FINANCIAL STATEMENTS (Continued)

### FOR THE YEARS ENDED DECEMBER 31, 2016 AND 2017

#### (Amounts in thousands except for number of shares and per share data)

#### 15. RELATED PARTY TRANSACTIONS (Continued)

(6) Interest Income

	Year	ended
	Decen	ıber 31,
	2016	2017
	RMB	RMB
Xiaomi H.K. <sup>(b)</sup>	272	490

- (a) The balance due from Xiaomi Telecommunication Technology represents receivable arising from sales of water purifier and accessories. The balance due to Xiaomi Telecommunication Technology represents payable arising from purchase of Xiaomi branded products.
- (b) The balance due from Xiaomi H.K. represents loan and interest receivables from the related party. The loan is US\$5,000 with an interest rate of 3 month Libor add 10bps. The loan term is 3 months and will be automatically extended by another 3 months if the two parties do not raise any objections on the maturity date. The loan has been settled in April 2018.
- (c) Foshan Viomi sells its own brand products on the E-platform of Xiaomi Inc., which charges Foshan Viomi commission fee. The amount due from Xiaomi Inc. represents sales receivable net of commission fee.
- (d) The balance due to Xiaomi Software represents borrowing from the related party. The loan is RMB31,900 with an interest rate of 5.52% per annum. The loan term is 3 months and will be automatically extended by another 3 months if the two parties do not raise any objections on the maturity date. The loan has been settled in March 2018.
- (e) The balance due to Tianjin Jinxing represents US\$409 (equivalent to RMB2,671) that the Company received from Red Better with the understanding that RMB 2,500 will be repaid to Tianjin Jinxing in the PRC.

### **16. FAIR VALUE MEASUREMENTS**

Fair value reflects the price that would be received from selling an asset or paid to transfer a liability in an orderly transaction between market participants at the measurement date. When determining the fair value measurements for assets and liabilities required or permitted to be recorded at fair value, the Group considers the principal or most advantageous market in which it would transact and considers assumptions that market participants would use when pricing the assets or liabilities.

The Group applies a fair value hierarchy that requires an entity to maximize the use of observable inputs and minimize the use of unobservable inputs when measuring fair value. A financial instrument's categorization within the fair value hierarchy is based upon the lowest level of input that is significant to the fair value measurement. This guidance specifies a hierarchy of valuation techniques, which is based on whether the inputs into the valuation technique are observable or unobservable. The hierarchy is as follows:

Level 1—Valuation techniques in which all significant inputs are unadjusted quoted prices from active markets for assets or liabilities that are identical to the assets or liabilities being measured.

Level 2—Valuation techniques in which significant inputs include quoted prices from active markets for assets or liabilities that are similar to the assets or liabilities being measured and/or quoted prices for assets or liabilities that are identical or similar to the assets or liabilities being measured from markets that are not active. Also, model-derived valuations in which all significant inputs and significant value drivers are observable in active markets are Level 2 valuation techniques.

#### NOTES TO THE CONSOLIDATED FINANCIAL STATEMENTS (Continued)

## FOR THE YEARS ENDED DECEMBER 31, 2016 AND 2017

### (Amounts in thousands except for number of shares and per share data)

### 16. FAIR VALUE MEASUREMENTS (Continued)

Level 3—Valuation techniques in which one or more significant inputs or significant value drivers are unobservable. Unobservable inputs are valuation technique inputs that reflect the Group's own assumptions about the assumptions that market participants would use in pricing an asset or liability.

The fair value guidance describes three main approaches to measure the fair value of assets and liabilities: (1) market approach; (2) income approach and (3) cost approach. The market approach uses prices and other relevant information generated from market transactions involving identical or comparable assets or liabilities. The income approach uses valuation techniques to convert future amounts to a single present value amount. The measurement is based on the value indicated by current market expectations about those future amounts. The cost approach is based on the amount that would currently be required to replace an asset.

When available, the Group uses quoted market prices to determine the fair value of an asset or liability. If quoted market prices are not available, the Group will measure fair value using valuation techniques that use, when possible, current market-based or independently sourced market parameters, such as interest rates and currency rates.

### 17. COMMITMENTS AND CONTINGENCIES

### (a) Lease commitments

The Group leases its offices under non-cancelable operating lease agreements. The Group recognizes rental expense under such arrangements on a straight-line basis over the lease term.

As of December 31, 2017, future minimum commitments under non-cancelable agreements were as follows:

2018	2,448
2019	2,237
2020	1,869
2021 and after	<u>2,637</u> 9 191
	9,191

#### (b) Capital and other commitment

The Group did not have significant capital and other commitments as of December 31, 2017.

### (c) Legal proceedings

From time to time, the Group is subject to legal proceedings, investigations and claims incidental to the conduct of its business. As of December 31, 2017, the Group was not involved in any legal or administrative proceedings that may have a material adverse impact on the Group's business, balance sheets or results of operations and cash flows.

#### NOTES TO THE CONSOLIDATED FINANCIAL STATEMENTS (Continued)

### FOR THE YEARS ENDED DECEMBER 31, 2016 AND 2017

#### (Amounts in thousands except for number of shares and per share data)

#### **18. SUBSEQUENT EVENTS**

The Group has evaluated events subsequent to the balance sheet date of December 31, 2017 through June 26, 2018, the date on which the financial statements are available to be issued.

#### (1) Transfer and Surrender of Ordinary Shares

In June 2018, the Board of Directors and the shareholders approved a transfer and surrender of shares plan, pursuant to which, Mr. Chen, who holds 33,818,182 Class A ordinary shares on behalf of certain key management founders through Viomi Limited, transferred 16,145,454 Class A ordinary shares to key management founders and surrendered the remaining 17,672,728 Class A ordinary shares to the Company. Concurrently, the Board of Directors and shareholders of the Company approved the 2018 Share Incentive Plan, pursuant to which the maximum aggregate number of shares which may be issued was initially 17,672,728.

### (2) Issuance of New Share Options

Until April 2018, the Company granted 3,980,000 share options to its employees, under the 2015 Share Incentive Plan, with an exercise price of US\$0.55. These share options are subject to a vesting period of 4 to 5 years.

(3) Under a license agreement being effective from June 24, 2018, the Group have obtained an exclusive and royalty-free right to use 11 patents owned by the Founder and CEO.

### 19. UNAUDITED PRO FORMA BALANCE SHEET AND INCOME PER SHARE

Pursuant to the Company's Memorandum and Articles of Association, the Company's Series A Preferred Shares and Class B Ordinary Shares will be automatically converted into Class A ordinary shares upon the closing of a Qualified IPO. In addition, the vesting of Restricted Shares granted to the Founder will accelerate upon the closing of a Qualified IPO.

The unaudited pro forma balance sheet as of December 31, 2017 presents an adjusted financial position as if all Class A and Class B Ordinary Shares granted to the Founders have been vested and all Series A Preferred Shares and Class B Ordinary Shares have been converted into ordinary shares as if the conversion occurred on the balance sheet date. Accordingly, the carrying value of the preferred shares and relevant liabilities were reclassified from preferred shares and liabilities to ordinary shares and additional paid in capital for such pro forma presentation.

The following table sets forth the computation of unaudited pro forma basic and diluted net income per share for the year ended December 31, 2017 after giving effect to the assumption that all Class A and Class B Ordinary Shares granted to the Founders have been vested and all Series A Preferred Shares and

# NOTES TO THE CONSOLIDATED FINANCIAL STATEMENTS (Continued)

# FOR THE YEARS ENDED DECEMBER 31, 2016 AND 2017

# (Amounts in thousands except for number of shares and per share data)

# 19. UNAUDITED PRO FORMA BALANCE SHEET AND INCOME PER SHARE (Continued)

Class B Ordinary Shares have been converted into ordinary shares as if the conversion occurred as of the beginning of the period or the original date of issuance, if later:

	Year ended December 31, 2017 RMB
Basic net income per share	
Numerator:	
Net income attributable to ordinary shareholders	8,033
Pro forma effect of conversion of unvested shares	8,103
Pro forma effect of conversion of Series A Preferred Shares and Class B Ordinary Shares	80,108
Pro forma net income attributable to ordinary shareholders—basic	96,244
Denominator:	
Denominator for basic calculation—weighted average number of ordinary shares outstanding	20,684,681
Pro forma effect of conversion of unvested shares	25,363,637
Pro forma effect of conversion of Series A Preferred Shares and Class B Ordinary Shares	136,545,455
Denominator for pro forma basic net income per share calculation	182,593,773
Pro forma basic net income per share attributable to ordinary shareholders	0.53

	Year ended December 31, 2017 RMB
Diluted net income per share	KMD
Numerator:	
Pro forma net income attributable to ordinary shareholders—basic	96,244
Denominator:	
Denominator for pro forma basic net income per share calculation	182,593,773
Dilutive ordinary share options	4,895,125
Denominator for pro forma diluted net income per share calculation	187,488,898
Pro forma diluted net income per share attributable to ordinary shareholders	0.51

#### NOTES TO THE CONSOLIDATED FINANCIAL STATEMENTS (Continued)

## FOR THE YEARS ENDED DECEMBER 31, 2016 AND 2017

### (Amounts in thousands except for number of shares and per share data)

### 20. RESTRICTED NET ASSETS

Relevant PRC laws and regulations permit payments of dividends by the Group's entities incorporated in the PRC only out of their retained earnings, if any, as determined in accordance with PRC accounting standards and regulations. In addition, the Company's entities in the PRC are required to annually appropriate 10% of their net after-tax income to the statutory general reserve fund prior to payment of any dividends, unless such reserve funds have reached 50% of their respective registered capital. As a result of these and other restrictions under PRC laws and regulations, the Company's entities incorporated in the PRC are restricted in their ability to transfer a portion of their net assets to the Company either in the form of dividends, loans or advances, which restricted portion as calculated under U.S. GAAP amounted to RMB12,500 and RMB18,750 as of December 31, 2016 and 2017. There are no differences between U.S. GAAP and PRC accounting standards in connection with the reported net assets of the legally owned subsidiaries in the PRC and the VIE. Even though the Company currently does not require any such dividends, loans or advances from the PRC entities for working capital and other funding purposes, the Company in the future require additional cash resources from them due to changes in business conditions, to fund future acquisitions and development, or merely to declare and pay dividends or distributions to its shareholders. Except for the above, there is no other restriction on use of proceeds generated by the Group's subsidiaries and VIE to satisfy any obligations of the Company.

For the year ended December 31, 2017, the Company performed a test on the restricted net assets of subsidiaries and VIE in accordance with Securities and Exchange Commission Regulation S-X Rule 4-08 (e) (3), "General Notes to Financial Statements" and concluded that the restricted net assets exceeded 25% of the consolidated net assets of the Company as of December 31, 2016 and 2017 and the condensed financial information of the Company are required to be presented.

# NOTES TO THE CONSOLIDATED FINANCIAL STATEMENTS (Continued)

# FOR THE YEARS ENDED DECEMBER 31, 2016 AND 2017

# (Amounts in thousands except for number of shares and per share data)

# 21. ADDITION INFORMATION—CONDENSED FINANCIAL INFORMATION OF PARENT COMPANY

BALANCE SHEETS

		As of December 31,	
	2016 RMB	2017 RMB	2017 US\$
	KMD	KMD	(Note2(e))
Assets			
Current assets			
Cash and cash equivalents	33,046	34,012	5,14
Amounts due from related parties	106,509	101,191	15,29
Total current assets	139,555	135,203	20,43
Investments in subsidiaries and VIEs	11,137	108,751	16,43
Total assets	150,692	243,954	36,86
Liabilities			
Current liabilities			
Accrued expenses and other liabilities	1,083	496	7
Share-based compensation liabilities	4,550	4,738	71
Total current liabilities	5,633	5,234	79
Total liabilities	5,633	5,234	75
Mezzanine equity	5,655	5,254	75
Class B redeemable convertible ordinary shares ("Class B Ordinary Shares") (US\$0.0001 par value; 135,272,728			
shares authorized and issued as of December 31, 2016 and 2017; 84,545,455 shares outstanding , and liquidation			
value of RMB9,306 as of December 31, 2016 and December 31, 2017; and none (unaudited) outstanding on a pro			
forma basis as of December 31, 2017)	272,720	256.883	38,82
Series A redeemable convertible preferred shares ("Series A Preferred Shares") (US\$0.0001 par value; 18,181,818	2, 2,, 20	200,000	50,01
shares authorized, issued and outstanding as of December 31, 2016 and 2017; liquidation value of RMB183,453 as			
of December 31, 2016 and 2017, respectively; and none (unaudited) outstanding on a pro forma basis as of			
December 31, 2017)	151,279	151,045	22,82
Total mezzanine equity	423,999	407,928	61,64
Shareholders' deficit			
Class A ordinary shares (US\$0.0001 par value; 346,545,454 shares authorized and 33,818,182 shares issued as of			
December 31, 2016 and 2017; 16,909,090 and 25,363,636 shares outstanding as of December 31, 2016 and 2017,			
respectively; and 187,272,728 (unaudited) outstanding on a pro forma basis as of December 31, 2017)	10	15	
Additional paid-in capital	6,031	9,666	1,46
Accumulated deficit	(247,875)	(160,885)	(24,31
Accumulated other comprehensive loss	(37,106)	(18,004)	(2,72
Total shareholders' deficit	(278,940)	(169,208)	(25,52
Total liabilities, mezzanine equity and shareholders' deficit	150,692	243,954	36,86
7.54			

# NOTES TO THE CONSOLIDATED FINANCIAL STATEMENTS (Continued)

# FOR THE YEARS ENDED DECEMBER 31, 2016 AND 2017

# (Amounts in thousands except for number of shares and per share data)

# 21. ADDITION INFORMATION—CONDENSED FINANCIAL INFORMATION OF PARENT COMPANY (Continued)

# STATEMENTS OF COMPREHENSIVE (LOSS) INCOME

	Year	Year ended December 31,		
	2016	2017	2017	
	RMB	RMB	US\$	
			(Note2(e))	
Share of income of subsidiaries and VIEs	15,533	92,124	13,922	
Interest income	726	1,116	170	
Net income	16,259	93,240	14,092	
Other comprehensive (loss) income:				
Foreign currency translation adjustments, net of nil tax	(23,080)	19,102	2,887	
Total comprehensive (loss) income	(6,821)	112,342	16,979	

# NOTES TO THE CONSOLIDATED FINANCIAL STATEMENTS (Continued)

# FOR THE YEARS ENDED DECEMBER 31, 2016 AND 2017

# (Amounts in thousands except for number of shares and per share data)

# 21. ADDITION INFORMATION—CONDENSED FINANCIAL INFORMATION OF PARENT COMPANY (Continued)

# STATEMENTS OF CASH FLOW

	Year	er 31,	
	2016	2017	2017
	RMB	RMB	US\$
			(Note2(e))
Net Cash provided by Operating Activities	72	221	33
Borrowing provided to Viomi HK	(31,690)		
Net Cash used in Investing Activities	(31,690)	_	_
Cash received from a shareholder		2,671	404
Net Cash provided by Financing Activities		2,671	404
Effect of exchange rate changes on cash and cash equivalents	1,333	(1,926)	(291)
(Decrease) increase in cash and cash equivalent	(30,285)	966	146
Cash and cash equivalents at beginning of the year	63,331	33,046	4,994
Cash and cash equivalents at end of the year	33,046	34,012	5,140

### NOTES TO THE CONSOLIDATED FINANCIAL STATEMENTS (Continued)

### FOR THE YEARS ENDED DECEMBER 31, 2016 AND 2017

### (Amounts in thousands except for number of shares and per share data)

# 21. ADDITION INFORMATION—CONDENSED FINANCIAL INFORMATION OF PARENT COMPANY (Continued)

### NOTES OF THE CONDENSED FINANCIAL STATEMENT

### (1) BASIS FOR PREPARATION

The condensed financial information of the Company has been prepared using the same accounting policies as set out in the Group's consolidated financial statements except that the Company has used the equity method to account for investments in its subsidiaries.

### (2) INVESTMENTS IN SUBSIDIARIES

The Company and its subsidiaries were included in the consolidated financial statements where the inter-company transactions and balances were eliminated upon consolidation. For the purpose of the Company's stand-alone financial statements, its investments in subsidiaries were reported using the equity method of accounting. The Company's share of income from its subsidiaries were reported as equity in earnings of subsidiaries in the accompany financial statements.

# UNAUDITED INTERIM CONDENSED CONSOLIDATED BALANCE SHEETS

# AS OF DECEMBER 31, 2017 AND JUNE 30, 2018

# (Amounts in thousands except for number of shares and per share data)

		As of December 31,	As of	June 30,		rma As of (Note 17)
	Note	2017	2018	2018	2018	2018
		RMB	RMB	US\$ (Note 2(b))	RMB	US\$ (Note 2(b))
Assets						
Current assets						
Cash and cash equivalents	3	279,952	256,952	38,832	256,952	38,832
Accounts and notes receivable from third parties (net of allowance of nil and nil as of December 31, 2017 and June 30, 2018, respectively)		4,348	129,462	19,565	129,462	19,565
Accounts receivable from a related party (net of allowance of nil and nil as of December 31, 2017 and June 30,						
2018, respectively)	14	249,548	333,731	50,435	333,731	50,435
Other receivables from related parties (net of allowance of nil and nil as of December 31, 2017 and June 30,						
2018, respectively)	14	57,608	10,954	1,655	10,954	1,655
Inventories	4	50,692	166,276	25,128	166,276	25,128
Prepaid expenses and other assets	5	23,283	105,510	15,945	105,510	15,945
Total current assets		665,431	1,002,885	151,560	1,002,885	151,560
Non-current assets						
Prepaid expenses and other assets	5	_	4,701	710	4,701	710
Property, plant and equipment, net	6	3,086	3,380	511	3,380	51
Deferred tax assets	9	3,048	5,889	890	5,889	89
Total non-current assets		6,134	13,970	2,111	13,970	2,111
Total assets		671,565	1,016,855	153,671	1,016,855	153,671
Liabilities, mezzanine equity and shareholders' (deficit) equity						-
Current liabilities						
Accounts payable (including accounts payable of the consolidated VIEs without recourse to the Group of RMB291,643 and RMB498,091 as of December 31, 2017 and June 30, 2018, respectively)		291,643	498,091	75,273	498,091	75,273
Advances from customers (including advances from customers of the consolidated VIEs without recourse to the						
Group of RMB27,015 and RMB53,741 as of December 31, 2017 and June 30, 2018, respectively)		27,015	53,741	8,122	53,741	8,122
Amount due to related parties (including amount due to related parties of the consolidated VIEs without recourse to the Group of RMB35,953 and RMB3,017 as of December 31, 2017 and June 30, 2018,						
respectively)	14	35,953	3,017	456	3,017	45
Accrued expenses and other liabilities (including accrued expenses and other liabilities of the consolidated VIEs without recourse to the Group of RMB60,953 and RMB124,244 as of December 31, 2017 and June 30, 2018, respectively)	7	61,424	128.282	19,386	128.094	19.357
Share-based compensation liabilities (including share-based compensation liabilities of the consolidated VIEs	/	01,424	120,202	15,500	120,034	10,00
without recourse to the Group of nil and nil as of December 31, 2017 and June 30, 2018, respectively)	12	4,738	5,109	772		
Income tax payables (including income tax payables of the consolidated VIEs without recourse to the Group of	12	4,730	5,105	112		
RMB11,612 and RMB9,047 as of December 31, 2017 and June 30, 2018, respectively)		11,612	9,047	1,367	9,047	1,367
Total current liabilities		432,385	697,287	105,376	691,990	104,575
Non-current liabilities		432,303	057,207	103,370	051,550	104,57
Accrued expenses and other liabilities (including accrued expenses and other liabilities of the consolidated VIEs without recourse to the Group of RMB460 and RMB176 as of December 31, 2017 and June 30, 2018,						
respectively)	7	460	176	27	176	22
Total non-current liabilities		460	176	27	176	27
Total liabilities		432,845	697,463	105,403	692,166	104,602
Commitments and contingencies	15	452,045	057,400	105,405	052,100	10-4,002
Communents and contingencies	10					

# UNAUDITED INTERIM CONDENSED CONSOLIDATED BALANCE SHEETS (Continued)

### AS OF DECEMBER 31, 2017 AND JUNE 30, 2018

# (Amounts in thousands except for number of shares and per share data)

		As of December 31,	As of J	June 30,		ma As of (Note 17)
	Note	2017 RMB	2018 RMB	2018 US\$	2018 RMB	2018 US\$
		Rind	RMD	(Note 2(b))	Ruib	(Note 2(b))
Mezzanine equity						
Class B redeemable convertible ordinary shares ("Class B Ordinary Shares") (US\$0.0001 par value; 135,272,728 shares authorized and issued as of December 31, 2017 and June 30, 2018; 84,545,455 shares outstanding, and liquidation value of RMB9,306 as of December 31, 2017 and June 30, 2018; and none	11.10	256 002	260 122	20.211		
(unaudited) outstanding on a pro forma basis as of June 30, 2018) Series A redeemable convertible preferred shares ("Series A Preferred Shares") (US\$0.0001 par value;	11,12	256,883	260,123	39,311	_	_
Series A retermable conventible preferero shares ("Series A Preferero Shares") (US\$0,0001 par value; 18,181,818 shares authorized, issued and outstanding as of December 31, 2017 and June 30, 2018; liquidation value of RMB183,453 as of December 31, 2017 and June 30, 2018, respectively; and none (unaudited) outstanding on a pro forma basis as of June 30, 2018)	11	151,045	157,433	23,792	_	_
Total mezzanine equity		407,928	417,556	63,103		
Shareholders' (deficit) equity						
Class A ordinary shares (US\$0.0001 par value; 346,545,454 shares authorized as of December 31, 2017 and June 30, 2018, respectively; 33,818,182 and 16,145,454 shares issued as of December 31, 2017 and June 30, 2018, respectively; 25,363,658 and 13,609,090 shares outstanding as of December 31, 2017 and June 30,						
2018, respectively; and 169,600,000 (unaudited) outstanding on a pro forma basis as of June 30, 2018)	10,12	15	8	1	103	16
Additional paid-in capital		9,666	13,446	2,032	436,204	65,921
Accumulated deficit		(160,885)	(90,594)	(13,691)	(90,594)	(13,691)
Accumulated other comprehensive loss		(18,004)	(21,024)	(3,177)	(21,024)	(3,177)
Total shareholders' (deficit) equity		(169,208)	(98,164)	(14,835)	324,689	49,069
Total liabilities, mezzanine equity and shareholders' (deficit) equity		671,565	1,016,855	153,671	1,016,855	153,671

The accompanying notes are an integral part of these unaudited interim condensed consolidated financial statements.

# UNAUDITED INTERIM CONDENSED CONSOLIDATED STATEMENTS OF COMPREHENSIVE INCOME

### FOR THE SIX MONTHS ENDED JUNE 30, 2017 AND 2018

# (Amounts in thousands except for number of shares and per share data)

			x months ende							
	Note	Note	Note	Note	Note	Note	Note	2017	2018	2018
		RMB	RMB	US\$						
				(Note 2(b))						
Net revenues:										
A related party	14	243,169	651,538	98,463						
Third parties		27,456	388,641	58,733						
Total net revenues	8	270,625	1,040,179	157,196						
Cost of revenues:		(0)	(5.000)	(015						
Purchase from a related party		(8)	(5,390)	(815						
Purchase from third parties		(190,453)	(745,240)	(112,623						
Total cost of revenues	8	(190,461)	(750,630)	(113,438						
Gross profit		80,164	289,549	43,758						
Operating expenses <sup>(1)</sup>										
Research and development expenses		(22,177)	(49,047)	(7,412						
Selling and marketing expenses (including RMB422 and RMB2,770 with related parties for the six months ended June 30, 2017 and 2018,										
respectively)		(32,422)	(146,589)	(22,153						
General and administrative expenses		(5,869)	(14,837)	(2,242						
Total operating expenses		(60,468)	(210,473)	(31,807						
Other income		1,866	148	22						
Income from operations		21,562	79,224	11,973						
Interest income (including net interest expense of RMB633 and RMB333 with related parties for the six months ended June 30, 2017 and 2018,										
respectively)		926	2,659	402						
Income before income tax expenses		22,488	81,883	12,375						
Income tax expenses	9	(3,569)	(11,592)	(1,753						
Net income		18,919	70,291	10,622						
Net income attributable to Viomi Technology Co., Ltd (the "Company")		18,919	70,291	10,622						
Accretion of Series A Preferred Shares	11	(4,392)	(4,318)	(652)						
Cumulative dividend on Series A Preferred Shares		(5,496)	(5,097)	(770						
Cumulative dividend on Class B Ordinary Shares		(446)	(414)	(62						
Undistributed earnings allocated to Series A preferred shares		(833)	(6,482)	(980)						
Undistributed earnings allocated to Class B ordinary shares		(6,201)	(48,224)	(7,288						
Undistributed earnings allocated to unvested Class A ordinary shares		(775)	(2,926)	(442)						
Net income attributable to ordinary shareholders of the Company		776	2,830	428						
Net income		18,919	70,291	10,622						
Other comprehensive income (loss), net of tax										
Foreign currency translation adjustment		7,321	(3,020)	(456						
Total comprehensive income		26,240	67,271	10,166						
Net income per share attributable to ordinary shareholders of the Company:	4.0	0.67								
Net income per ordinary share-basic	13	0.05	0.11	0.02						
Net income per ordinary share-diluted	13	0.04	0.09	0.01						
Weighted average number of ordinary shares used in calculating net income per share	10	10,000,007	0 4 0 4 0 0 0 -	0 4 0 4 0						
Ordinary share—basic	13	16,909,090	24,919,286	24,919,286						
Ordinary share—diluted	13	21,557,912	31,434,510	31,434,510						

(1) Share-based compensation was allocated in operating expenses as follows:

	Note	For the s	six months of 2018 RMB	ended June 30, 2018 US\$ (Note 2(b))
General and administrative expenses	12	2,244	986	149
Research and development expenses	12	1,492	4,228	639
Selling and marketing expenses	12	333	2,560	387

The accompanying notes are an integral part of these unaudited interim condensed consolidated financial statements.

# UNAUDITED INTERIM CONDENSED CONSOLIDATED STATEMENTS OF CHANGES IN SHAREHOLDER'S DEFICIT

# FOR THE SIX MONTHS ENDED JUNE 30, 2017 AND 2018

# (Amounts in thousands except for number of shares and per share data)

			Additional		Accumulated Other	Total
	Shares	Amount	Paid-in Capital	Accumulated Deficit	Comprehensive Loss	Shareholders' Deficit
		RMB	RMB	RMB	RMB	RMB
Balance as of January 1, 2017	16,909,090	10	6,031	(247,875)	(37,106)	(278,940)
Net income	—	—	—	18,919	—	18,919
Share-based compensation related to Restricted Shares	—	—	1,905	—	—	1,905
Share-based compensation related to 2015 Share Incentive Plan	—	—	2,021	—	—	2,021
Accretion of Series A Preferred Shares	—	—	(4,392)	—	—	(4,392)
Foreign currency translation adjustment					7,321	7,321
Balance as of June 30, 2017	16,909,090	10	5,565	(228,956)	(29,785)	(253,166)
Balance as of January 1, 2018	25,363,636	15	9,666	(160,885)	(18,004)	(169,208)
Net income	—	_	_	70,291		70,291
Surrender and cancellation of Class A ordinary shares (Note 10)	(11,754,546)	(7)	464			457
Share-based compensation related to Restricted Shares	—	_	714	_		714
Share-based compensation related to 2015 Share Incentive Plan	—	_	6,920	_	_	6,920
Accretion of Series A Preferred Shares	—	—	(4,318)	—	—	(4,318)
Foreign currency translation adjustment	—	_	—		(3,020)	(3,020)
Balance as of June 30, 2018	13,609,090	8	13,446	(90,594)	(21,024)	(98,164)

The accompanying notes are an integral part of these unaudited interim condensed consolidated financial statements.

# UNAUDITED INTERIM CONDENSED CONSOLIDATED STATEMENTS OF CASH FLOWS

# FOR THE SIX MONTHS ENDED JUNE 30, 2017 AND 2018

# (Amounts in thousands except for number of shares and per share data)

Tash flows from operating activities       18,919       70,291       10,62         Net income       18,919       70,291       10,62         Adjustment to reconcile net income to net cash provided by (used in) operating activities:       974       1,110       10         Depreciation and amortization       794       1,110       10       10         Inventory write-down       17       98       11       10       10         Share-based compensation       4,069       7,774       1,17       Deferred income tax benefits       (201)       (2,841)       (4         Changes in operating assets and liabilities:       (34,778)       (84,183)       (12,72)       (12,4,143)       (12,642)         Accounts receivable from a related party       (34,778)       (84,183)       (12,72)       (12,4,42)         Other receivables from related parties       (5,379)       (82,227)       (12,4,42)         Other receivables from customers       23,148       26,726       4.00         Income tax payable       (4,484)       206,448       31,11         Advances from customers       23,148       26,726       4.00         Income tax payables       16,234       66,839       10,11         Ret experivore dot by (used in) operating activities <t< th=""><th></th><th></th><th>ix months ended</th><th></th></t<>			ix months ended	
Control         Control <t< th=""><th></th><th></th><th></th><th></th></t<>				
Net income       18,919       70,291       10,62         Adjustment to reconcile net income to net cash provided by (used in) operating activities:       794       1,110       10         Depreciation and amoritzation       794       1,110       10       10         Inventory write-down       17       98       10         Share-based compensation       4,069       7,774       1,17         Deferred income tax benefits       (201)       (2,841)       (4,47)         Accounts receivable from a related parties       (727)       (125,114)       (18,90)         Accounts receivable from a related parties       (34,778)       (84,183)       (12,77,40)         Other receivable from related parties       (34,377)       (84,227)       (12,41)         Accounts receivable from related parties       (34,377)       (84,183)       (12,77,40)         Accounts receivable from related parties       (3,337)       (3,982)       (1,14)         Advances from customers       23,148       26,726       4,00         Income tax payable       (3,427)       (6,6,839       10,10         Net cash provided by (used in) operating activities       7,737       (17,880)       (2,70)         Cash received from loan repayment from a related party       —       31,441 </th <th></th> <th>RMD</th> <th>RND</th> <th>(Note 2(b))</th>		RMD	RND	(Note 2(b))
Adjustment to reconcile net income to net cash provided by (used in) operating activities:       794       1,110       116         Depreciation and amorization       794       1,110       117       98       11         Inventory write-down       17       98       11       117       98       11         Share-based compensation       4,069       7,774       1,11       117       08       11       116         Changes in operating assets and liabilities:       (201)       (2,841)       (48       115,682)       (17,48       116,682)       (17,48       116,682)       (17,48       115,682)       (17,44       115,682)       (17,48       116,682)       (17,48       116,682)       (17,48       115,682)       (17,48       116,682)       (17,48       116,682)       (17,48       116,682)       (17,48       116,682)       (17,48       116,682)       (17,48       116,682)       (17,48       116,682)       (17,48       116,682)       (17,48       116,682)       (17,48       116,883)       (14,484       116,183)       (12,72)       (12,44)       116,184       116,184       116,184       116,184       116,184       116,184       116,184       116,184       116,184       116,184       116,184       116,184       116,184	Cash flows from operating activities			
Depreciation and amortization         794         1,110         16           Inventory write-down         17         98         1           Share-based compensation         40.66         7,774         1,17           Deferred income tax benefits         (201)         (2,841)         (44           Changes in operating assets and liabilities:         (201)         (2,841)         (42           Accounts receivable from third parties         (727)         (125,114)         (18,90)           Accounts receivable from a related party         (34,778)         (84,183)         (12,77)           Inventories         (9,408)         (115,682)         (12,74)           Other receivables from related parties         (3,837)         13,982         2,11           Amount due to related parties         (3,837)         13,982         2,11           Advances from customers         (23,148         26,726         4,00           Income tax payable         3,327         (2,565)         (33           Accrued expenses and other liabilities         16,234         66,839         10,10           Net cash provided by (used in) operating activities         7,737         (17,800)         (2,70)           Cash received from loan repayment from a related party         - <td< td=""><td>Net income</td><td>18,919</td><td>70,291</td><td>10,622</td></td<>	Net income	18,919	70,291	10,622
Inventory write-down       17       98       1         Share-based compensation       4,069       7,774       1,11         Deferred income tax benefits       (201)       (2,841)       (42         Changes in operating assets and liabilities:       (201)       (2,841)       (42         Accounts and notes receivable from third parties       (727)       (12,5114)       (18,90)         Accounts receivable from a related party       (34,778)       (84,183)       (12,7,77)         Inventories       (9,408)       (115,682)       (17,46)         Prepaid expenses and other assets       (5,379)       (82,227)       (12,42)         Other receivables from related parties       (38,37)       13,982       2,111         Advances from customers       (23,148)       26,726       4,033         Income tax payable       (4,849)       206,448       31,112         Advances from customers       (23,148)       26,726       (33,37)         Income tax payables       (33,27)       (2,55)       (33,37)         Accounts payable       (4,249)       206,448       31,112         Advances from investing activities       (245)       25,536       3,827         Ash flows from investing activities       (245)       25,36				
Share-based compensation       4,069       7,774       1,17         Deferred income tax benefits       (201)       (2,841)       (42         Changes in operating assets and liabilities:       (201)       (2,841)       (18,90)         Accounts receivable from third parties       (727)       (12,5114)       (18,90)         Accounts receivable from related party       (3,4,778)       (84,183)       (12,77)         Inventories       (9,408)       (11,682)       (17,462)         Prepaid expenses and other assets       (5,379)       (82,227)       (12,44)         Other receivables from related parties       (408)       14,64       22         Accounts payable       (4,849)       206,448       31,11         Advances from customers       23,148       26,726       4,00         Income tax payables       16,234       66,839       10,10         Net cash provided by (used in) operating activities       7,737       (17,880)       (2,77)         Cash flows from financing activities       (245)       25,336       3,827         Cash received from loan repayment from a related party       —       31,441       4,77         Purchase of equipment       (245)       25,336       3,827         Cash pay for in a related party<	Depreciation and amortization		1,110	16
Deferred income tax benefits       (201)       (2,841)       (447)         Changes in operating assets and liabilities:       (34,778)       (84,183)       (12,77)         Accounts receivable from a related party       (34,778)       (84,183)       (12,77)         Inventories       (9,408)       (115,682)       (17,44)         Prepaid expenses and other assets       (5,379)       (82,227)       (12,44)         Other receivables from related parties       (3,837)       13,982       2,11         Amount due to related parties       (3,837)       13,982       2,11         Advances from customers       (2,3148)       26,726       4,00         Income tax payable       (4,849)       206,448       31,11         Advances from customers       2,3148       26,726       4,00         Income tax payables       3,327       (2,565)       (38)         Accurued expense and other liabilities       7,737       (17,880)       (2,70)         Cash received from loan repayment from a related party       —       31,441       4,77         Purchase of equipment       (245)       (6,105)       (92)         Cash received from a shareholder       —       2,705       44         Cash received from a shareholder       —		17	98	1
Changes in operating assets and liabilities:       (27)       (125,114)       (18,90)         Accounts and notes receivable from third parties       (34,778)       (84,183)       (12,77)         Inventories       (9,408)       (115,622)       (17,44)         Prepaid expenses and other assets       (5,379)       (82,227)       (12,42)         Other receivables from related parties       (3,837)       13,982       2,11         Amount due to related parties       (4,849)       206,448       31,142         Advances from customers       23,148       26,726       4,00         Income tax payable       (4,849)       206,448       31,112         Advances from customers       16,234       66,839       10,10         Net cash provided by (used in) operating activities       7,737       (17,880)       (2,70)         Cash flows from loan repayment from a related party       —       31,441       4,75         Purchase of equipment       (245)       (25,136)       382         Repayment of debt to a related party       —       (31,900)       (4,82)         Cash received from a shareholder       —       2,705       40         Cash received from loan repayment from a related party       —       (31,900)       (4,82)	Share-based compensation	4,069	7,774	1,17
Accounts and notes receivable from third parties       (727)       (125,114)       (18,90)         Accounts receivable from a related party       (34,778)       (84,183)       (12,77)         Inventories       (9,408)       (115,682)       (17,44)         Prepaid expenses and other assets       (5,379)       (82,227)       (124,47)         Other receivables from related parties       (3,837)       13,982       2,11         Amount due to related parties       (3,837)       13,982       2,11         Advances from customers       (23,148)       26,726       4,02         Accounts payable       (4,849)       206,448       31,11         Advances from customers       16,234       66,839       10,10         Net cash provided by (used in) operating activities       7,737       (17,800)       (2,70)         Cash frow from inancing activities       (245)       25,336       3,82         Cash received from a shareholder       -       31,401       4,75         Purchase of equipment       (245)       25,336       3,82         Cash received from a shareholder       -       2,705       44         Cash received from a shareholder       -       2,705       44         Cash paid to a related party       -	Deferred income tax benefits	(201)	(2,841)	(42
Accounts receivable from a related party       (34,778)       (84,183)       (12,72)         Inventories       (9,408)       (115,682)       (17,48)         Prepaid expenses and other assets       (5,379)       (82,227)       (12,42)         Other receivables from related parties       (38,37)       13,982       2,111         Amount due to related parties       408       1,464       22         Accounts payable       (4,849)       206,448       31,162         Advances from customers       23,148       26,726       4,033         Income tax payables       3,327       (2,565)       (38         Accrued expense and other liabilities       16,234       66,839       10,101         Net cash provided by (used in) operating activities       7,737       (17,880)       (2,77)         Cash flows from investing activities       7,737       (17,880)       (2,77)         Cash neceived from loan repayment from a related party       —       31,441       4,75         Purchase of equipment       (245)       (6,105)       (92)         Net cash (used in) provided by investing activities       (245)       25,336       3.82         Cash flows from financing activities       —       (31,900)       (4,82)       26,419	Changes in operating assets and liabilities:			
Inventories       (9,408)       (115,682)       (17,462)         Prepaid expenses and other assets       (5,379)       (82,227)       (12,42)         Other receivables from related parties       (3,837)       13,982       2,11         Amount due to related parties       (4,849)       206,448       31,115         Advances from customers       (23,148)       26,726       4,003         Income tax payables       (3,237)       (17,880)       (2,77)         Accrued expense and other liabilities       16,234       66,839       10,100         Net cash provided by (used in) operating activities       7,737       (17,880)       (2,77)         Cash received from loan repayment from a related party       —       31,441       4,77         Purchase of equipment       (245)       (6,105)       (92)         Net cash used in) provided by investing activities       (245)       (25,53)       (38)         Cash received from shareholder       —       31,441       4,77         Purchase of equipment       (245)       (25,53)       (38)         Cash flows from financing activities       —       (31,900)       (4,82)         Cash received from a shareholder       —       (31,900)       (4,82)         Cash areceived from a sha	Accounts and notes receivable from third parties	(727)	(125,114)	(18,90
Prepaid expenses and other assets $(5,379)$ $(82,227)$ $(12,42)$ Other receivables from related parties $(3,837)$ $13,982$ $2,111$ Amount due to related parties $408$ $1,464$ $222$ Accounts payable $(4,849)$ $206,448$ $31,112$ Advances from customers $23,148$ $26,726$ $4,032$ Income tax payables $3,327$ $(2,565)$ $(332)$ Accrued expense and other liabilities $16,234$ $66,839$ $10,102$ Net cash provided by (used in) operating activities $7,737$ $(17,880)$ $(2,77)$ Cash flows from investing activities $(245)$ $(61,105)$ $(92)$ Cash received from loan repayment from a related party— $31,441$ $4,75$ Purchase of equipment $(245)$ $(25,136)$ $382$ Cash flows from financing activities $(245)$ $(25,136)$ $382$ Cash received from a shareholder— $(31,900)$ $(4,82)$ Cash received from a shareholder— $(5,100)$ $(72)$ Net cash used in financing activities— $(5,100)$ $(72)$ Net cash used in financing activities— $(34,195)$ $(5,112)$ Cash and cash equivalents $(6,545)$ $(23,000)$ $(3,47)$ Cash and cash equivalents at the beginning of the period $156,930$ $279,952$ $42,30$ Cash and cash equivalents at the end of the period $153,475$ $256,952$ $38,830$ Cash and cash equivalents at the end of the period $153,475$ $256,952$	Accounts receivable from a related party	(34,778)	(84,183)	(12,72
Other receivables from related parties       (3,837)       13,982       2,11         Amount due to related parties       408       1,464       22         Accounts payable       (4,849)       206,448       31,12         Advances from customers       23,148       26,726       4,03         Income tax payables       3,237       (2,565)       (3,837)       13,982       2,71         Accrued expense and other liabilities       16,234       66,839       10,10       0       0,27         Cash flows from investing activities       7,737       (17,880)       (2,76         Cash received from loan repayment from a related party       —       31,441       4,77         Purchase of equipment       (245)       (26,105)       (92         Net cash (used in) provided by investing activities       (245)       25,336       3,82         Cash flows from financing activities       (245)       25,030       (4,82         Cash received from a shareholder       —       (3,190)       (4,82         Cash received from a shareholder       —       (5,000)       (77         Repayment of debt to a related party       —       (3,190)       (4,82         Cash paid to a related party       —       (5,000)       (77	Inventories	(9,408)	(115,682)	(17,48
Amount due to related parties       408       1,464       22         Accounts payable       (4,849)       206,448       31,11         Advances from customers       23,148       26,726       4,03         Income tax payables       3,327       (2,565)       (36         Accrued expense and other liabilities       16,224       66,839       10,11         Net cash provided by (used in) operating activities       7,737       (17,880)       (2,70)         Cash flows from investing activities       7,737       (17,880)       (2,70)         Cash received from loan repayment from a related party       —       31,441       4,75         Purchase of equipment       (245)       25,336       3,82         Cash flows from financing activities       (245)       25,336       3,82         Cash received from a shareholder       —       31,441       4,75         Quechas used in provided by investing activities       (245)       25,336       3,82         Cash flows from financing activities       —       31,441       4,75         Cash received from a shareholder       —       31,441       4,75         Cash actio a related party       —       (31,900)       (4,82         Cash used in financing activities       —	Prepaid expenses and other assets	(5,379)	(82,227)	(12,42
Accounts payable       (4,849)       206,448       31,15         Advances from customers       23,148       26,726       4,00         Income tax payables       3,327       (2,565)       (38         Accrued expense and other liabilities       16,234       66,839       10,10         Net cash provided by (used in) operating activities       7,737       (17,880)       (2,76)         Cash flows from investing activities       7,737       (17,880)       (2,77)         Cash received from loan repayment from a related party       —       31,441       4,75         Purchase of equipment       (245)       (6,105)       (92)         Net cash (used in) provided by investing activities       (245)       25,336       3.82         Cash flows from financing activities       (245)       25,336       3.82         Cash received from a shareholder       —       (31,900)       (4,82         Cash neceived from a shareholder       —       (31,900)       (75)         Cash received from a shareholder       —       (34,195)       (5,106)         Cash and cash equivalents       (6,545)       (23,000)       (3,47)         Cash and cash equivalents at the beginning of the period       165,930       279,952       42,300         Cas	Other receivables from related parties	(3,837)	13,982	2,11
Advances from customers $23,148$ $26,726$ $4,03$ Income tax payables $3,327$ $(2,565)$ $(38)$ Accrued expense and other liabilities $16,234$ $66,839$ $10,11$ Net cash provided by (used in) operating activities $7,737$ $(17,880)$ $(2,70)$ Cash flows from investing activities $7,737$ $(17,880)$ $(2,70)$ Cash received from loan repayment from a related party $ 31,441$ $4,75$ Purchase of equipment $(245)$ $(6,105)$ $(92)$ Net cash (used in) provided by investing activities $(245)$ $25,336$ $3,82$ Cash flows from financing activities $(245)$ $25,336$ $3,82$ Cash received from a shareholder $ (31,900)$ $(4,82)$ Cash paid to a related party $ (31,900)$ $(4,82)$ Cash paid to a related party $ (5,000)$ $(75)$ Net cash used in financing activities $ (34,195)$ $(5,10)$ Effect of exchange rate changes on cash and cash equivalents $(947)$ $3,739$ $56$ Net increase (decrease) in cash and cash equivalents $6,545$ $(23,000)$ $(3,47)$ Cash and cash equivalents at the beginning of the period $156,930$ $279,952$ $42,30$ Cash and cash equivalents at the end of the period $163,475$ $256,952$ $38,83$ upplemental disclosures of cash flows information: Cash paid for income tax $ 16,998$ $2,56$	Amount due to related parties	408	1,464	22
Income tax payables3,327(2,565)(38Accrued expense and other liabilities16,23466,83910,10Net cash provided by (used in) operating activities7,737(17,880)(2,70)Cash received from loan repayment from a related party-31,4414,75Purchase of equipment(245)(6,105)(92)Net cash (used in) provided by investing activities(245)25,3363.82Cash flows from financing activities(245)25,3363.82Cash received from a shareholder-(31,900)(4,82)Cash received from a shareholder-2,70540Cash paid to a related party-(5,000)(75)Net cash used in financing activities-(34,195)(5,11)Effect of exchange rate changes on cash and cash equivalents(947)3,73356Net increase (decrease) in cash and cash equivalents(5,545)(23,000)(3,47)Cash and cash equivalents at the beginning of the period156,930279,95242,30Cash and cash equivalents at the end of the period163,475256,95238,82Cash paid for income tax-16,9982,5638,82	Accounts payable	(4,849)	206,448	31,19
Accrued expense and other liabilities16,23466,83910,10Net cash provided by (used in) operating activities7,737(17,880)(2,70Cash flows from investing activities-31,4414,75Cash received from loan repayment from a related party-31,4414,75Purchase of equipment(245)(6,105)(92Net cash (used in) provided by investing activities(245)25,3363.82Cash flows from financing activities-(31,900)(4,82Cash received from a shareholder-(31,900)(4,82Cash received from a shareholder-(31,900)(75Cash paid to a related party-(5,000)(75Cash used in financing activities-(34,195)(5,116Effect of exchange rate changes on cash and cash equivalents(947)3,73956Net increase (decrease) in cash and cash equivalents(5,930)279,95242,30Cash and cash equivalents at the beginning of the period156,930279,95242,30Cash and cash equivalents at the end of the period163,475256,95238,83upplemental disclosures of cash flows information: Cash paid for income tax-16,9982,56	Advances from customers	23,148	26,726	4,03
Net cash provided by (used in) operating activities7,737(17,880)(2,707Cash flows from investing activities-31,4414,75Cash received from loan repayment from a related party-31,4414,75Purchase of equipment(245)(6,105)(92Net cash (used in) provided by investing activities(245)25,3363,82Cash flows from financing activities(245)25,3363,82Cash flows from financing activities-(31,900)(4,82Cash received from a shareholder-2,70540Cash paid to a related party-(5,000)(75Net cash used in financing activities-(34,195)(5,102Effect of exchange rate changes on cash and cash equivalents(947)3,73950Net increase (decrease) in cash and cash equivalents6,545(23,000)(3,475Cash and cash equivalents at the beginning of the period156,930279,95242,33Cash and cash equivalents at the end of the period163,475256,95238,83upplemental disclosures of cash flows information: Cash paid for income tax-16,9982,56	Income tax payables	3,327	(2,565)	(38
Cash flows from investing activities-Cash received from loan repayment from a related party-Purchase of equipment(245)(6,105)(92Net cash (used in) provided by investing activities(245)Cash flows from financing activities(245)Repayment of debt to a related party-Cash received from a shareholder-2,70540Cash paid to a related party-Cash paid to a related party-(5,000)(75)Net cash used in financing activities-Effect of exchange rate changes on cash and cash equivalents(5,45)Net increase (decrease) in cash and cash equivalents6,545Cash and cash equivalents at the beginning of the period156,930Cash and cash equivalents at the end of the period163,475Cash paid for income tax-Cash paid for income tax-	Accrued expense and other liabilities	16,234	66,839	10,10
Cash received from loan repayment from a related party31,4414,75Purchase of equipment(245)(6,105)(92Net cash (used in) provided by investing activities(245)25,3363,82Cash flows from financing activities(31,900)(4,82Cash received from a shareholder2,70540Cash paid to a related party(5,000)(75Net cash used in financing activities(34,195)(5,106)Effect of exchange rate changes on cash and cash equivalents(947)3,73956Net increase (decrease) in cash and cash equivalents6,545(23,000)(3,47Cash and cash equivalents at the beginning of the period156,930279,95242,33Cash and cash equivalents at the end of the period163,475256,95238,82Cash paid for income tax16,9982,56	Net cash provided by (used in) operating activities	7,737	(17,880)	(2,70
Purchase of equipment(245)(6,105)(92Net cash (used in) provided by investing activities(245)25,3363,82Cash flows from financing activities	Cash flows from investing activities			
Net cash (used in) provided by investing activities(245)25,3363,82Cash flows from financing activities(245)25,3363,82Repayment of debt to a related party	Cash received from loan repayment from a related party	_	31,441	4,75
Cash flows from financing activities(31,900)(4,82)Repayment of debt to a related party	Purchase of equipment	(245)	(6,105)	(92
Repayment of debt to a related party—(31,900)(4,82)Cash received from a shareholder—2,70540Cash paid to a related party—(5,000)(75)Net cash used in financing activities—(34,195)(5,11)Effect of exchange rate changes on cash and cash equivalents(947)3,73956Net increase (decrease) in cash and cash equivalents(6,545(23,000)(3,47)Cash and cash equivalents at the beginning of the period156,930279,95242,30Cash and cash equivalents at the end of the period163,475256,95238,83upplemental disclosures of cash flows information: Cash paid for income tax—16,9982,56	Net cash (used in) provided by investing activities	(245)	25,336	3,82
Cash received from a shareholder2,70540Cash paid to a related party(5,000)(75Net cash used in financing activities(34,195)(5,11Effect of exchange rate changes on cash and cash equivalents(947)3,73956Net increase (decrease) in cash and cash equivalents6,545(23,000)(3,47Cash and cash equivalents at the beginning of the period156,930279,95242,30Cash and cash equivalents at the end of the period163,475256,95238,83upplemental disclosures of cash flows information: Cash paid for income tax16,9982,56	Cash flows from financing activities			
Cash paid to a related party—(5,00)(75Net cash used in financing activities—(34,195)(5,10)Effect of exchange rate changes on cash and cash equivalents(947)3,73956Net increase (decrease) in cash and cash equivalents6,545(23,000)(3,47)Cash and cash equivalents at the beginning of the period156,930279,95242,30Cash and cash equivalents at the end of the period163,475256,95238,83upplemental disclosures of cash flows information: Cash paid for income tax—16,9982,56	Repayment of debt to a related party	_	(31,900)	(4,82
Net cash used in financing activities—(34,195)(5,10)Effect of exchange rate changes on cash and cash equivalents(947)3,73956Net increase (decrease) in cash and cash equivalents6,545(23,000)(3,47)Cash and cash equivalents at the beginning of the period156,930279,95242,30Cash and cash equivalents at the end of the period163,475256,95238,83upplemental disclosures of cash flows information: Cash paid for income tax—16,9982,56	Cash received from a shareholder	_	2,705	40
Effect of exchange rate changes on cash and cash equivalents(947)3,73956Net increase (decrease) in cash and cash equivalents6,545(23,000)(3,47Cash and cash equivalents at the beginning of the period156,930279,95242,30Cash and cash equivalents at the end of the period163,475256,95238,83cupplemental disclosures of cash flows information: Cash paid for income tax—16,9982,56	Cash paid to a related party	_	(5,000)	(75
Effect of exchange rate changes on cash and cash equivalents(947)3,73956Net increase (decrease) in cash and cash equivalents6,545(23,000)(3,47Cash and cash equivalents at the beginning of the period156,930279,95242,30Cash and cash equivalents at the end of the period163,475256,95238,83cupplemental disclosures of cash flows information: Cash paid for income tax—16,9982,56	Net cash used in financing activities		(34,195)	(5,16
Net increase (decrease) in cash and cash equivalents6,545(23,000)(3,47Cash and cash equivalents at the beginning of the period156,930279,95242,30Cash and cash equivalents at the end of the period163,475256,95238,83cupplemental disclosures of cash flows information: Cash paid for income tax—16,9982,56	Effect of exchange rate changes on cash and cash equivalents	(947)		56
Cash and cash equivalents at the end of the period       163,475       256,952       38,83         Supplemental disclosures of cash flows information:       -       16,998       2,56         Cash paid for income tax       -       16,998       2,56			(23,000)	(3,47
Cash and cash equivalents at the end of the period       163,475       256,952       38,83         Supplemental disclosures of cash flows information:       -       16,998       2,56         Cash paid for income tax       -       16,998       2,56	Cash and cash equivalents at the beginning of the period	156,930	279,952	42,30
upplemental disclosures of cash flows information:		163,475	256,952	38,83
Cash paid for income tax — 16,998 2,56	• •			
		_	16,998	2.56
	1	450	- )	11

The accompanying notes are an integral part of these unaudited interim condensed consolidated financial statements.

### (Amounts in thousands except for number of shares and per share data)

## 1. ORGANIZATION AND PRINCIPAL ACTIVITIES

Viomi Technology Co., Ltd (the "Company") is a holding company incorporated under the Laws of the Cayman Islands in January 2015. The Company, through its consolidated subsidiaries and variable interest entities ("VIEs") (collectively referred to as the "Group") is primarily engaged in the operation of developing and selling Internet-of-things-enabled ("IoT-enabled") smart home products in the People's Republic of China ("the PRC").

# (a) Organization

As of June 30, 2018, details of the Company's subsidiaries and VIEs were as follows:

	Place of incorporation	Date of incorporation	Percentage of beneficial ownership	Principal activities
Subsidiaries:				
Viomi HK	Hong Kong	January 30, 2015	100%	Investment holding
Lequan	PRC	May 15, 2015	100%	Investment holding
VIEs:				
Foshan Viomi	PRC	May 6, 2014	100%	Home appliance development and sales
Beijing Viomi	PRC	January 12, 2015	100%	No substantial business
Subsidiaries of Foshan Viomi:				
Xiaoxian	PRC	October 12, 2016	VIE's subsidiary	No substantial business
Discovery	PRC	March 10, 2017	VIE's subsidiary	No substantial business

### (b) VIE Arrangements between the VIEs and the Company's PRC subsidiary

The following table sets forth the assets, liabilities, results of operations and cash flows of the VIEs and its subsidiaries taken as a whole, which were included in the Group's interim condensed consolidated

# (Amounts in thousands except for number of shares and per share data)

# 1. ORGANIZATION AND PRINCIPAL ACTIVITIES (Continued)

balance sheets and consolidated statements of comprehensive income. Transactions between the VIEs and its subsidiaries are eliminated in the financial information presented below:

	As of December 31, 2017 RMB	As of June 30, 2018 RMB
Cash and cash equivalents	210,280	152,844
Accounts and notes receivable from third parties (net of allowance of nil and nil as of December 31, 2017 and June 30, 2018, respectively)	4,348	129,462
Accounts receivable from a related party (net of allowance of nil and nil as of December 31, 2017 and June 30, 2018, respectively)	249,548	333,731
Other receivable from related parties (net of allowance of nil and nil as of December 31, 2017 and June 30, 2018, respectively)	24,160	10.954
Inventories	50,692	166,276
Prepaid expenses and other assets	22,986	101,655
Total current assets	562,014	894,922
Prepaid expenses and other assets		4,701
Property, plant and equipment, net	3,086	3,380
Deferred tax assets	3,048	5,889
Total non-current assets	6,134	13,970
Total assets	568,148	908,892
Accounts payable	291,643	498,091
Advances from customers	27,015	53,741
Amount due to related parties	35,953	3,017
Accrued expenses and other liabilities	60,953	124,244
Income tax payables	11,612	9,047
Total current liabilities	427,176	688,140
Accrued expenses and other liabilities	460	176
Total non-current liabilities	460	176
Total liabilities	427,636	688,316

	For six month June	
	2017 RMB	2018 RMB
Revenue	270,543	1,040,179
Net income	18,411	70,820
Net cash provided by (used in) operating activities	8,053	(14,431)
Net cash used in investing activities	(245)	(6,105)
Net cash used in financing activities	—	(36,900)

#### (Amounts in thousands except for number of shares and per share data)

### 2. SUMMARY OF SIGNIFICANT ACCOUNTING POLICIES

#### (a) Basis of presentation and use of estimates

The accompanying unaudited interim condensed consolidated financial statements have been prepared in accordance with accounting principles generally accepted in the United States of America ("U.S. GAAP") for interim financial information. Accordingly, they do not include all of the information and footnotes required by U.S. GAAP for complete financial statements. The unaudited interim condensed consolidated financial statements have been prepared on the same basis as the audited consolidated financial statements as of December 31, 2016 and 2017 and for each of the years ended December 31, 2016 and 2017. In the opinion of management, all adjustments, consisting of normal recurring adjustments necessary for the fair statement of results for the periods presented, have been included. The results of operations of any interim period are not necessarily indicative of the results of operations for the full year or any other interim period.

The preparation of condensed consolidated financial statements requires management to make estimates and assumptions that affect the recorded amounts reported therein. A change in facts or circumstances surrounding the estimate could result in a change to estimates and impact future operating results.

The unaudited condensed consolidated financial statements and related disclosures have been prepared with the presumption that users of the unaudited condensed consolidated financial statements should be read in conjunction with the audited consolidated financial statements as of December 31, 2016 and 2017 and for each of the years ended December 31, 2016 and 2017. The condensed consolidated balance sheets at December 31, 2017 have been derived from the audited financial statements at that date but does not include all the information and footnotes required by U.S. GAAP. Accordingly, these unaudited condensed consolidated financial statements should be read in conjunction with the audited financial statements and notes thereto as of December 31, 2016 and 2017 and for each of the years ended December 31, 2016 and 2017.

#### (b) Convenience translation

Translations of amounts from RMB into US\$ for the convenience of the reader were calculated at the noon buying rate of US\$1.00 = RMB6.6171 on June 29, 2018 as set forth in the H.10 statistical release of the U.S. Federal Reserve Board. No representation is made that the RMB amounts could have been, or could be, converted into US\$ at such rate.

#### (c) Revenue recognition

The accounting policies of revenue recognition for all revenue streams disclosed in the consolidated financial statements as of and for the year ended December 31, 2017 remained unchanged. In 2018, the Group entered into a business cooperation with one e-commerce platform and the revenue recognition policy is as follows.

#### Contract with one e-commerce platform

In 2018, the Group entered into a cooperation contract with one leading e-commerce platform. Pursuant to the contract, the e-commerce platform purchases Viomi-branded products from the Group and resells the products to the end customers through its platform. Upon the acceptance of the products,

#### (Amounts in thousands except for number of shares and per share data)

## 2. SUMMARY OF SIGNIFICANT ACCOUNTING POLICIES (Continued)

the e-commerce platform has legal title and physical possession of the products and it would bear the inventory risk of loss due to physical damage before the products are transferred and accepted by end customer. The e-commerce platform is then responsible for delivering the specified products to end customers and has ability to direct the use of the products and obtain the remaining benefits from the products by reselling the products. The e-commerce platform also has flexibility in determining the retail sales price within relatively broad price range set by the Group for substantial majority of the products purchased. Based on these indicators, the Group determined the e-commerce platform (as opposed to the end customer) as its customer according to ASC 606-10-55-39, and the Group recognizes revenue equal to the sales price to this e-commerce platform when control of the inventory is transferred.

As stipulated in the contract, slow-moving goods are those unsold products after they are controlled by the e-commerce platform for more than 30 days or 60 days, depending on the different categories of products. For those goods that are slow-moving after they are controlled by the e-commerce platform for more than 60 days, the Group shall coordinate with the e-commerce platform to sell the slowing-moving products to end customers through promotions within 30 days, and the Group shall bear all losses caused by such discounted sales, otherwise, the e-commerce platform can return such slow-moving products to the Group. For those goods that are slow-moving after they are controlled by the e-commerce platform for more than 30 days, the e-commerce platform can return such slow-moving products to the Group. Based on the Group's history of cooperation with the e-commerce platform and the pattern that the e-commerce platform dealt with slow-moving goods, the Group goods will be returned to the Group instead of sold through discounted sales by the e-commerce platform. Under ASC 606, a right of return is not a separate performance obligation, but it affects the estimated transaction price for transferred goods. Revenue is only recognized for those products that are not expected to be returned. The estimate of expected returns should be calculated in the same way as other variable consideration. Based on historical information and other relevant evidence, such as expected sales and inventory level of the e-commerce platform, the Group assesses the minimum level of sales, for which it is probable there will be no significant reversal of cumulative revenue, and recognizes those sales as revenue. For the six months ended June 30, 2018, the Group recognizes total revenue of RMB108,463 from sales of products to this e-commerce platform when control of the products are transferred, which is net off expected returns aster of expected returns aster of expected returns aster of RMB16,200 and a refund liability of RMB22,670. The Gr

Further, the Group might pay, or is expected to pay, a few various types of consideration to this e-commerce platform, mainly including gross margin guarantee advertising and promotion fees, in the form of cash, or directly reducing amounts owed to the Group by this e-commerce platform. The Group evaluates each type of incentives or fees to be paid in accordance with ASC 606. Considering the fact that the Group either does not receive any service from the e-commerce platform or cannot elect to engage another vendor to provide similar advertising services on a standalone basis that is distinct from the contract the Company has with this e-commerce platform, the Group reduces the transaction price for the sale of products by the amount of various types of consideration payable to this e-commerce platform. For the six months ended June 30, 2018, the amount of various types of consideration was less than 5% of the sales to the e-commerce platform.

### (Amounts in thousands except for number of shares and per share data)

### 2. SUMMARY OF SIGNIFICANT ACCOUNTING POLICIES (Continued)

1) Revenue disaggregation by type of contract

The following table disaggregates the Group's revenue by type of contract for the six months ended June 30, 2017 and 2018:

		r the
	six mont	ths ended
	June 30,	
	2017	2018
	RMB	RMB
Contract with Xiaomi	243,169	651,538
—Xiaomi-branded products	221,739	564,501
—Viomi-branded products	21,430	87,037
Contracts related to sales through the Group's own and other sales channels	27,456	388,641
	270,625	1,040,179

## 2) Contract balances

Only several customers are entitled to a credit term. As the expected length of time between when the Group transfers the promised products to several customers and when they pay for those products is short and there is no difference between the amount of promised consideration and the cash selling price of the promised products, therefore, the Group concludes that the contracts with several customers generally do not include a significant financing component. The allowance for doubtful accounts reflects the Group's best estimate of probable losses inherent in the accounts receivable balance. The Group determines the allowance based on known troubled accounts, historical experience, and other currently available evidence. There was no activity in the allowance for doubtful accounts for the periods presented as several customers are of a good credit reputation and always make the payment timely upon their acceptance of products.

The opening balance of accounts receivable from several customers as of January 1, 2017 was RMB45,021. As of December 31, 2017 and June 30, 2018, accounts receivable from several customers were RMB253,896 and RMB463,193, respectively. Out of the accounts receivable as of June 30, 2018, RMB112,567 was due from the e-commerce platform discussed in section "Contract with one third-party e-commerce platform" above.

Contract liabilities consist of deferred revenue related to end customers' remaining rights expected to be exercised for asking for the Group's provision of installation services for certain products, where there is still an obligation to be provided by the Group, which will be recognized as revenue when all of the revenue recognition criteria are met.

#### (Amounts in thousands except for number of shares and per share data)

## 2. SUMMARY OF SIGNIFICANT ACCOUNTING POLICIES (Continued)

The opening balance of deferred revenue as of January 1, 2017 was RMB29. As of December 31, 2017 and June 30, 2018, deferred revenue were RMB146 and RMB229, respectively. During the six months ended June 30, 2017 and 2018, the Group recognized revenue of installation services amounted to RMB138 and RMB1,661, respectively. The Group expects to recognize approximately RMB229 of the unearned amount for the Group's remaining performance obligations related to installation services before June 30, 2019.

During the six months ended June 30, 2017 and 2018, the Group does not have any arrangement where the performance obligations have already been satisfied in the past period, but the corresponding revenue is only recognized in a later period.

#### (d) Newly issued accounting pronouncements

In February 2016, the FASB issued ASU No. 2016-02, "Leases (Topic 842)"("ASU 2016-02"), which requires lessees to recognize assets and liabilities for all leases with lease terms of more than 12 months on the balance sheet. Under the new guidance, the recognition, measurement, and presentation of expenses and cash flows arising from a lease by a lessee will depend on its classification as a finance or operating lease. The ASU 2016-02 is effective for annual and interim periods beginning after December 15, 2018 and early adoption is permitted on a modified retrospective basis. The Group is in the process of evaluating the impact of adopting this guidance.

In June 2016, the FASB issued ASU No. 2016-13 (ASU 2016-13), "Financial Instruments—Credit Losses", which introduces new guidance for credit losses on instruments within its scope. The new guidance introduces an approach based on expected losses to estimate credit losses on certain types of financial instruments, including, but not limited to, trade and other receivables, held-tomaturity debt securities, loans and net investments in leases. The new guidance also modifies the impairment model for available-for-sale debt securities and requires the entities to determine whether all or a portion of the unrealized loss on an available-for-sale debt security is a credit loss. The standard also indicates that entities may not use the length of time a security has been in an unrealized loss position as a factor in concluding whether a credit loss exists. The ASU 2016-13 is effective for public companies for fiscal years beginning after December 15, 2019, and interim periods within those fiscal years. Early adoption is permitted for all entities for fiscal years beginning after December 15, 2018, including interim periods within those fiscal years. The Group is in the process of evaluating the impact of adopting this guidance.

### (Amounts in thousands except for number of shares and per share data)

# 3. CASH AND CASH EQUIVALENTS

Cash and cash equivalents represent cash on hand and demand deposits placed with banks. Cash and cash equivalents balance as of December 31, 2017 and June 30, 2018 primarily consist of the following currencies:

		ember 31, 117	As of Jun	e 30, 2018
	Amount	RMB equivalent	Amount	RMB equivalent
RMB	206,951	206,951	141,709	141,709
US\$	11,163	73,001	17,458	115,243
Total		279,952		256,952

# 4. INVENTORIES

Inventories consisted of the following:

	As of December 31, 2017 RMB	As of June 30, 2018 RMB
Raw materials	36,736	65,147
Finished goods	13,956	101,129
Inventories	50,692	166,276

For the six months ended June 30, 2017 and 2018, the Group recorded write-down of RMB17 and RMB98 for obsolete inventories, respectively.

### 5. PREPAID EXPENSES AND OTHER ASSETS

	As of December 31, 2017 RMB	As of June 30, 2018 RMB
Advances to suppliers	14,428	62,012
Other current assets	5,525	21,326
Expected return assets (Note 2c)	_	16,200
Other receivables	3,054	5,803
Prepayment for equipment	_	4,701
Rental deposits	276	169
Total	23,283	110,211
Less: non-current portion		(4,701)
Prepaid expenses and other assets-current portion	23,283	105,510

### (Amounts in thousands except for number of shares and per share data)

# 6. PROPERTY, PLANT AND EQUIPMENT, NET

Property, plant and equipment, net consisted of the following:

	As of December 31, 2017 RMB	As of June 30, 2018 RMB
Computers and equipment	5,815	7,219
Vehicle	508	508
Total	6,323	7,727
Less: accumulated depreciation	(3,237)	(4,347)
Property, plant and equipment, net	3,086	3,380

The Group had recorded depreciation expense of RMB794 and RMB1,110 for the six months ended June 30, 2017 and 2018, respectively. No impairment was recorded for the six months ended June 30, 2017 and 2018.

### 7. ACCRUED EXPENSES AND OTHER LIABILITIES

Refund liabilities (Note 2c)—22Product warranty13,90914Other current liabilities5,87120Other tax payable15,35912Freight payable9,79933Deposits received related to unvested shares496Deferred revenue146Total61,884128Less: non-current portion(460)		As of December 31, 2017 RMB	As of June 30, 2018 RMB
Product warranty13,90914Other current liabilities5,87120Other tax payable15,35912Freight payable9,79933Deposits received related to unvested shares496Deferred revenue146Total61,884128Less: non-current portion(460)	Accrued payroll and welfare	16,304	23,572
Other current liabilities5,87120Other tax payable15,35912Freight payable9,79933Deposits received related to unvested shares496Deferred revenue146Total61,884128Less: non-current portion(460)	Refund liabilities (Note 2c)	—	22,670
Other tax payable15,35912Freight payable9,79933Deposits received related to unvested shares496146Deferred revenue146126Total61,884126Less: non-current portion(460)126	Product warranty	13,909	14,775
Freight payable9,79933Deposits received related to unvested shares496Deferred revenue146Total61,884126Less: non-current portion(460)	Other current liabilities	5,871	20,793
Deposits received related to unvested shares     496       Deferred revenue     146       Total     61,884     128       Less: non-current portion     (460)	Other tax payable	15,359	12,813
Deferred revenue         146           Total         61,884         126           Less: non-current portion         (460)         126	Freight payable	9,799	33,418
Total         61,884         128           Less: non-current portion         (460)         (460)	Deposits received related to unvested shares	496	188
Less: non-current portion (460)	Deferred revenue	146	229
	Total	61,884	128,458
	Less: non-current portion	(460)	(176)
Accrued expenses and other liabilities-current portion 61,424 128	Accrued expenses and other liabilities-current portion	61,424	128,282

# (Amounts in thousands except for number of shares and per share data)

# 7. ACCRUED EXPENSES AND OTHER LIABILITIES (Continued)

Product warranty activities were as follows:

	Product Warranty RMB
Balance at December 31, 2016	2,483
Provided during the period	7,486
Utilized during the period	(2,920)
Balance at June 30, 2017	7,049
Balance at December 31, 2017	13,909
Provided during the period	8,042
Utilized during the period	(7,176)
Balance at June 30, 2018	14,775

8. REVENUE

		For the six months ended June 30, 2017		
	Revenues RMB	Cost of revenues RMB	Gross profit RMB	
Sales of product				
-IoT-enabled smart home products	232,687	166,230	66,457	
Smart water purification systems	194,005	138,444	55,561	
Smart kitchen products	3,299	2,704	595	
Other smart products	35,383	25,082	10,301	
Consumable products	26,944	14,217	12,727	
Other products	10,856	9,883	973	
Total of sales of products	270,487	190,330	80,157	
Rendering of services				
Installation services	138	131	7	
Total	270,625	190,461	80,164	

### (Amounts in thousands except for number of shares and per share data)

# 8. REVENUE (Continued)

		For the six months ended June 30, 2018		
	Revenues RMB	Cost of revenues RMB	Gross profit RMB	
Sales of product				
—IoT-enabled smart home products	828,212	606,823	221,389	
Smart water purification systems	432,443	288,943	143,500	
Smart kitchen products	285,595	236,962	48,633	
Other smart products	110,174	80,918	29,256	
Consumable products	87,610	43,837	43,773	
-Other products	122,696	98,388	24,308	
Total of sales of products	1,038,518	749,048	289,470	
Rendering of services				
Installation services	1,661	1,582	79	
Total	1,040,179	750,630	289,549	

# 9. INCOME TAX EXPENSES

# Composition of income tax expense

The current and deferred components of income taxes appearing in the consolidated statements of comprehensive (loss) income are as follows:

	For	the	
	six m	six months	
	ended J	June 30,	
	2017	2018	
	RMB	RMB	
Current tax expenses	3,770	14,433	
Deferred tax benefit	(201)	(2,841)	
Income tax expenses	3,569	11,592	

### (Amounts in thousands except for number of shares and per share data)

# 9. INCOME TAX EXPENSES (Continued)

Reconciliation between the income tax expenses computed by applying the PRC enterprise tax rate to income before income taxes and actual provision were as follows:

20172018 RMBIncome from operations in the PRC21,97382,184Income (loss) from oversea entities515(301)Income before income tax22,48881,883Tax expense at PRC enterprise income tax rate of 25%5,62220,471Income tax on tax holiday <sup>(1)</sup> (2,424)(8,360)Tax effect of permanent differences <sup>(2)</sup> (679)(2,113)Change in valuation allowance574351Effect of share-based compensation6101,166Effect of income tax in jurisdictions other than the PRC(134)77Income tax expenses3,56911,592			For the six months ended June 30,	
Income from operations in the PRC $21,973$ $82,184$ Income (loss) from oversea entities $515$ $(301)$ Income before income tax $22,488$ $81,883$ Tax expense at PRC enterprise income tax rate of 25% $5,622$ $20,471$ Income tax on tax holiday <sup>(1)</sup> $(2,424)$ $(8,360)$ Tax effect of permanent differences <sup>(2)</sup> $(679)$ $(2,113)$ Change in valuation allowance $574$ $351$ Effect of share-based compensation $610$ $1,166$ Effect of income tax in jurisdictions other than the PRC $(134)$ $77$				
Income (loss) from oversea entities $515$ (301)Income before income tax $22,488$ $81,883$ Tax expense at PRC enterprise income tax rate of 25% $5,622$ $20,471$ Income tax on tax holiday <sup>(1)</sup> (2,424)(8,360)Tax effect of permanent differences <sup>(2)</sup> (679)(2,113)Change in valuation allowance $574$ $351$ Effect of share-based compensation6101,166Effect of income tax in jurisdictions other than the PRC(134) $77$		RMB	RMB	
Income before income tax22,48881,883Tax expense at PRC enterprise income tax rate of 25% $5,622$ $20,471$ Income tax on tax holiday <sup>(1)</sup> $(2,424)$ $(8,360)$ Tax effect of permanent differences <sup>(2)</sup> $(679)$ $(2,113)$ Change in valuation allowance $574$ $351$ Effect of share-based compensation $610$ $1,166$ Effect of income tax in jurisdictions other than the PRC $(134)$ $77$	Income from operations in the PRC	21,973	82,184	
Tax expense at PRC enterprise income tax rate of 25% $5,622$ $20,471$ Income tax on tax holiday <sup>(1)</sup> (2,424)(8,360)Tax effect of permanent differences <sup>(2)</sup> (679)(2,113)Change in valuation allowance574351Effect of share-based compensation6101,166Effect of income tax in jurisdictions other than the PRC(134) $77$	Income (loss) from oversea entities	515	(301)	
Income tax on tax holiday <sup>(1)</sup> (2,424)(8,360)Tax effect of permanent differences <sup>(2)</sup> (679)(2,113)Change in valuation allowance574351Effect of share-based compensation6101,166Effect of income tax in jurisdictions other than the PRC(134)77	Income before income tax	22,488	81,883	
Tax effect of permanent differences <sup>(2)</sup> (679)(2,113)Change in valuation allowance574351Effect of share-based compensation6101,166Effect of income tax in jurisdictions other than the PRC(134)77	Tax expense at PRC enterprise income tax rate of 25%	5,622	20,471	
Change in valuation allowance574351Effect of share-based compensation6101,166Effect of income tax in jurisdictions other than the PRC(134)77	Income tax on tax holiday <sup>(1)</sup>	(2,424)	(8,360)	
Effect of share-based compensation6101,166Effect of income tax in jurisdictions other than the PRC(134)77	Tax effect of permanent differences <sup>(2)</sup>	(679)	(2,113)	
Effect of income tax in jurisdictions other than the PRC (134) 77	Change in valuation allowance	574	351	
	Effect of share-based compensation	610	1,166	
Income tax expenses 3,569 11,592	Effect of income tax in jurisdictions other than the PRC	(134)	77	
	Income tax expenses	3,569	11,592	

(1) This represented the effects from favorable 15% tax rate as a result of Foshan Viomi's qualification as an HNTE.

(2) The permanent book-tax differences mainly consisted of R&D super deductions.

The per share effect of the tax holidays are as follows:

	six r	or the nonths June 30,
	2017 RMB	2018 RMB
Net income per share effect—basic	0.14	0.34
Net income per share effect—diluted	0.11	0.27



### (Amounts in thousands except for number of shares and per share data)

## 9. INCOME TAX EXPENSES (Continued)

Deferred tax assets and deferred tax liabilities

The significant components of the Group's deferred tax assets were as follows:

	ns of ne 30, 018 MB
	456
Accrued expenses and others 2,485 5,	5,399
Deferred income 22	34
Net operating loss carry forwards 952 1,	1,303
Total deferred tax assets4,0007,	7,192
Less: valuation allowance (952) (1,	1,303)
Deferred tax assets, net 3,048 5,	5,889

Movement of valuation allowance

	Fo	or the
	six r	nonths
	ended	June 30,
	2017 RMB	2018
	RMB	RMB
Balance at beginning of the period	192	952
Provided	574	351
Balance at end of the period	766	1,303

### Uncertain tax positions

The Group evaluates the level of authority for each uncertain tax position (including the potential application of interest and penalties) based on the technical merits, and measures the unrecognized benefits associated with the tax positions. As of June 30, 2018, the Group did not have any significant unrecognized uncertain tax positions.

### **10. ORDINARY SHARES**

The Company's Memorandum and Articles of Association authorizes the Company to issue 346,545,454 class A ordinary shares with a par value of US\$0.0001 per share. As of December 31, 2017 and June 30, 2018, the Company had 25,363,636 and 13,609,090 class A ordinary shares outstanding, respectively. Each ordinary share is entitled to one vote. The holders of ordinary shares are also entitled to receive dividends whenever funds are legally available and when declared by the Board of Directors, subject to prior rights of holders of all other classes of shares outstanding.

In June 2018, the Board of Directors and the shareholders approved a transfer and surrender of shares plan, pursuant to which, Mr. Chen, who holds 33,818,182 Class A ordinary shares on behalf of

### (Amounts in thousands except for number of shares and per share data)

## 10. ORDINARY SHARES (Continued)

certain key management founders through Viomi Limited, transferred 16,145,454 Class A ordinary shares to key management founders and surrendered the remaining 17,672,728 Class A ordinary shares to the Company. Out of the 17,672,728 Class A ordinary shares surrendered, 11,754,546 shares were unrestricted ordinary shares.

## 11. REDEEMABLE CONVERTIBLE PREFERRED AND CLASS B ORDINARY SHARES

The change in the balance of Series A Preferred Shares and Class B Ordinary Shares included in mezzanine equity for the six months ended June 30, 2017 and 2018 are as follows:

Ordinary	
Shares held by Class B Ordinary	
Series A the Founder <sup>(1)</sup> Shares-owned by Red	
Preferred Shares <sup>(2)</sup> Better and Shunwei <sup>(1)</sup>	Total
RMB RMB RMB	RMB
Balance as of January 1, 2017 151,279 54,545 218,175	423,999
Accretion of preferred shares 4,392 — —	4,392
Foreign exchange (3,607) (1,280) (5,114)	(10,001)
Balance as of June 30, 2017 152,064 53,265 213,061	418,390

		Class B Ordinary Shares held by	Class B Ordinary	
	Series A Preferred Shares	the Founder <sup>(1)</sup> (2)	Shares-owned by Red Better and Shunwei <sup>(1)</sup>	Total
	RMB	RMB	RMB	RMB
Balance as of January 1, 2018	151,045	51,376	205,507	407,928
Accretion of preferred shares	4,318	—	_	4,318
Foreign exchange	2,070	649	2,591	5,310
Balance as of June 30, 2018	157,433	52,025	208,098	417,556

(1) The carrying amount of Class B Ordinary Shares is higher than the redemption value, which is based on the original investment amount in 2014. Therefore no accretion was recorded for the six months ended June 30, 2017 and 2018.

(2) Out of the 67,636,364 Class B Ordinary Shares held by the Founder, 50,727,273 Class B ordinary shares held by the Founder pursuant to the restricted share arrangement is included in liability award.

### (Amounts in thousands except for number of shares and per share data)

## 12. SHARE-BASED COMPENSATION

Compensation expense recognized for share-based awards was as follows:

	For the six months ended June 30,	
	2017 RMB	2018 RMB
Share-based compensation expenses		
—Restricted shares owned by the Founder—equity component (a)	1,871	701
—Restricted shares owned by the Founder—liability component (a)	143	140
—Restricted shares owned by the Founder on behalf of certain key management founders (a)	34	13
—Share options (b)	2,021	6,920
Total share-based compensation expenses	4,069	7,774

#### (a) Restricted Shares

A summary of the Restricted Shares activity for the six months ended June 30, 2017 and 2018 is presented below:

	Number of shares		
	Restricted Shares held	Restricted	
	by the Founder on	Shares held by	
	behalf of certain key	the Founder on	m . 1
	management founders	his own behalf	Total
Outstanding at January 1, 2017 and June 30, 2017	16,909,092	33,818,182	50,727,274
Outstanding at January 1, 2018	8,454,546	16,909,091	25,363,637
Surrender and cancellation <sup>(1)</sup>	(5,918,182)	—	(5,918,182)
Outstanding at June 30, 2018	2,536,364	16,909,091	19,445,455

(1) In June 2018, the Board of Directors and the shareholders approved a transfer and surrender of shares plan, pursuant to which, Mr. Chen, who holds 33,818,182 Class A ordinary shares on behalf of certain key management founders through Viomi Limited, transferred 16,145,454 Class A ordinary shares to key management founders and surrendered the remaining 17,672,728 Class A ordinary shares to the Company. Out of the 17,672,728 Class A ordinary shares surrendered, 5,918,182 shares were unvested restricted shares. The cancellation of these 5,918,182 shares is accounted for as an acceleration of vesting of such shares and the unrecognised share-based compensation expenses related to these 5,918,182 shares have been recognised in the unaudited interim condensed consolidated financial statements for the six months ended June 30, 2018. The share-based compensation expenses recognised due to the acceleration of vesting is not material.

### (Amounts in thousands except for number of shares and per share data)

## 12. SHARE-BASED COMPENSATION (Continued)

The table below shows the details of the movement of liability-classified awards with respect to unsettled 50,727,273 restricted shares granted to the Founder for the six months ended June 30, 2017 and 2018:

	Liability-classified Awards (RMB)
	Restricted Shares held by the Founder on his own behalf
Balance as at January 1, 2017	4,550
Share-based compensation expenses	143
Foreign currency translation adjustment	242
Balance as at June 30, 2017	4,935
Balance as at January 1, 2018	4,738
Share-based compensation expenses	140
Foreign currency translation adjustment	231
Balance as at June 30, 2018	5,109

#### (b) Share options

On September 17, 2015, the Board of Directors of the Company approved the establishment of 2015 Share Incentive Plan, the purpose of which is to provide an incentive for employees contributing to the Group. The 2015 Share Incentive Plan shall be valid and effective for 10 years from the grant date. The maximum number of shares that may be issued pursuant to all awards (including incentive share options) under 2015 Share Incentive Plan shall be 12,727,272 shares.

In June 2018, the Board of Directors and shareholders of the Company approved the 2018 Share Incentive Plan, pursuant to which the maximum aggregate number of shares which may be issued was initially 17,672,728. No shares options has been granted under 2018 Share Incentive Plan for the six months ended June 30, 2018.

During the six months ended June 30, 2017, the Company granted 1,060,000 share options to employees pursuant to the 2015 Share Incentive Plan. With respect to the share options granted, 50% of the options will be vested after 24 months of the grant date and the remaining 50% will be vested in two equal installments over the following 24 months.

During the six months ended June 30, 2018, the Company granted 3,980,000 share options to employees pursuant to the 2015 Share Incentive Plan. Among which, with respect to the 3,350,000 share options granted, 40% of the options will be vested after 24 months of the grant date and the remaining 60% will be vested in three equal installments over the following 36 months. With respect to 630,000 share options granted, 50% of the options will be vested after 24 months of the grant date and the remaining 50% will be vested in two equal installments over the following 24 months.

### (Amounts in thousands except for number of shares and per share data)

## 12. SHARE-BASED COMPENSATION (Continued)

The Group calculated the estimated fair value of the options on the respective grant dates using the binomial option pricing model with assistance from independent valuation firms. Assumptions used to determine the fair value of share options granted during the six months ended June 30, 2017 and 2018 are summarized in the following table:

	For the six months ended June 30,	
	2017	2018
Risk-free interest rate	3.06% ~ 3.29%	3.75% ~ 3.92%
Expected volatility	48.36% ~ 49.44%	46.39% ~ 46.99%
Expected life of option (years)	10	10
Expected dividend yield	_	_
Fair value per ordinary share	$US$0.76 \sim 0.81$	US\$1.61 ~ 3.17

A summary of the stock option activity under the 2015 Plan for the six months ended June 30, 2017 and 2018 is included in the table below.

	Options granted Share Number	Weighted average exercise price (US\$)
Outstanding at January 1, 2017	5,620,000	0.12
Granted	1,060,000	0.48
Forfeited	(250,000)	0.20
Outstanding at June 30, 2017	6,430,000	0.18
Outstanding at January 1, 2018	7,540,000	0.25
Granted	3,980,000	0.55
Forfeited	(280,000)	0.50
Outstanding at June 30, 2018	11,240,000	0.35

The following table summarizes information regarding the share options granted as of December 31, 2017 and June 30, 2018:

	Options Number	As of Decembe Weighted-average exercise price per option US\$	er 31, 2017 Weighted-average remaining exercise contractual life (years)	Aggregate intrinsic value US\$
Options				
Outstanding	7,540,000	0.25	8.65	3,697
Exercisable	2,612,500	0.06	7.99	987
Expected to vest	4,385,475	0.35	9.00	2,695

### (Amounts in thousands except for number of shares and per share data)

## 12. SHARE-BASED COMPENSATION (Continued)

		As of June 3	0, 2018	
	Options Number	Weighted-average exercise price per option US\$	Weighted-average remaining exercise contractual life (years)	Aggregate intrinsic value US\$
otions				
standing	11,240,000	0.35	8.88	13,460
able	3,355,000	0.10	7.54	1,489
pected to vest	7,017,650	0.46	9.39	10,920

The weighted average grant date fair value of options granted for the six months ended June 30, 2017 and 2018 was RMB3.52 (US\$0.53) and RMB16.75 (US\$2.53) per option, respectively.

No options were exercised for the year ended December 31, 2017 and the six months ended June 30, 2018.

As of June 30, 2018, there was RMB42,063 of unrecognized compensation expenses related to the options.

#### 13. NET INCOME PER SHARE

Basic net income per share is the amount of net income available to each share of ordinary shares outstanding during the reporting period. Diluted net income per share is the amount of net income available to each share of ordinary shares outstanding during the reporting period adjusted to include the effect of potentially dilutive ordinary shares.

For the six months ended June 30, 2017 and 2018, the Group has determined that its convertible redeemable Class B Ordinary Shares, convertible redeemable Series A Preferred Shares and unvested Class A ordinary shares are participating securities as they participate in undistributed earnings on an as-if-converted basis. The holders of the Class B Ordinary Shares, Series A Preferred Shares and unvested Class A ordinary shares are entitled to receive dividends on a pro rata basis, as if their shares had been converted into ordinary shares. Accordingly, the Group uses the two-class method of computing net

### (Amounts in thousands except for number of shares and per share data)

## 13. NET INCOME PER SHARE (Continued)

income per share, for ordinary shares and preferred shares according to the participation rights in undistributed earnings.

		For the six months ended June 30,	
	2017 RMB	2018 RMB	
Numerator:			
Numerator for basic calculation—Net income attributable to ordinary shareholders of the Company	776	2,830	
Denominator:			
Denominator for basic calculation—weighted average ordinary shares outstanding	16,909,090	24,919,286	
Dilutive effect of share options	4,648,822	6,515,224	
Denominator for diluted calculation	21,557,912	31,434,510	
Basic net income per ordinary share	0.05	0.11	
Diluted net income per ordinary share	0.04	0.09	

For the six months ended June 30, 2017 and 2018, the following shares outstanding were excluded from the calculation of diluted net income per ordinary share, as their inclusion would have been anti-dilutive for the periods prescribed.

	For the six months ended June 30,	
	2017	2018
Shares issuable upon conversion of Restricted Shared owned the Founder	67,636,364	67,636,364
Shares issuable upon conversion of Class B Ordinary Shares owned by Red Better and Shunwei	67,636,364	67,636,364
Shares issuable upon conversion of Series A Preferred Shares	18,181,818	18,181,818
Shares issuable upon exercise of unvested Restricted Shares owned by the Founder on behalf of certain key management founders	16,909,091	8,192,968
14. RELATED PARTY TRANSACTIONS		

Name	Relationship with the Group
<u>Name</u> Mr. Chen	Founder
Xiaomi Inc.	Controlled by Xiaomi
Xiaomi H.K.	Controlled by Xiaomi
Xiaomi Telecommunication Technology	Controlled by Xiaomi
Tianjin Jinxing	Controlled by Xiaomi
Xiaomi Software	Controlled by Xiaomi

### (Amounts in thousands except for number of shares and per share data)

### 14. RELATED PARTY TRANSACTIONS (Continued)

The Group's relationship with Xiaomi

Xiaomi is The Group's strategic partner and shareholder.

The Group's sales to Xiaomi is governed by a business cooperation agreement, pursuant to which Xiaomi is responsible for the distribution and sales of such products through their network and sales channels.

The Group also sells products through Xiaomi's online e-commerce channel Youpin.mi.com, and is charged of commissions pursuant to a commission sales agreement.

### Transaction with Xiaomi

#### **Business cooperation agreement**

The current business corporation agreement entered into in 2017 with Xiaomi governs all the Group's sales to Xiaomi. It will expire in August 2018, and will automatically extend for successive one-year period unless objected by a party at least 30 days prior to the expiration of the then current term.

Under the business cooperation agreement, (i) products sold to Xiaomi are exclusively designed for and can only be sold to Xiaomi, (ii) Xiaomi shall purchase these products at a price that covers all of the Group's costs of raw materials, outsourcing manufacture, models, logistics and paid intellectual property licensing fees, in connection with the manufacture and delivery of these products, and (iii) Xiaomi and the Group shall share gross profits, derived from sales of these products, the retail prices of which were set by Xiaomi and the Group together.

#### Youpin commission sales agreement

The Group has entered into a commission sales agreement with Xiaomi for the sale of certain of the Group's own branded products. The commission sales agreement will expire on December 31, 2018 with no automatic renewal provision. Furthermore, this agreement may be terminated by Xiaomi with 30 days' written notice.

Under the commission sales agreement, the Group shall pay a service fee, 8% of the sales price excluding customers' refunds or as otherwise agreed by the parties with respect to specific product lines, as well as a deposit to Xiaomi. The retail prices of the Group's products on Youpin's platform shall be no higher than the sales price from any other e-commerce merchants or the Group's official offline sales channel, including in the event of sales or promotion.

## (Amounts in thousands except for number of shares and per share data)

# 14. RELATED PARTY TRANSACTIONS (Continued)

(1) Amount due from/to related parties:

	As of December 31, 2017 RMB	As of June 30, 2018 RMB
Accounts receivable from a relate party:		
Xiaomi Telecommunication Technology <sup>(a)</sup>	249,548	333,731
Other receivables from related parties:		
Xiaomi H.K. <sup>(b)</sup>	33,448	—
Xiaomi Inc. <sup>(c)</sup>	24,160	10,954
Total	57,608	10,954
Amount due to related parties:		
Xiaomi Software <sup>(d)</sup>	32,228	_
Tianjin Jinxing <sup>(e)</sup>	2,500	—
Xiaomi Telecommunication Technology <sup>(a)</sup>	1,225	3,017
Total	35,953	3,017

# (2) Purchase from related parties:

	For the s	For the six months	
	en	ended,	
	2017	2018	
	RMB	RMB	
Xiaomi Telecommunication Technology <sup>(a)</sup>	41	8,385	

# (3) Revenue from related parties:

			For the six n 2017 RMB		
		Xiaomi Telecommunication Technology <sup>(a)</sup>	243,169	651,538	
(4) Comm	ission expense				
				he six months ended, 7 2018	

		2018
	RMB	RMB
Xiaomi Inc. <sup>(c)</sup>	422	2,770

### (Amounts in thousands except for number of shares and per share data)

## 14. RELATED PARTY TRANSACTIONS (Continued)

(5) Interest Expenses

	For the si end	ed,
	2017 RMB	2018 RMB
Xiaomi Software <sup>(d)</sup>	880	440

(6) Interest Income

		For the six months ended,	
	2017 RMB	2018 RMB	
Xiaomi H.K. <sup>(b)</sup>	247	107	

- (a) The balance due from Xiaomi Telecommunication Technology represents receivable arising from sales of water purifier and accessories. The balance due to Xiaomi Telecommunication Technology represents payable arising from purchase of Xiaomi branded products and certain raw material.
- (b) The balance due from Xiaomi H.K. represents loan and interest receivables from the related party. The loan is US\$5,000 with an interest rate of 3 month Libor plus 10bps. The loan term is 3 months and will be automatically extended by another 3 months if the two parties do not raise any objections on the maturity date. The loan has been settled in 2018.
- (c) Foshan Viomi sells its own brand products on the E-platform of Xiaomi Inc., which charges Foshan Viomi commission fee. The amount due from Xiaomi Inc. represents sales receivable net of commission fee.
- (d) The balance due to Xiaomi Software represents borrowing from the related party. The loan is RMB31,900 with an interest rate of 5.52% per annum. The loan term is 3 months and will be automatically extended by another 3 months if the two parties do not raise any objections on the maturity date. The loan has been settled in 2018.
- (e) The balance due to Tianjin Jinxing as of December 31, 2017 represents US\$409 (equivalent to RMB2,671) that the Company received from Red Better with the understanding that RMB2,500 will be repaid to Tianjin Jinxing in the PRC. The balance was settled to Tianjin Jinxing in 2018.

## 15. COMMITMENTS AND CONTINGENCIES

### (a) Lease commitments

The Group leases its offices under non-cancelable operating lease agreements. The Group recognizes rental expense under such arrangements on a straight-line basis over the lease term.

#### (Amounts in thousands except for number of shares and per share data)

### 15. COMMITMENTS AND CONTINGENCIES (Continued)

As of June 30, 2018, future minimum commitments under non-cancelable agreements were as follows:

rental           RMB           Remainder of 2018           2019           2020		Office
Remainder of 2018         1,294           2019         2,413		rental
2019 2,413		RMB
	Remainder of 2018	1,294
1 001		2,413
2020 1,981	2020	1,981
2021 and after 2,637 8,325	2021 and after	2,637
8,325		8,325

#### (b) Capital and other commitment

The Group entered into an agreement with a third party on May 28, 2018. Pursuant to which the Group and the third party agreed to set up a company primarily engaged in manufacturing of the Group's certain existing products. Under the agreement, the Group's committed investment amount as of June 30, 2018 was RMB6,000.

#### (c) Legal proceedings

From time to time, the Group is involved in claims and legal proceedings that arise in the ordinary course of business. Based on currently available information, management does not believe that the ultimate outcome of these unresolved matters, individually and in the aggregate, is likely to have a material adverse effect on the Group's financial position, results of operations or cash flows.

However, litigation is subject to inherent uncertainties and the Group's view of these matters may change in the future. If an unfavorable outcome were to occur, there exists the possibility of a material adverse impact on the Group's financial position and results of operations for the periods in which the unfavorable outcome occurs.

#### **16. SUBSEQUENT EVENTS**

The Group has evaluated events subsequent to the balance sheet date of June 30, 2018 through August 15, 2018, the date on which the financial statements are available to be issued. No subsequent events that required disclosure are noted.

### 17. UNAUDITED PRO FORMA BALANCE SHEET AND INCOME PER SHARE

Pursuant to the Company's Memorandum and Articles of Association, the Company's Series A Preferred Shares and Class B Ordinary Shares will be automatically converted into Class A ordinary shares upon the closing of a Qualified IPO. In addition, the vesting of Restricted Shares granted to the Founder will accelerate upon the closing of a Qualified IPO.

The unaudited pro forma balance sheet as of June 30, 2018 presents an adjusted financial position as if all Class A and Class B Ordinary Shares granted to the Founders have been vested and all Series A Preferred Shares and Class B Ordinary Shares have been converted into ordinary shares as if the conversion occurred on the balance sheet date. Accordingly, the carrying value of the preferred shares and

### (Amounts in thousands except for number of shares and per share data)

## 17. UNAUDITED PRO FORMA BALANCE SHEET AND INCOME PER SHARE (Continued)

relevant liabilities were reclassified from preferred shares and liabilities to ordinary shares and additional paid in capital for such pro forma presentation.

The following table sets forth the computation of unaudited pro forma basic and diluted net income per share for the six months ended June 30, 2018 after giving effect to the assumption that all Class A and Class B Ordinary Shares granted to the Founders have been vested and all Series A Preferred Shares and Class B Ordinary Shares have been converted into ordinary shares as if the conversion occurred as of the beginning of the period or the original date of issuance, if later:

	For the six months ended June 30, 2018 RMB
Basic net income per share	
Numerator:	
Net income attributable to ordinary shareholders	2,830
Pro forma effect of conversion of unvested shares	3,780
Pro forma effect of conversion of Series A Preferred Shares and Class B Ordinary Shares	64,535
Pro forma net income attributable to ordinary shareholders—basic	71,145
Denominator:	
Denominator for basic calculation—weighted average number of ordinary shares outstanding	24,919,286
Pro forma effect of conversion of unvested shares	19,445,455
Pro forma effect of conversion of Series A Preferred Shares	18,181,818
Pro forma effect of conversion of Class B Ordinary shares	118,363,637
Denominator for pro forma basic net income per share calculation	180,910,196
Pro forma basic net income per share attributable to ordinary shareholders	0.39

## (Amounts in thousands except for number of shares and per share data)

# 17. UNAUDITED PRO FORMA BALANCE SHEET AND INCOME PER SHARE (Continued)

	For the six months ended June 30, 2018 RMB
Diluted net income per share	
Numerator:	
Pro forma net income attributable to ordinary shareholders—basic	71,145
Denominator:	
Denominator for pro forma basic net income per share calculation	180,910,196
Dilutive ordinary share options	6,515,224
Denominator for pro forma diluted net income per share calculation	187,425,420
Pro forma diluted net income per share attributable to ordinary shareholders	0.38

#### PART II

#### INFORMATION NOT REQUIRED IN PROSPECTUS

## ITEM 6. INDEMNIFICATION OF DIRECTORS AND OFFICERS.

Cayman Islands law does not limit the extent to which a company's articles of association may provide for indemnification of officers and directors, except to the extent any such provision may be held by the Cayman Islands courts to be contrary to public policy, such as to provide indemnification against civil fraud or the consequences of committing a crime.

The post-offering memorandum and articles of association that we expect to adopt and to become effective immediately prior to the completion of this offering provide that we shall indemnify our directors and officers (each an indemnified person) against all actions, proceedings, costs, charges, expenses, losses, damages or liabilities incurred or sustained by such indemnified person, other than by reason of such person's own dishonesty, willful default or fraud, in or about the conduct of our company's business or affairs (including as a result of any mistake of judgment) or in the execution or discharge of his duties, powers, authorities or discretions, including without prejudice to the generality of the foregoing, any costs, expenses, losses or liabilities incurred by such indemnified person in defending (whether successfully or otherwise) any civil proceedings concerning our company or its affairs in any court whether in the Cayman Islands or elsewhere.

Pursuant to the indemnification agreements, the form of which is filed as Exhibit 10.3 to this registration statement, we agree to indemnify our directors and executive officers against certain liabilities and expenses incurred by such persons in connection with claims made by reason of their being such a director or officer.

The underwriting agreement, the form of which will be filed as Exhibit 1.1 to this registration statement, will also provide indemnification for us and our officers and directors for certain liabilities.

Insofar as indemnification for liabilities arising under the Securities Act may be permitted to directors, officers or persons controlling us pursuant to the foregoing provisions, we have been informed that in the opinion of the SEC such indemnification is against public policy as expressed in the Securities Act and is therefore unenforceable.

### ITEM 7. RECENT SALES OF UNREGISTERED SECURITIES.

During the past three years, we have issued the following securities. We believe that each of the following issuances was exempt from registration under the Securities Act in reliance on Regulation D under the Securities Act or pursuant to Section 4(a)(2) of the Securities Act regarding transactions not

### Table of Contents

involving a public offering or in reliance on Regulation S under the Securities Act regarding sales by an issuer in offshore transactions. No underwriters were involved in these issuances of securities.

Securities/Purchaser	Date of Issuance	Number of Securities	Consideration	
Ordinary shares				
Viomi Limited		33,818,182 class A ordinary shares and	Contribution of Foshan Viomi	
	July 21, 2015	67,636,364 class B ordinary shares	and Beijing Viomi	
Red Better Limited		33,818,182 class B ordinary shares		
Shunwei Talent Limited		33,818,182 class B ordinary shares		
Series A preferred shares				
SCC Venture V Holdco I, Ltd.	July 21, 2015	10,909,091	US\$12.0 million	
Shunwei Ecosystem Fund, L.P.	July 21, 2015	3,181,818	US\$3.5 million	
Morningside China TMT Special				
Opportunity Fund, L.P.	July 21, 2015	2,070,707	US\$2.3 million	
Morningside China TMT Fund III Co-				
Investment, L.P.	July 21, 2015	202,020	US\$0.2 million	
Shunwei Talent Limited	July 21, 2015	1,818,182	US\$20.0 million	
Options				
Certain directors, officers and employees	from October 10, 2015		Past and future	
	to April 1,2018	Options to purchase 13,280,000 ordinary shares	services to us	

### ITEM 8. EXHIBITS AND FINANCIAL STATEMENT SCHEDULES.

#### (a) Exhibits

See Exhibit Index beginning on page II-4 of this registration statement.

The agreements included as exhibits to this registration statement contain representations and warranties by each of the parties to the applicable agreement. These representations and warranties were made solely for the benefit of the other parties to the applicable agreement and (i) were not intended to be treated as categorical statements of fact, but rather as a way of allocating the risk to one of the parties if those statements prove to be inaccurate; (ii) may have been qualified in such agreement by disclosure that was made to the other party in connection with the negotiation of the applicable agreement; (iii) may apply contract standards of "materiality" that are different from "materiality" under the applicable securities laws; and (iv) were made only as of the date of the applicable agreement or such other date or dates as may be specified in the agreement.

We acknowledge that, notwithstanding the inclusion of the foregoing cautionary statements, we are responsible for considering whether additional specific disclosure of material information regarding material contractual provisions is required to make the statements in this registration statement not misleading.

## (b) Financial Statement Schedules

Schedules have been omitted because the information required to be set forth therein is not applicable or is shown in the Consolidated Financial Statements or the Notes thereto.

## ITEM 9. UNDERTAKINGS.

The undersigned registrant hereby undertakes to provide to the underwriter at the closing specified in the underwriting agreements, certificates in such denominations and registered in such names as required by the underwriter to permit prompt delivery to each purchaser.

Insofar as indemnification for liabilities arising under the Securities Act may be permitted to directors, officers and controlling persons of the registrant pursuant to the provisions described in Item 6, or otherwise, the registrant has been advised that in the opinion of the SEC such indemnification is against public policy as expressed in the Securities Act and is, therefore, unenforceable. In the event that a claim for indemnification against such liabilities (other than the payment by the registrant of expenses incurred or paid by a director, officer or controlling person of the registrant will, unless in the successful defense of any action, suit or proceeding) is asserted by such director, officer or controlling person in connection with the securities being registered, the registrant will, unless in the opinion of its counsel the matter has been settled by controlling precedent, submit to a court of appropriate jurisdiction the question whether such indemnification by it is against public policy as expressed in the Securities Act and will be governed by the final adjudication of such issue.

The undersigned registrant hereby undertakes that:

(1) For purposes of determining any liability under the Securities Act, the information omitted from the form of prospectus filed as part of this registration statement in reliance upon Rule 430A and contained in a form of prospectus filed by the registrant pursuant to Rule 424(b)(1) or (4) or 497(h) under the Securities Act shall be deemed to be part of this registration statement as of the time it was declared effective.

(2) For the purpose of determining any liability under the Securities Act, each post-effective amendment that contains a form of prospectus shall be deemed to be a new registration statement relating to the securities offered therein, and the offering of such securities at that time shall be deemed to be the initial bona fide offering thereof.

(3) For the purpose of determining liability under the Securities Act to any purchaser, each prospectus filed pursuant to Rule 424(b) as part of a registration statement relating to an offering, other than registration statements relying on Rule 430B or other than prospectuses filed in reliance on Rule 430A, shall be deemed to be part of and included in the registration statement as of the date it is first used after effectiveness. Provided, however, that no statement made in a registration statement or prospectus that is part of the registration statement or made in a document incorporated or deemed incorporated by reference into the registration statement or prospectus that is part of the registration statement will, as to a purchaser with a time of contract of sale prior to such first use, supersede or modify any statement that was made in the registration statement or prospectus that was part of the registration statement or made in any such document immediately prior to such date of first use.

(4) For the purpose of determining any liability of the registrant under the Securities Act to any purchaser in the initial distribution of the securities, the undersigned registrant undertakes that in a primary offering of securities of the undersigned registrant pursuant to this registration statement, regardless of the underwriting method used to sell the securities to the purchaser, if the securities are offered or sold to such purchaser by means of any of the following communications, the undersigned registrant will be a seller to the purchaser and will be considered to offer or sell such securities to such purchaser:

(i) Any preliminary prospectus or prospectus of the undersigned registrant relating to the offering required to be filed pursuant to Rule 424;

(ii) Any free writing prospectus relating to the offering prepared by or on behalf of the undersigned registrant or used or referred to by the undersigned registrant;

(iii) The portion of any other free writing prospectus relating to the offering containing material information about the undersigned registrant or its securities provided by or on behalf of the undersigned registrant; and

(iv) Any other communication that is an offer in the offering made by the undersigned registrant to the purchaser.

## Viomi Technology Co., Ltd

Exhibit Index				
Exhibit Number	Description of Document			
1.1*	Form of Underwriting Agreement			
3.1†	Amended and Restated Memorandum and Articles of Association of the Registrant, as currently in effect			
3.2*	Form of Third Amended and Restated Memorandum and Articles of Association of the Registrant, effective immediately upon the completion of this offering			
4.1*	Registrant's Specimen American Depositary Receipt (included in Exhibit 4.3)			
4.2*	Registrant's Specimen Certificate for Ordinary shares			
4.3*	Form of Deposit Agreement, among the Registrant, the depositary and the holders and beneficial owners of American Depositary Shares issued thereunder			
4.4†	Shareholders Agreement between the Registrant and other parties thereto dated July 21, 2015			
5.1*	Opinion of Maples and Calder (Hong Kong) LLP regarding the validity of the ordinary shares being registered and certain Cayman Islands tax matters			
8.1*	Opinion of Maples and Calder (Hong Kong) LLP regarding certain Cayman Islands tax matters (included in Exhibit 5.1)			
8.2†	Opinion of Han Kun Law Offices regarding certain PRC tax matters (included in Exhibit 99.2)			
10.1†	2015 Share Incentive Plan			

- 10.2† 2018 Share Incentive Plan
- 10.3\* Form of Indemnification Agreement between the Registrant and its directors and executive officers
- 10.4\* Form of Employment Agreement between the Registrant and its executive officers
- 10.5<sup>†</sup> English translation of executed form of shareholder voting proxy agreement among a VIE of the Registrant, its shareholders and the WFOE of the Registrant as currently in effect, and a schedule of all executed shareholder voting proxy agreements adopting the same form in respect of each of the VIEs of the Registrant
- 10.6† English translation of executed form of equity pledge agreement among a VIE of the Registrant, its shareholders, and the WFOE of the Registrant, as currently in effect, and a schedule of all executed equity pledge agreements adopting the same form in respect of each of the VIEs of the Registrant
- 10.7† English translation of executed form of exclusive consultation and service agreement between a VIE and the WFOE of the Registrant, as currently in effect, and a schedule of all executed exclusive consultation and service agreements adopting the same form in respect of each of the VIEs of the Registrant
- 10.8† English translation of executed form of exclusive option agreement among a VIE of the Registrant, its shareholders, and the WFOE of the Registrant, as currently in effect, and a schedule of all executed exclusive option agreements adopting the same form in respect of each of the VIEs of the Registrant

Exhibit Number	Description of Document
10.9†	English translation of executed form of spousal consent letter of the spouse of Mr. Xiaoping Chen as an individual shareholder of a VIE of the Registrant, as currently in effect, and a schedule of all executed spousal consent letters adopting the same form in respect of each of the VIEs of the Registrant
10.10†	English Translation of Business Cooperation Agreement between Foshan Viomi and Xiaomi dated September 6, 2017
21.1†	Principal subsidiaries and variable interest entities of the Registrant
23.1*	Consent of PricewaterhouseCoopers Zhong Tian LLP, an independent registered public accounting firm
23.2*	Consent of Maples and Calder (Hong Kong) LLP (included in Exhibit 5.1)
23.3†	Consent of Han Kun Law Offices (included in Exhibit 99.2)
24.1*	Powers of Attorney (included on signature page)
99.1*	Code of Business Conduct and Ethics of the Registrant
99.2†	Opinion of Han Kun Law Offices regarding certain PRC law matters
99.3†	Consent of iResearch
99.4†	Consent of AVISTA Valuation Advisory Limited

<sup>\*</sup> To be filed by amendment.

† Previously filed.

# SIGNATURES

Pursuant to the requirements of the Securities Act of 1933, as amended, the registrant certifies that it has reasonable grounds to believe that it meets all of the requirements for filing on Form F-1 and has duly caused this registration statement to be signed on its behalf by the undersigned, thereunto duly authorized, in Guangzhou, China, on , 2018.

By:

# Viomi Technology Co., Ltd

 
 Name:
 Xiaoping Chen

 Title:
 Chairman of the Board of Directors and Chief Executive Officer

## POWER OF ATTORNEY

Each person whose signature appears below constitutes and appoints each of Xiaoping Chen and Shun Jiang as attorneys-in-fact with full power of substitution for him in any and all capacities to do any and all acts and all things and to execute any and all instruments which said attorney and agent may deem necessary or desirable to enable the registrant to comply with the Securities Act of 1933, as amended (the "Securities Act"), and any rules, regulations and requirements of the Securities and Exchange Commission thereunder, in connection with the registration under the Securities Act of ordinary shares of the registrant (the "Shares"), including, without limitation, the power and authority to sign the name of each of the undersigned in the capacities indicated below to the Registration Statement on Form F-1 (the "Registration Statement") to be filed with the Securities and Exchange Commission with respect to such Shares, to any and all amendments or supplements to such Registration Statement, whether such amendments or supplements are filed before or after the effective date of such Registration Statement, on any and all amendments or documents filed as part of or in connection with such Registration Statement or any and all amendments thereto, whether such amendments are filed before or after the effective date of the undersigned hereby ratifies and confirms all that such attorney and agent shall do or cause to be done by virtue hereof.

Pursuant to the requirements of the Securities Act of 1933, as amended, this Registration Statement has been signed by the following persons in the capacities and on the dates indicated.

Signature	Title	Date	
Xiaoping Chen	Chairman of the Board of Directors and Chief Executive Officer (Principal Executive Officer)	, 2018	
Luo Zou	Director	, 2018	
De Liu	Director	, 2018	
Shun Jiang	Chief Financial Officer (Principal Financial and Accounting Officer)	, 2018	
	II-7		

# SIGNATURE OF AUTHORIZED REPRESENTATIVE IN THE UNITED STATES

Pursuant to the Securities Act of 1933, the undersigned, the duly authorized representative in the United States of Viomi Technology Co., Ltd has signed this registration statement or amendment thereto in New York on , 2018.

# Authorized U.S. Representative

Bw.

Name: Title:				
	II-8			